# Ishida Uni-9 Series PC Scale

# Cleaning, Sanitizing and Inspecting Procedure

Use the following procedure to clean, sanitize and inspect the Ishida Uni-9 daily:

### **Supplies**

- · Clean warm water
- Isopropyl/rubbing alcohol or alcohol swabs/wipes
- · Clean cotton towels



NOTE: A blue towel indicates the use of water or water-based cleaners. Towel should be wrung out and without drips.

A red towel indicates the use of Isopropyl/rubbing alcohol or alcohol swabs/wipes.

· Optional: Mild degreaser or a non-chloride-based sanitizer



IMPORTANT: Do not use chloride-based cleaners. Do not use water-based cleaners on print head or platen rollers.

#### **Procedure**

- 1. Hold the power button located underneath the screen/keypad for one second to trigger the POWER OFF screen.
- 2. Press EXEC.

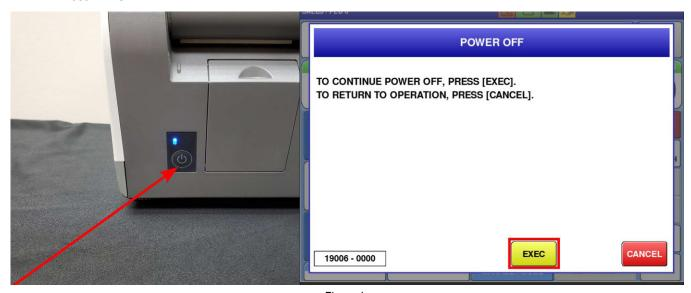


Figure 1.





3. Remove the weigh platter and clean.




Figure 2.

4. Clean the scale exterior, beneath the weigh platter and the scale.



Figure 3.

- 5. Open the printer.
- 6. Remove the cassette and label roll.
- 7. Clean any dust from the cassette.




Figure 4.

- 8. Clean the black platen roller with alcohol.
- 9. Clean the gap prism with alcohol.




Figure 5.

- 10. Load labels.
- 11. Clean any dust from the cassette compartment.
- 12. Wipe the peel sensors.



Figure 6.

# 13. Clean the print head with alcohol.



Figure 7.

- 14. Return the cassette to the printer.
- 15. Reinstall the weight platter.
- 16. Power on the scale using the physical key located underneath the screen/keypad (see Figure 1 on page 1).
- 17. Print and remove two labels. This aligns the labels with the print head.
- IMPORTANT: Never leave powered off overnight.

  Call for service if print quality appears degraded despite proper cleaning of the print head.



Figure 8.

- 18. If a remote scale base is included, remove the scale platter and wipe clean.
- 19. Wipe the exterior and underside of the scale clean.



Figure 9.



© Rice Lake Weighing Systems Content subject to change without notice.

230 W. Coleman St. • Rice Lake, WI 54868 • USA U.S. 800-472-6703 • Canada/Mexico 800-321-6703 • International 715-234-9171 • Europe +31 (0)26 472 1319