# Software Systems

#### Table of Contents

Interchange	38
Myrias <sup>™</sup>	39
OnTrak® Enterprise	41
OnTrak <sup>®</sup>	42
RL Web Display	43
VIRTUi2 <sup>®</sup>	44
VIRTUlink	45
WeighVault <sup>®</sup>	47
WinWedge® TAL Software	48

Product names, logos, brands and other trademarks featured or referred to within this publication are the property of their respective trademark holders.

# Interchange 920i®/1280 Database Management Software

e Edit Communici B 🗟 🗠 X 🗈				wnload 📝 Export 🔳 I	import		ications Database Iools View   📾 🗡 Clear All 🛍 Upload		Import	Elle Edit Communia		stabase Iools View		ad 🗷 Export	. Import	
ata Editor						Data Editor				Data Editor						
Onboard Memory Truck		1D (	ide N	ne Preact Mode	IAnaly Accum	Orboard Memory     Truck     Ingred	Batch Employee	Name Recipe Rhame	e RAnaly Ingred A	Orboard Memory     Truck	1	ID Code	Name 111	Preact 0.000000 /	Mode L	naly Accu 3500.00
Employee Recipe	2	2 2286	222	0.000000 A	3000.000000	Employee	Communications	Download Settings		Employee Recipe	2	Export Datab	ase Table	A 000000	12	3000.00
Memory Card #2 Trans	4	4 4400		0.000000 A	3000.000000	Memory Card #2	- Download Settings - Settings	Database Download Hode:		Memory Card #2	4	Select the d	esired export	t method.		3000.00
	6	6 6677	666	0.000000 A	1500.000000		- Monitor Mode Colors	Select this option to dear a d downloading new data.	database before		6	@ Delmite				1500.00
	7 8	7 770	777	A 000000.0	1500.000000		E-Mail Configuration	Clear Database Before Do	beoinvio		7 8	01	fab Jemi-Colon	Other:		1500.00
	9	9 990	999	0.000000 A	1510.000000			Time Sync: Select this option to automat	Icaly surc the time		9	0.XHL				1510.00
	11	11 1011	OK 1011	0.000000 H	3000.000000			and date in the indicator on o			11		7/2000 File			3000.00
	12	12 1013 13 1013		0.000000 H 0.000000 H	1500.000000						12	O HTML	_			1500.00
	14	14 3014	IN 1014	0.000000 H	1500.000000	-		OK Cla	se Heb		14			Segin	Cancel	1500.00

Database Editor

Communication Settings for Download

Interchange database management software is used to set up a custom job file for each database you need to export. Manually or automatically run the job file by setting a predetermined time using Windows® Task Scheduler.

# Part Number/Price

Part #	Description	Price
72809	Interchange database software	\$295.00

Export or Import Data

# **Standard Features**

- Edit and manage databases
- · Set up using an export job wizard
- Connect using RS-232, RS-485 or Ethernet TCP/IP · Program will connect to the indicator and upload
- current database structure
- Select the desired database
- Export database table file types: delimited text, XML, XLS, HTML
- Compatible with 920i and 1280 indicators

# **Specifications**

Minimum System Requirements: Windows® 7 or newer



# **Standard Features**

- Modular process management creates the best system for each facility
- Full material traceability
- Extensive real-time reports
- Monitor cost, product quality and
- regulatory compliance
- · Works with many types of hardware and
- peripheral equipment including legacy hardware Integrate with third-partu sustems
- SQL database or proprietary file-based database



# Standard modules listed below many additional modules are available

# **BATCH RECIPE FORMULATION**

Accurate ingredient weighing in batches, blends and mixes. Offers benefits of consistent quality, reduced waste, better cost control and full traceability of weighing and measuring ingredients for set recipes.

- · Displays recipe method, HACCP messages and manufacturing information
- Automatic calculation of ingredient weights for non-standard batch sizes

# Part Number/Price

Part #	Description	Starting Package Price
Consult	Batch Recipe Formulation	\$8,975.00

# **CHECKWEIGHING - DYNAMIC**

Records all packs from checkweigher and offers real-time charting. Immediate warning of low weights and expensive giveaway. Comprehensive records help analyze pack weights and diagnose filling faults.

- · Allows product database to be centrally managed at one PC and send settings to each checkweigher
- Automatically changes products on checkweigher from central job control
- Calculates fill adjustments to maintain control target (can be displayed to
- operator or connected to suitable equipment for automatic feedback control) • Advanced statistical and AI control options available for complex products
- Option to record integrated metal detector actions

# Part Number/Price

Part #	Description	Starting Package Price
Consult	Dynamic Checkweighing	\$7,575.00



# **CHECKWEIGHING - STATIC**

Adds efficiency to manufacturing, sorting and foodprocessing applications. Each pack is continuously monitored and checked to be within a preset range or target.

- · Control filling with checkweighing lights to notify operators of weight status
- Optimize limits to control weight and operator speed
- Control multiple scales from central database
- Support normal and takeaway fill control
- Automatically record each weight by operator, product and other key data
- Works with Ethernet, Wi-Fi and serial interfaces

# Part Number/Price

Part #	Description	Starting Package Price
Consult	Static Checkweighing	\$5,605.00

# FORKLIFT

Streamline material handling operations by integrating forklift scales to move and weigh pallets in one step. Straightforward prompts guide operators through each pallet transaction.

- Operator and product traceability
- Forklift performance statistics
- Real-time data sent to FTP
- Reports available in CSV or TXT files for data transfer

#### Part Number/Price

Part #	Description	Starting Package Price
Consult	Forklift	\$6,975.00

# **OFFLINE SAMPLING**

Offers close control of pack fills to meet legal requirements and limit profit loss. Powerful diagnostics help characterize filling performance and minimize fill variability issues. Provides legally accepted records as proof of due diligence.

- Operator warning displayed for individual and collective pack fill
   infringements, with calculated fill adjustments to maintain control target
- Includes library of statistical control strategies
- Records secure records for average weight, minimum weight and other legislations, as well as for SPC and quality control
- Density conversion for liquid fills
- Quarantine module available to record handling of defects

# Part Number/Price

Part #	Description	Starting Package Price
Consult	Offline Sampling	\$8,575.00

# PALLET WEIGHING

Shipping and warehouse inventory systems greatly benefit from pallet weighing. Integrate data in real-time for live views of product quantities and shipping status.

- Accurate weighing and recording of pallets
- Integrates floor and fork scales into a single database
- Data analysis identifies shortages, overfills and process yields
- Labels pallets by makeup, customer, storage and other customer criteria.

# Part Number/Price

Part #	Description	Starting Package Price
Consult	Pallet Weighing	\$6,975.00

# WASTE

Optimize profits by identifying, measuring and reducing waste throughout your operation. Reductions in waste go straight to bottom-line profits.

- · Monitors waste by type, product and department
- Records waste transactions for regulations
- Full traceability of all transactions
- Multiple sites can be networked back to regional and head offices for orders, accounts and reporting.
- Operator prompts guide the user quickly and smoothly though each transaction

# Part Number/Price

Part #	Description	Starting Package Price
Consult	Waste	\$6,975.00

# **TRACEABILITY (ADD-ON MODULE)**

Minimizes business risk in the event of a quality failure by allowing quick response to identify affected items. Helps locate process issues related to customer complaints.

- Provides full traceability from intake to dispatch through all stages of production, supply and distribution
- Links traceability data through comprehensive, easy-to-use reports
- Every transaction includes time, date, lot numbers and operator identity
   for full accountability
- Instant forward and backward traceability of all materials and batches

# Part Number/Price

Part #	Description	Starting Package Price
Consult	Traceability	\$1,995.00



nīrak	u Evample		Were Introduct Trucks
Scale Scale	: Example		a vie process roots
ome dmanadhallion	9968 <sup>16</sup>	Weighment Data Weighment Type: # Shipping - Rooking	A Weigh
ntquestas 🛛 🕬		Budi - H & L Tuck Ore	· Q.Seath Killer
ports print		Joh 10501 - 1000 Con Ayre Oak - Wheel	v Q.Seath Atleas
bout		Conterner CONB - Con Ages Det Processing	· Q South # Dasi
0000-0000 Kine Lake Weighting Systems		Product WHOLE - Dearbod Docume Which	· Q.Seath #Cher
		Additional Data Prone	
		Eval	
		het	

Weigh Screen

InTrak				Tala atomphication? Logist
	G Customers			
	# Crost			
-	Serie field			Q Depth A Dept
		Customer Ini		
#1	Approximate Preset Generic	window 6	Circuit Mitter Bibliet Ditteren Circuite Hannelle	
urante estant	· Carter Hants Hants	18747	Constant and a constant and the constant of th	
	• Lots für Johanna	utite	Contract States Street	
a bill be us mying	· Ceder Lafe Servit & Decer 13: 510.	12,000	Check Carles Check	
	· for Aparthe Promising	10mm	Contact Interest      Contact Interests	
	· Marie Courts Halves Department	14100	Constant Bland Bland Bland	
	· mer better ten try	1000	Contract In Contract In Contract Texamount	
	· Bat Aler lines	and a	. inter an a line and a linear	
	· Ante for Landsoning	1000	· brate die Bieten Bitteren	
	+ face free til	4000	Orlan	
	· Petr Terring	3478	Charles Marter Charles Charles Income	
	to be the			

Customer Screen Main





#### Part Numbers/Price

Part #	Description	Price
218502	OnTrak Enterprise base software	\$3,495.00
Modules		
218503	License, Kiosk Module OnTrak Enterprise	\$795.00
218504	License, API Module OnTrak Enterprise	\$695.00
218505	License, Image Capture Module OnTrak Enterprise	\$695.00
218506	License, LPR Module OnTrak Enterprise, License Plate Recognition	\$595.00
Annual Mai	ntenance Agreements (AMA)	
218507	OnTrak Enterprise AMA for Base Software	\$699.00
218508	OnTrak Enterprise AMA for Kiosk Module	\$159.00
218509	OnTrak Enterprise AMA for API Module	\$139.00
218510	OnTrak Enterprise AMA for Image Capture Module	\$119.00
218511	OnTrak Enterprise AMA for LPR Module	\$119.00
Note: Annual I	Naintenance Agreements (AMA) are required. Billable after year two.	

#### **Options/Accessories**

· ·		
Part #	Description	Price
Consult	Non-Rice Lake indicator interface	\$295.00
Consult	Custom reports	\$245.00/hour
104789	Phone support, one hour	\$145.00

#### **Standard Features**

- Comprehensive transaction management
- Unlimited charge and discount amounts per product
- · Calculates tax
- Ship or Receive mode for each transaction
- Assign one of four security levels to each user
- Exclusive databases for customer, hauler, truck, product, job, price/discount, tax and transaction
- Filter reports to view relevant information
- Customize printed tickets
- Back up and restore via SQL Server Management Studio available through Microsoft
- Software supports unlimited number of scales, number of scales supported is dependent on user's hardware
- Website for remote access, systems integration and data monitoring (SSL certificate required for publishing website to internet)
- A supported web browser (Google<sup>®</sup> Chrome<sup>®</sup>, Microsoft<sup>®</sup> Edge<sup>®</sup>, Mozilla<sup>®</sup> Firefox<sup>®</sup> or Apple<sup>®</sup> Safari<sup>®</sup>)

#### **Optional Features**

- 1280 kiosk interface
- REST API
- Image capturing\*
- License plate recognition\*

#### **Specifications**

Systems Requirements:

Windows<sup>®</sup> 10 or newer (x64 systems)

#### Databases:

10 GB max database size when using included Micosoft SQL Server Express

- \*Unlimited database size when using a
- purchased edition of Microsoft SQL Server

(required when using image capturing or license plate recognition)

#### **Communications:**

Supports all Rice Lake indicator interfaces and 1280 based Automated Ticketing Kiosks Optional drivers available for non-Rice Lake weight indicators (Ethernet TCP/IP required)

#### **Transaction Ticket:**

User defined ticket formatting

#### Export Data:

File export of completed transactions via: XML, JSON, CSV or TXT

#### Software Support:

Database configuration, field installation and training available

Phone support packages available

Contact Rice Lake for further options

#### Approvals:

NTEP 05-107 (pending)

www.ricelake.com | Phone: 800-472-6703 An ISO 9001:2015 Accredited Company ©2024 Rice Lake Weighing Systems 1/24 Prices and specifications subject to change without notice. Visit ricelake.com for current prices.

rent prices.

941

889	8 🖗 🕸 🖧				
<ul> <li>Shipping</li> </ul>	O Receiving	Weigh (P8)			9673
huck					
002 - Acme Tru	ó.#2 🛩				
kb			RLWS 520		The Property of the Party of th
(None>	*		1 MLWO DEU	and the second se	and the second
Sustomer					
Acme Company	~				
roduct					
logregiste					
Notes					
ed Stack (In-P	hocess Trucks)				
Truck 1D	Weigh-In Time	Weigh-In Weight	Product	Customer	dot
	2/5/2008 10:01 AM	0030		Acree Company	Highway 8 Constru
001		9511	Gravel	Acme Company	

Weigh Scale

		100	Broken Rules	
Customer ID:	001	Inactive:		
Name:	Acme Company			
Bill To Address:	PO Box 1234 Rice Lake, WI 54868 USA			
Ship To Address:	1234 Main St. Rice Lake, WI 54868 USA			
ontact Name:	John Doe			
Phone:	715-555-1234	Notes		
Fact	715-555-5670	Inbound Ticket		
Discount:	~	Cutbound Ticket		
harges				
Name	Type Rab	Add		
State Tax	Tax 0.05	00 Edt		

Customer Account Information





#### **Part Numbers/Price**

Part #	Description	Price
104787	OnTrak activation code	\$1,495.00
101062	OnTrak CD-ROM	\$84.00

OnTrak trial at www.ricelake.com/ontrak

#### **Options/Accessories**

Part #	Description	Price
Consult	Non-Rice Lake indicator interface	\$245.00
Consult	Custom reports	\$243.00/hour
Consult	Database configuration	\$243.00/hour
FLD-INSTALL	Field installation	\$1,395.00/ weekday plus expenses
104789	Phone support, one hour	\$145.00
101003	Additional OnTrak manual	\$65.00

#### **Standard Features**

- Supports systems using Windows® 10 and newer
- Microsoft SQL Server Express client/server database (free edition)
- Comprehensive report filters
- User and administrator roles
- Back up and restore via SQL Server Management Studio freely available through Microsoft
- Unlimited charge/discount per product
- Ship or Receive mode for each transaction
- Exclusive database for: customer, hauler, truck, product, job, price/discount, tax, transaction
- Ethernet TCP/IP or RS-232 connectivity
- Supports VIRTUi/VIRTUi2<sup>®</sup> or Rice Lake weight indicators
- CSV transaction file export
- Supports one or two scales

#### **Optional Features**

- Image capture with Ethernet camera TCP/IP (requires SQL Server Standard or better through Microsoft)
- Interface to non-Rice Lake weight indicators
- Custom reports
- Database configuration
- · Field installation and training
- Factory phone support

#### **Specifications**

#### System Requirements:

Windows® 10 and newer (x64 systems)

#### Databases:

10 GB max database size when using included Micosoft SQL Server Express Unlimited database size when using a purchased edition (contact Microsoft for details on purchasing a licensed edition of SQL Server)

#### **Communications:**

Support for multiple printers

Supports all Rice Lake indicator interfaces

Supports VIRTUi/VIRTUi2 interface

- 920i based Automated Ticketing Kiosks
- Optional drivers available for non-Rice Lake weight indicators

#### Transaction Ticket:

User defined ticket formatting

Reports:

Comprehensive report filters Optional custom reports

# Export Data:

File transfer via XML transaction; exported reports can be saved as PDF/XLS; configurable transaction data export in CSV file format

#### Transaction Calculations:

Unlimited product prices and discounts Tax calculations (does not integrate directly to

# financial software) Software Support:

Database configuration, field installation and training available

Phone support packages available

Contact Rice Lake for further options

#### Approvals:

NTEP 05-107



Similar to viewing a scale on a remote display, RL Web Display is a software application that replicates the weight display for one or more indicators.

Using a web browser, RL Web Display allows basic access to the scale including ZERO key and Stop/Go commands when connected to a remote display.

Multiple users can remotely view configured scales with a licensed installation of RL Web Display software.

Download runs in demo mode until a license is applied.

#### Part Number/Price

Part #	Description	Price
219392	Software, RL Web Display remote display software	\$695.00

# System Requirements

- Windows 10<sup>®</sup> build 1607 or newer (64 bit only) or equivalent Windows<sup>®</sup> Server OS
- 2.0 GHz processor or faster
- 250 MB drive space needed for install
- 8 GB ram or greater
- Ethernet TCP/IP connection
- A supported web browser (Google<sup>®</sup> Chrome<sup>®</sup>, Microsoft<sup>®</sup> Edge<sup>®</sup>, Mozilla<sup>®</sup> Firefox<sup>®</sup> or Apple<sup>®</sup> Safari<sup>®</sup>)

NOTE: Indicators must be connected via Ethernet TCP/IP.

#### Compatible Instrumentation

- RL Web Display is compatible with multiple manufacturer's digital-weight displays that use a stream command format:
- 1280 Enterprise Series
- 920i<sup>®</sup> Series
- 880/880 Plus Performance<sup>™</sup> Series
- 820i<sup>™</sup> Series
- 720i<sup>™</sup> Series
- VIRTUi<sup>2®</sup> PC-based HMI for iQUBE<sup>2</sup>
- 682 Synergy Series
- 680 Synergy Series
- 480 Legend<sup>™</sup> Series
- 420 Plus
- IQ Plus<sup>®</sup> 355
- IQ Plus® 710
- Avery Weigh-Tronix® E1105
- Avery Weigh-Tronix® WI127
- Mettler Toledo® 8530
- Cardinal® 738

www.ricelake.com | Phone: 800-472-6703 An ISO 9001:2015 Accredited Company ©2024 Rice Lake Welghing Systems 1/24 Prices and specifications subject to change without notice. Visit ricelake.com for current prices.





VIRTUi<sup>2</sup> is a Windows®-based desktop application that works with iQUBE<sup>2®</sup> to replicate simple indicator functionality ideal for system integrators and OEMs wanting to provide a PC-based solution. Load cells are individually monitored and calibrated, making setup easy.

# Approvals



# Part Number/Price

Part #	Description	Price
108436	Activation part number - requires machine ID and customer's email address	\$550.00

# **Standard Features**

- · Virtual front panel consists of display and fivebutton keypad
- Web browser-based iQUBE<sup>2</sup> cell status
- · Provides local and remote reporting of diagnostics and error conditions
- Up to four scales and one total scale
- Primary/secondary units configuration (lb, kg, short tons, metric tons, none)
- RS-232 communications at up to 460 kbps Electronic Data Processing (EDP) port over RS-232 and TCP/IP
- · Printer port for output-only, simplex communications
- Two print formats
- Provides iQUBE<sup>2</sup> configuration screen and iQUBE<sup>2</sup> digital I/O configuration
- Supports iQUBE<sup>2</sup> diagnostics with configurable error viewing
- Peak weight history
- Recalibration notification
- · Concentrated load capacity (CLC)
- Section capacity

# **Specifications**

#### Minimum System Requirements: Windows® 8.1 or newer

Serial Port:

- USB to serial converter, or Ethernet TCP/IP for connection to iQUBE<sup>2</sup> Additional serial ports are required for connections
- to printers/remote displays
- Annunciators: Units (lb, kg, short tons (tn), metric tons (t), NONE)
- gross/net, motion, center of zero

#### Approvals:

NTEP CC 04-058 Class III/IIIL, 10,000d



# 



VIRTUlink<sup>™</sup> connects weighing equipment to the cloud, enabling data from networked devices to be utilized for a wide variety of business and operational decisions.

#### **Standard Features**

#### Data

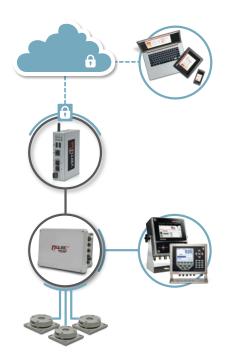
- Sends raw and analyzed values from the scale to the cloud
- Supports long-term efficiency by providing scale and throughput records
- Expandable with support for multiple data points from junction boxes, auxiliary equipment, sensors and IP cameras

#### Diagnostics

- Enhanced onboard diagnostics identify cell noise, tests for linearity and zero-reference, and monitors drift
- Diagnostics are complemented by a unique load cell emulation feature which compensates for a failing
   load cell until a repair can be made
- Unmatched reaction time (500 cycles per second) brings accuracy to new levels

#### Dashboard

- Online portal to monitor scale status in real-time
- · Receive alert text and/or emails when scale is outside of programmable tolerances
- Remotely identify service needs and review technician notes
- Hosted on a cloud platform



# **Specifications**

# Communication:

Ethernet TCP/IP

Power Connector: 3-pin terminal block (3.5 mm)

Power Supply:

24 VDC ± 6 VDC

Conformity with UL: Use Class 2 power source, Over-voltage Category II

Current (at 24 VDC): 170 mA (typical) Operating System:

Security-hardened Linux Display:

8 LEDs (2 programmable)

Real-time Clock: Capacitor buffered, maximum 7 days backup, maintenance free

# Gateway Hardware/ Communication

#### Memory:

Integrated memory 1 GB DDR3 RAM, SD card 32 GB MLC NAND, Micro SD card

IT Interface: 1 x 10/100 Mbit, Microchip LAN9514 1 x RJ45 socket LAN connector

#### **Required Accessible Ports:**

Mtp (80) https (443) MQTT (1883) MQTT over SSL (8883) AMQP (5672) AMQPS (5671)

#### Environment Protection: IP20

1F20

Ambient Temperature: Operation: -20 °C to 60 °C Storage: -40 °C to 85 °C

Humidity Range: 10% to 95% (95% at 40 °C) relative humidity (non-condensing)

Use:

#### Indoor Dimensions:

5.5 × 1.38 × 1.13 in (140 mm x 35 mm x 105 mm)

#### Weight: 0.89 lb (400 q)

Metal Housing:

# DIN top hat rail mount

Approvals: UL – Nr. E221530 Vol D1 FCC – ID 2ANEG0001 IC – 24152-0001 KCC – No. R-C-HKR-ETP51EN-RE UL Japan – No. 007-AH0211 RoHS Conformance with EMC Directives: CE Emission EN 55011:2009 Immunity IEC 61000-6-2/3, EN 61131-2 Electrostatic discharge (ESD) (air and contact discharge method) EN 61000-4-2 Fast transient interferences (Burst) EN 61000-4-4 Surge voltage EN 61000-4-5

# SOFTWARE SYSTEMS



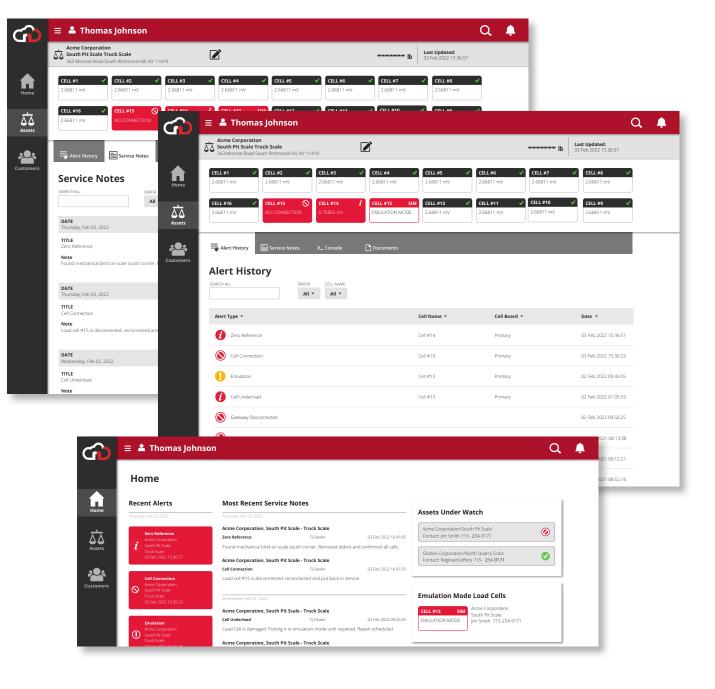


# Part Numbers/Price

Part #	Description	Price
209604	VIRTULink secure gateway	\$1,795.00
215212	Power supply for VIRTUlink secure gateway, 3 wire AC power and DC hookup 24 VDC cord (12 inches)	\$260.00
215213	24 VDC output wall adapter, 100 to 240 VAC input, 12W	\$45.50
211283	VIRTUlink cloud service contract, annual agreement	\$1,200.00
Specifications	s subject to change without notice.	

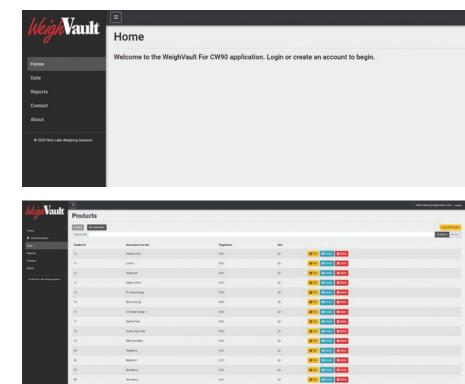
SOFTWARE SYSTEMS

946



# **WeighVault**®

Web Application with Middleware Services



# **Standard Features**

- Specialized PC software makes data entry easy
- Boost product ID storage to nearly limitless potential, and manage as many scales as necessary
- Eliminates front-panel entry of ID parameters
- Quickly program, edit and manage scales and each unique product ID right from your PC
- Stores the details of each transaction for either a single scale or multiple scales
- · Collects data as transactions occur and provides detailed transaction and productivity reports
- Allows users to add, edit and access IDs over a network connection
- A supported web browser (Google® Chrome®, Microsoft® Edge®, Mozilla® Firefox® or Apple® Safari®)

#### **REST API designed to:**

- Extend reach of WeighVault application
- · Gain efficiencies for programmers integrating application specific content
- Enterprise dashboard view points
- Useful weight data related to IDs
- Boost system usage

#### Part Number/Price

Part #	Description	Price
117358	Software package, WeighVault for CW-90/90X	\$265.00
125546	Software package, WeighVault for Counterpart	\$265.00

#### **Specifications**

#### **Minimum System Specifications:**

CW-90X or Counterpart® 800+ MHz Intel® compatible processor 1 GB of RAM 750 MB hard drive space TCP/IP connections to a CW-90, CW-90X or Counterpart

# **Recommended System Specifications:**

- 1.0 GHz Intel compatible processor 2 GB of RAM
- 4 GB hard drive space
- Windows 10 or newer (x64 systems) TCP/IP connections to a CW-90, CW-90X
- or Counterpart

# **Network Requirements:**

The PC running the WeighVault service must have a static IP address

Known IP address and subnet of the host PC; if connecting via WLAN, known network SSID and security settings (pass keys and phrases) Network policy must allow passwords of six characters

# Counterpart Functions Only

#### Data Registers:

- ID code [32 characters
- Unit weight [6 places
- Tare weight [6 places
- Units field
- Parts name [32 characters
- Part description [32 characters
- Lot number [32 characters
- Location [12 characters
- Inventory quantity [7 characters

# Reports:

- Part
- InventoryActivity
- Activity
- Location

# CW-90/90X Functions Only

#### **Part Fields:**

- Product ID [4 characters
- Two descriptions fields
- [32 characters each
- Target
- Tare

#### • Over

- Under
- Units
- Reports:
- Transaction



Productivity



Wedge Software



# **Standard Features**

- Input scale or instrument data directly into Excel®, . Access®, statistical software, LIMS, MMIs, or any Windows® application
- Transfers RS-232 data quickly, accurately and formatted to your exact specifications
- Powerful DDE options for collecting data from multiple devices simultaneously
- Extremely easy to set up and use

# Part Number/Price

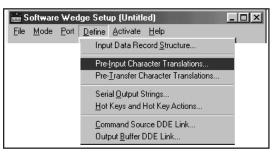
Part #	Description	Price
75351	WinWedge® TAL software, 32 Std	\$345.00
72304	WinWedge® TAL software, 32 Pro, TCP/Wedge	\$575.00

1. Select how you want the data collected:

SOFTWARE SYSTEMS

	oftware Wedge Setup (Untitled)
<u>F</u> ile	Mode Port Define Activate Help
	✓ Send Keystrokes To
	DDE Server
	Log To Disk

2. Choose the communication parameters for your serial device:

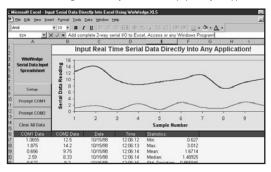


3. Define how you want the serial data to be parsed, filtered, and translated.

#### .....

WinWedge Seria	I Port Settings		
Connector	Baud Rate	C 0000	<u>o</u> k
COM2 COM3	C 110 C 300	<ul> <li>         9600         ○ 14400     </li> </ul>	<u>C</u> ancel
COM4 COM5	C 600	C 19200	
COM6 COM7	C 1200	C 38400	
COM8 COM9	C 2400	C 57600	
COM10 Y	○ 4800	C 115200	
Parity	Data Bits	Stop Bits	Elow Control
C None	C 5	@ 1	None
⊂ Odd ⊙ Even	C 6	C 1.5	C Xon/Xoff C Hardware
	0.7	0.0	C Opto-BS

4. Activate WinWedge and watch your serial data "pop" into your application:



# WinWedge Pro Additional Features:

- Support for even the most complex devices and serial I/O with advanced data parsing, filtering, formatting and translation
- RS-232 data collection and I/O support, TCP/IP included with Pro version
- More advanced device control options
- · Additional features such as math functions and virtual instrument mode

#### **Specifications**

#### System Requirements:

- Any Windows PC 4MB of RAM
- 2MB of hard disk space

#### **Communications:**

WinWedge can collect data on any serial port (RS-232 or RS-485) and even on multiple ports simultaneously. Also supports full device control.

#### Software Support:

Rice Lake Weighing Systems offers field software support for our software packages. Contact our Service Department for software support. Software support is a chargeable service.