# FORKLIFT / PALLET JACK SCALES

# Forklift / Pallet Jack Scales

#### TABLE OF CONTENTS

CLS Series	. 414
CLS-680	.417
CLS-920i <sup>®</sup>	.418
VIRTUi®³ PC-Based Program for CLS Series Forklift Scale	.419
RL-HPJ	.420

Hand Pallet Jack Scale



Part #	Capacity	Forklift Compatibility	Est. Weight	Price	
Class II, CLS-680, NTEP Certified					
201300	5,000 lb × 5 lb	34 in W, 16 in H forklift carriage (36 in W with flexures) 9 to 36 VDC	530 lb	\$9,140.00	
201302	5,000 lb × 5 lb	34 in W, 16 in H forklift carriage (36 in W with flexures) 9 to 36 VDC, cableless	545 lb	\$10,990.00	
Class II, CL	S-920i, NTEP Certified				
162282	5,000 lb × 5 lb	34 in W, 16 in H forklift carriage (36 in W with flexures) 10 to 60 VDC	540 lb	\$9,980.00	
171809	5,000 lb × 5 lb	34 in W, 16 in H forklift carriage (36 in W with flexures) 10 to 60 VDC, cableless	565 lb	\$11,830.00	
Class II, VI	RTUi <sup>3</sup> M Series, NTEP Certi	ified			
194714**	5,000 lb × 5 lb	34 in W, 16 in H forklift carriage (36 in W with flexures)	525 lb	\$8,470.00	
Class II, VI	RTUi <sup>3</sup> IM Series				
191748**	5,000 lb × 5 lb	34 in W, 16 in H forklift carriage (36 in W with flexures)	525 lb	\$9,020.00	
Class II, CL	S-680 with Mobile Printer,	NTEP Certified			
207505	5,000 lb × 5 lb	34 in W, 16 in H forklift carriage (36 in W with flexures) with Zebra ZQ630 Printer, wired, 12 to 24 VDC	545 lb	\$11,270.00	
206446	5,000 lb × 5 lb	34 in W, 16 in H forklift carriage (36 in W with flexures) with Zebra ZQ630 printer, 12 to 24 VDC, cableless	570 lb	\$13,100.00	
Class II, CL	S-680 with Measurement	Canada Approval			
214091	4,500 lb × 5 lb	34 in W, 16 in H forklift carriage (36 in W with flexures), 9 to 36 VDC	530 lb	\$9,140.00	
Class II, CL	S-920i with Measurement	Canada Approval			
215114	4,500 lb × 5 lb	34 in W, 16 in H forklift carriage (36 in W with flexures) 10 to 60 VDC	555 lb	\$9,980.00	

#### Part Number/Price

1 411 1 14111 2017 1 1100					
Class III, CLS-680 Not NTEP Certified					
212521	8,000 lb × 5 lb	38 in W, 20 in H forklift carriage, 9 to 36 VDC	985 lb	\$12,640.00	
214092	8,000 lb × 5 lb	38 in W, 20 in H forklift carriage, 9 to 36 VDC, cableless	990 lb	\$14,490.00	
Class III, C	LS-920 Not NTEP Certified				
219975	8,000 lb × 5 lb	38 in W, 20 in H forklift carriage, 10 to 60 VDC	990 lb	\$13,480.00	
214093	8,000 lb × 5 lb	38 in W, 20 in H forklift carriage, 10 to 60 VDC, cableless	1,005 lb	\$15,330.00	

<sup>\*\*</sup>Weight indication device (PC/tablet) is not included; consult factory to verify compatibility with your device

#### **Standard Features**

#### **Scale Carriage**

- 28 in (Class II), 5,000 × 5 lbs, NTEP Certified
- 34 in (Class II),  $5,000 \times 5$  lbs, NTEP Certified
- 38 in (Class III), 8,000 × 5 lbs, non-NTEP
- 1-1/2 in thick front and back painted steel plates coupled by four flexures
- Top cleats are welded, pinned and bolted
- · Welded centering pin
- Two 5,000 lb s-beam load cells
- iQUBE<sup>2®</sup> junction box with inclinometer
- Molded coiled cable, up to 15 ft uncoiled

#### **Presale Requirements**

- Provide completed forklift questionnaire for quotation
- · Compatible with most Class II and Class III forklift attachments, consult factory

#### **Installation Recommendations**

- When installing a forklift scale on an electric forklift, static discharge protection must be present on the forklift and install a chassis mount power conditioner to protect scale electronics.
- When installing a forklift scale, OSHA requires the end user to de-rate the lift capacity of the forklift.

#### **Specifications**

#### Warranty:

Two-year limited

#### Approvals:

NTEP 06-074

Measurement Canada AM-5893

# CLS Series Forklift Scale

#### **CLS Indicator**

#### CLS-680 (page 417)

The CLS-680 was designed from the ground-up specifically for forklift applications. With a machined aluminum anodized enclosure, the CLS-680 is ideal for demanding, general-purpose forklift applications. Its compact size is attached with a RAM® mount for flexible positioning and minimal obstruction. Additional features include rounded corners, vibration protection and surge suppression.

- Six-digit, seven-segment LED display
- · Battery backed time & date
- · On/Off power switch
- 9 to 36 VDC power supply
- Cabled or cableless
- RS-232 serial port
- Wi-Fi
- Bluetooth®

#### **CLS Indicator**

#### CLS-920i (page 418)

The CLS-920i incorporates the flexibility, intelligence and programmability of the 920i in a smaller enclosure with a DC power supply for use on forklifts. The standard program offers weight indication, configuration, calibration and diagnostics specific to the CLS. Customize it for your application with an optional user program.

- Painted mild steel enclosure
- Backlit graphical LCD display
- · Battery backed time and date
- On/Off power switch
- 10 to 60 VDC power supply
- · Cabled or cableless
- Two available RS-232 ports for added options
- · Optional Wi-Fi
- Optional Bluetooth®

#### **CLS Virtual Solution**

#### VIRTUi<sup>3</sup> (page 419)

Weight data is displayed on a device using VIRTUi<sup>3</sup> software, creating a virtual indicator. The CLS connects to your device using RS-232, USB or Bluetooth<sup>®</sup>. Choose between the CLS-M or CLS-IM configuration for static or in-motion use.

- Weight indication device (PC/tablet) is not included
- Consult factory to verify compatibility with your device
- Bluetooth® connection available
- · USB connection available

#### Cableless

The cableless option removes the coiled communications/power cable between the scale and the indicator. A rechargeable battery is secured to the scale and it powers the scale and the paired wireless modules provide communication.

- 802.15 wireless interface
- · Lithium-ion battery and charger
- On/Off power switch
- Battery life: 24 hours of constant use
- Battery recharge time: 8 hours to fully recharge
- Reinforced battery box welded to top cover

#### Wi-Fi

Wi-Fi is a standard feature for the CLS-680 and is available as a factory installed option for the CLS-920i.

- Wireless LAN card 802.11 b/g
- Range: Up to 328 ft indoors
- · Operating frequency: ISM 2.4 GHz

#### Bluetooth®

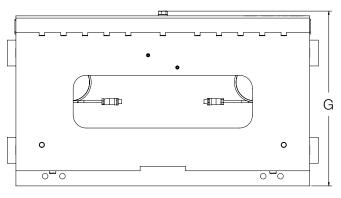
Bluetooth® communication is a standard feature for the CLS-680 and is available as an external option for the CLS-920i. It is also available in a communications/power box for the virtual solution.

## **CLS Series**

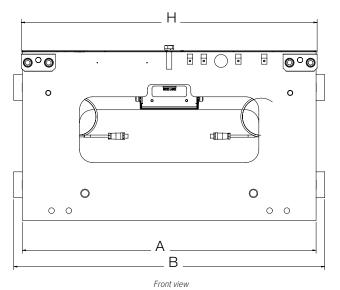
#### Forklift Scale

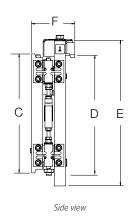
#### **Dimensions**

CLS	CLS Class II				
28 in	5,000 lb				
Α	28.00 in (711 mm)	Е	19.50 in (495 mm)		
В	30.00 in (762 mm)	F	4.49 in (114 mm)		
С	16.00 in (406 mm)	G	21.80 in (554 mm)		
D	16.29 in (414 mm)	Н	28.24 in (717 mm)		
34 in,	5,000 lb				
Α	34.00 in (864 mm)	E	19.50 in (495 mm)		
В	36.00 in (914 mm)	F	4.49 in (114 mm)		
С	16.00 in (406 mm)	G	21.80 in (556 mm)		
D	16.29 in (413 mm)	Н	34.24 in (870 mm)		
38 in,	38 in, 8,000 lb				
Α	38.00 in (965 mm)	E	24.50 in (622 mm)		
В	40.00 in (622 mm)	F	6.04 in (153 mm)		
С	20.00 in (508 mm)	G	26.68 in (678 mm)		
D	20.15 in (512 mm)	Н	38.00 in (965 mm)		



Rear view





**Forklift Capacity Derating** 

During the initial scale installation, remind the customer that they must have an updated ID plate on the forklift stating the new lifting capacity and center of gravity information. This is required per OSHA rules and regulations.

	28 Inch	34 Inch	38 Inch
Vertical center of gravity (VCG) of scale =	8.06	8.06	10.15
Horizontal center of gravity (HCG) of scale =	2.09	2.09	2.83
Effective thickness (ET) of scale =	4.55	4.55	6.06
Weight of scale =	392	420	987





### **Approvals**

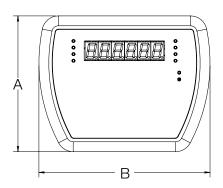


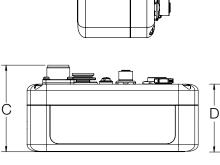
#### Part Number/Price

Part #	Description	Price
206439	CLS-680 indicator 9 to 36 VDC	\$1,310.00
204239	CLS-680 indicator 18 to 72 VDC	\$1,560.00

#### **Dimensions**

CLS	-680
Α	5.2 in (132 mm)
В	6.5 in (165 mm)
С	3.3 in (84 mm)
D	2.5 in (64 mm)





Ø

#### **Standard Features**

- LED display
- · Battery backed time and date
- Full numeric keypad
- Numeric keyed entry allowed for tare
- Formattable tickets
- · CLS user modes
- Machined aluminum enclosure with rounded corners
- · Wi-Fi standard
- Bluetooth® standard
- Embedded antenna
- · RAM® style mount ability
- M16 connector, CLS scale connection
- M12 connector, RS-232
- · Power cable connector
- PreVent<sup>™</sup> breather vent
- · Illuminated power switch

#### **Options**

- Cableless interface to CLS with Zigbee module
- RAM style mounts
- Molded M12 serial cables

#### **Specifications**

#### Power:

DC voltages: 9 to 36 VDC

#### **Communication Ports:**

Two RS-232 full duplex, one reserved for CLS Bluetooth® SSP

Wi-Fi: Wireless 802.11 b/g/n 2.5 GHz Zigbee, reserved for CLS cableless option

#### **Annunciators:**

10 LED

#### Display:

Six-digit, 0.5 in tall, seven-segment digits

#### Keys/Buttons:

Flat membrane panel, tactile feel (18 buttons)

#### Temperature Range:

Certified: 14 °F to 104 °F (-10 °C to 40 °C) Industrial: 14 °F to 122 °F (-10 °C to 50 °C)

#### **Dimensions:**

(L × W × H) 6.5 × 5.2 × 3.3 in (165 × 132 × 84 mm)

#### **Estimated Weight:**

3.7 lb (1.7 kg)

#### Material:

Machined aluminum enclosure, anodized finish

**EMC Immunity:** EN 50082 Part 2 IEC 61000-4-2,3,4,5,6,8 and 11

#### Warranty:

Two-year limited

#### Approvals:

NTEP 21-092, Class III/IIIL, 5,000d

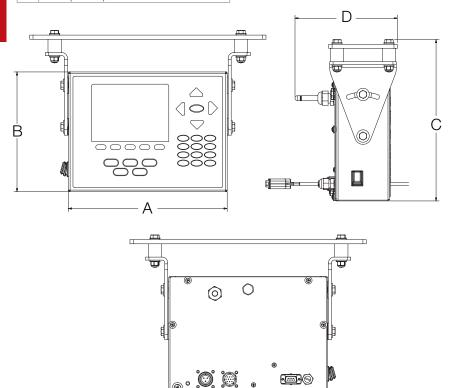


#### Part Number/Price

Part #	Description	Price
162117	CLS-920i indicator with mounting brackets 10 to 60 VDC	\$2,550.00

#### **Dimensions**

CLS-920i		
Α	9.54 in (242 mm)	
В	7.20 in (183 mm)	
С	9.71 in (247 mm)	
D	5.82 in (148 mm)	



#### **Standard Features**

- LCD display
- · Standard program
  - · Weight indication
  - Configuration
  - Calibration
  - Diagnostics
- Front panel calibration
- On/Off switch to conserve forklift battery life
- · Painted mild steel enclosure
- Two -piece top cage indicator mounting assembly with vibration mounts
- Two available RS-232 ports for added options of scanner, Wi-Fi or printer
- 10 to 60 VDC power supply for use on gas powered or electric forklifts

Note: For custom user program, please contact the factory

#### **Specifications**

#### Power:

Line voltage: 10 to 60 VDC, DC input

#### **Power Consumption:**

1.5 A max fused at 5.0

#### Temperature Range:

Certified: 14 °F to 104 °F (-10 °C to 40 °C) Operating: 14 °F to 122 °F (-10 °C to 50 °C)

Wireless LAN Option: Contains FCC ID: R68WIPORATG Range: Up to 328 ft indoors Operating frequency: ISM 2.4 GH

#### Warranty:

Two-year limited

#### Approvals:

NTEP 06-074, 5,000 lb only, Class III, 1,000d Measurement Canada AM-5893, Class III





#### Approvals



#### Part Number/Price

Part #	Description	Price
188745	VIRTUi <sup>3</sup> software	\$495.00

#### **Standard Features**

- Virtual front panel consists of display and two or three button keypad
- Printer port configuration, serial or TCP/IP
- Provides CLS configuration screen
- Supports CLS diagnostics
- Weight indication screen
- Weight display
- Zero, print and in-motion clear buttons
- Capacity, resolution, units, motion and center of zero status annunciators
- Unit ID
- Configuration, calibration and diagnostics menus
- VIRTUi<sup>3</sup> Mini minimized weight display screen

#### **Specifications**

#### **Minimum System Requirements:**

Windows® 8.1 or greater

Serial port connection to CLS Series forklift scale Additional serial ports are required for connections to printers/remote displays 100 MB space needed 8 GB or greater RAM

#### **Annunciators:**

Units, capacity, resolution, motion, center of zero

#### Approvals:

NTEP 04-058



#### Part Number/Price

Part #	Description	Est. Weight	Price
183592	Pallet jack scale RL-HPJ, 5,000 × 1 lb	360 lb	\$2,495.00
220672	Pallet jack scale, RL-HPJ, 5,000 × 1 lb, with printer	365 lb	\$2,920.00

### **Options/Accessories**

Part #	Description	Price
215143	Power supply, 7.2 VDC, 3A SLA battery charger	\$132.00
215142	Battery, rechargeable	\$158.00
182053	Printer paper roll, 57 mm × 30 m, 12 mm core 51 mm OD	\$3.00
NOTE: See replacement parts page to detail correct part numbers for previous generations		

#### **Dimensions**

RL-HPJ			
Α	47.25 in (1,200 mm)	Е	26.75 in (680 mm)
В	30.00 in (762 mm)	F	7.00 in (178 mm)
С	64.25 in (1,631 mm)	G	3.125 in (79 mm)
D	45.25 in (1,149 mm)	Н	7.75 in (197 mm)

#### **Standard Features**

- Steering wheels and double loading polyurethane rollers
- Four stainless steel IP68 load cells
- Weight indicator in IP65 stainless steel water-resistant enclosure
- Configuration, calibration and diagnostics from keyboard
- Rechargeable battery mounted on the pallet jack
- Zero and tare functions
- Net/Gross and lb/kg conversion
- Accumulation
- Formulation
- · +/- Checkweighing
- · Percentage weighing
- Counting (Max. resolution of 1,500,000 divisions)
- · Peak hold
- Includes a 115 VAC 50/60 Hz battery charger

#### **Specifications**

#### **Battery Life:**

80 hours of continuous use or one month of non-continuous use

#### Display:

1 in (25 mm) LCD display high contrast digits

#### Capacity:

Maximum lifting capacity 5,000 lb

Accuracy:
± 0.1% of the maximum capacity

#### Keys/Buttons:

17 functional keys

## **Operating Temperature:**

14 °F to 104 °F (-10 °C to 40 °C)

## Material:

Heavy-gauge steel with a durable powder coat finish

#### **Fork Dimensions:**

48.75 × 26.75 × 3.125 in (1240 × 680 × 80 mm)

#### Weight:

Approx. 360 lb (163 kg)

