Bench Scales

TABLE OF CONTENTS

BenchMark® SL
BenchMark® CW-80B
BenchMark® SL/HE
CW-90B
CW-90XB
Ready-n-Weigh Bench Scale System 167 CW-90B Bench Scale and 380 Indicator Package
Ready-n-Weigh Bench Scale System 168 CW-90B Bench Scale and 480/480 Plus Indicator Package
Ready-n-Weigh Bench Scale System 170 CW-90B Bench Scale and 482/482 Plus Indicator Package
Ready-n-Weigh Bench Scale System 172 CW-90B Bench Scale and 680 Indicator Package
Ready-n-Weigh Bench Scale System 173 CW-90XB Bench Scale and 380 Indicator Package
Ready-n-Weigh Bench Scale System 174 CW-90XB Bench Scale and 480/480 Plus Indicator Package
Ready-n-Weigh Bench Scale System 176 CW-90XB Bench Scale and 482/482 Plus Indicator Package
Ready-n-Weigh Bench Scale System 178 CW-90XB Bench Scale and 680 Indicator Package
BenchMark® MS 179 Mild Steel Bench Scale
BenchMark® SS
BenchMark® HE
BenchMark® HE-X
BenchMark® LP
BenchMark® HD
BenchMark® HD-1 Aviation
BenchMark® HD-2 Aviation
BenchMark® HD-3 Aviation
BenchMark® HDP192 Portable Heavy-Duty Bench Scale

Ishida iPC Series Portable Bench Scale	193
Versa-portion [®]	194
BenchPro [®] BP-P Postal Bench Scale	195
BenchPro [™] BP-S Shipping Bench Scale	196
BenchPro [™] BP-SB Shipping Bench Scale with Ball Top Shroud	197
BenchPro [™] BP-SR	198
BenchMark® MSC-10 Mobile Scale Cart	199
BenchMark® MSC-20	200
BenchMark® MSC-30 Mobile Scale Cart	201
BenchMark® MSC-40 Mobile Scale Cart	202
Bench Scale Ball Transfer and Roller Conveyor	203
Bench Scale Columns	204

Product names, logos, brands and other trademarks featured

or referred to within this publication are the property of their respective trademark holders.



BenchMark® SL

Light-capacity Bench Scale



Approvals



Part Number/Price

Part #	Platform Capacity	Dimensions (L × W × H)	Est. Weight	Price
18575*	2 lb (1 kg)	10 × 10 × 3.15 in	13lb	\$710.00
18576	5 lb (2.5 kg)	10 × 10 × 3.15 in	13lb	\$710.00
18577	10 lb (5 kg)	10 × 10 × 3.15 in	13lb	\$710.00
18578	20 lb (10 kg)	10 × 10 × 3.15 in	13lb	\$710.00
18579	30 lb (15 kg)	10 × 10 × 3.15 in	13lb	\$710.00
32914	30 lb (15 kg)	12 × 12 × 3.25 in	14 lb	\$800.00
32913	50 lb (25 kg)	12 × 12 × 3.25 in	14lb	\$800.00
35198	100 lb (50 kg)	12 × 12 × 3.25 in	14 lb	\$800.00

Options/Accessories

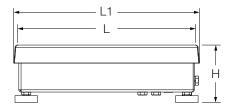
Part #	Description	Catalog Page #
Consult	Scale columns	See page 204
Consult	Ball transfer and roller conveyor scale tops	See page 203
Consult	Mobile scale carts	See page 199 to page 202

*Non-NTEP Certified or Measurement Canada approved

Dimensions

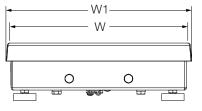
BenchMark SL				
10	× 10 in			
Н	3.15 in	W	10.00 in	
L	10.00 in	W1	10.25 in	
L1	10.25 in			
	10.2510			

Note: 1 in = 25.4 mm



12	× 12 in			
Н	3.25 in	W	12.00 in	
L	12.00 in	W1	12.25 in	
L1	12.25 in			

Note: 1 in = 25.4 mm



Standard Features

- NTEP Certified IP66 aluminum load cell
- 304 stainless steel construction
- LifeGuard[™] base design isolates load cell from overloads and shock loads for added durability
- Specially designed adjustable support feet
 provide exceptional traction and won't
 scratch surfaces

Specifications

Load Cell, NTEP Certified:

IP66 aluminum and environmentally sealed **Output Impedance:**

350 ohm

Maximum Overload: 200%

Overload Protection:

Shock-absorbing spider

Scale Frame:

AISI304L, straight line finish, Ra= 45 +/- 10 Scale Cover:

AISI304L, straight line finish, Ra= 45 +/- 10

Cable Length:

10 ft (3 m)

Compensated Temperature Range:

14 °F to 104 °F (-10 °C to 40 °C)

Warranty:

Two-year limited

Approvals:

NTEP 95-072, Class III 5,000 d Measurement Canada AM-5082 Load cell is cFMus approved

BenchMark® CW-80B

Light-capacity Bench Scale



Approvals



Part Number/Price

Part #	Platform Capacity	Dimensions (L × W × H)	Est. Weight	Price
35075	6 lb (3 kg)	10 × 10 × 3.15 in	13lb	\$865.00
35076	10 lb (5 kg)	10 × 10 × 3.15 in	13lb	\$865.00
35077	15 lb (7 kg)	10 × 10 × 3.15 in	13lb	\$865.00
35078	30 lb (15 kg)	10 × 10 × 3.15 in	13lb	\$865.00
35079	30 lb (15 kg)	12 × 12 × 3.25 in	14lb	\$955.00
35080	60 lb (30 kg)	12 × 12 × 3.25 in	14 lb	\$955.00

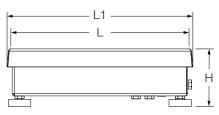
Options/Accessories

Part #	Description	Catalog Page #
Consult	Scale columns	See page 204
Consult	Ball transfer and roller conveyor scale tops	See page 203
Consult	Mobile scale carts	See page 199 to page 202

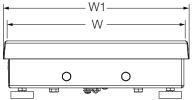
Dimensions

C۷	CW-80B			
10	× 10 in			
Н	3.15 in	W	10.00 in	
L	10.00 in	W1	10.25 in	
L1	10.25 in			

Note: 1 in = 25.4 mm







Standard Feawtures

- NTEP Certified, IP67 stainless steel load cell 304 stainless steel construction .
- LifeGuard[™] base design isolates load cell from overloads and shock loads for added durability
- Specially designed adjustable support feet provide exceptional traction and won't scratch surfaces

Specifications

Load Cell, NTEP Certified:

IP67 stainless steel and environmentally sealed **Output Impedance:**

350 ohm

Maximum Overload:

200% **Overload Protection:**

Shock-absorbing spider

Scale Frame:

AISI304L, straight line finish, Ra= 45 +/- 10

Scale Cover: AISI304L, straight line finish, Ra= 45 +/- 10

Cable Length:

10 ft (3 m)

Compensated Temperature Range: 14 °F to 104 °F (-10 °C to 40 °C)

Warranty: Two-year limited

Approvals:

NTEP 96-107, Class III, 3000 d Measurement Canada AM-5156 Load cell is FM approved

BenchMark® SL/HE Spring Loaded/Hostile Environment Bench Scale



Approvals



Part Number/Price

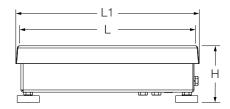
Part #	Platform Capacity	Dimensions (L × W × H)	Est. Weight	Price
86942	5 lb (2.5 kg)	10 × 10 × 3.15 in	13 lb	\$1,288.00
86943	10 lb (5 kg)	10 × 10 × 3.15 in	13 lb	\$1,288.00
86944	20 lb (10 kg)	10 × 10 × 3.15 in	13 lb	\$1,288.00
86945	30 lb (15 kg)	10 × 10 × 3.15 in	13 lb	\$1,288.00
86946	30 lb (15 kg)	12 × 12 × 3.25 in	13 lb	\$1,378.00
86947	50 lb (25 kg)	12 × 12 × 3.25 in	14 lb	\$1,378.00
86948	100 lb (50 kg)	12 × 12 × 3.25 in	14 lb	\$1,378.00

Options/Accessories

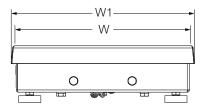
Part #	Description	Catalog Page #
Consult	Scale columns	See page 204
Consult	Ball transfer and roller conveyor scale tops	See page 203
Consult	Mobile scale carts	See page 199 to page 202

Dimensions

BenchMark SL/HE			
10	× 10 in		
Н	3.15 in	W	10.00 in
L	10.00 in	W1	10.25 in
L1	10.25 in		
Not	Note: 1 in = 25.4 mm		







Standard Features

- NTEP Certified, IP69K stainless steel, hermetically sealed load cell
- 304 stainless steel construction
- LifeGuard[™] base design isolates load cell from overloads and shock loads for added durability
- Specially designed adjustable support feet provide exceptional traction and won't scratch surfaces

Specifications

Load Cell, NTEP Certified:

IP69K stainless steel, hermetically sealed **Output Impedance:**

350 ohm

Maximum Overload: 200%, except 150% for 30 lb

Overload Protection:

Shock-absorbing spider

Scale Frame:

AISI304L, straight line finish, Ra= 45 +/- 10 **Scale Cover:**

AISI304L, straight line finish, Ra= 45 +/- 10 Cable Length:

10 ft (3 m)

Compensated Temperature Range: 14 °F to 104 °F (-10 °C to 40 °C)

Warranty:


Three-year limited (includes water ingress)

Approvals:

NTEP 95-072, Class III 5,000 d Measurement Canada AM-5082 Load cell is FM approved



Approvals



Part Number/Price

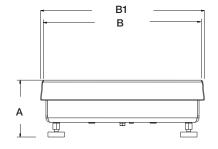
Part #		Platform Capacity	Dimensions (L × W × H)	Est. Weight	Price
10 ft cable	34 in cable				
112599	106137	5 lb (2.5 kg)	10 × 10 × 4.25 in	14 lb	\$660.00
112601	106138	10 lb (5 kg)	10 × 10 × 4.25 in	14 lb	\$660.00
112603	106139	25 lb (10 kg)	10 × 10 × 4.25 in	14 lb	\$660.00
112605	106140	25 lb (10 kg)	12 × 12 × 4.25 in	17 lb	\$750.00
112607	106141	50 lb (25 kg)	12 × 12 × 4.25 in	17 lb	\$750.00
112609	106142	100 lb (50 kg)	12 × 12 × 4.25 in	17 lb	\$750.00


Options/Accessories

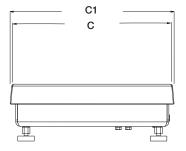
Part #	Description	Catalog Page #
Consult	Scale columns	See page 204
Consult	Ball transfer and roller conveyor scale tops	See page 203
Consult	Mobile scale carts	See page 199 to page 202

Dimensions

СW-90В				
10 × 10 in				
А	4.25 in	С	10.00 in	
В	10.00 in	C1	10.25 in	
B1	10.25 in			
Not	e: 1 in = 25.4 mm			







Standard Features

- IP67 aluminum environmentally sealed load cell .
- 304 stainless steel construction .
- Meets HACCP requirements
- Five-point overload protection
- Specially designed adjustable support feet provide exceptional traction and will not scratch surfaces

Specifications

Load Cell, NTEP Certified:

IP67 aluminum, environmentally sealed **Output Impedance:**

350 ohm

Maximum Overload:

180% to 200% depending on capacity **Overload Protection:**

Five-point, independently adjusted

Scale Frame: AISI304L, straight line finish, Ra= 45 +/- 10

Scale Cover:

AISI304L, straight line finish, Ra= 45 +/- 10 Cable Length:

34 in or 10 ft

Compensated Temperature Range: 14 °F to 104 °F (-10 °C to 40 °C)

Warranty:

Two-year limited

Approvals:

NTEP 95-072, Class III 5,000 d Measurement Canada AM-5082 NSF

Load cell is cFMus Approved







Approvals



Part Number/Price

Part #		Platform Capacity	Dimensions (L × W × H)	Est. Weight	Price
10 ft Cable	34 in Cable				
112600	106143	5 lb (2.5 kg)	10 × 10 × 4.25 in	14 lb	\$1,222.00
112602	106144	10 lb (5 kg)	10 × 10 × 4.25 in	14 lb	\$1,222.00
112604	106145	25 lb (10 kg)	10 × 10 × 4.25 in	14 lb	\$1,222.00
112606	106146	25 lb (10 kg)	12 × 12 × 4.25 in	17 lb	\$1,312.00
112608	106147	50 lb (25 kg)	12 × 12 × 4.25 in	17 lb	\$1,312.00
112610	106148	100 lb (50 kg)	12 × 12 × 4.25 in	17 lb	\$1,312.00

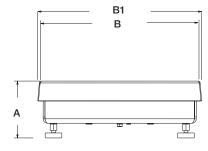
Options/Accessories

Part #	Description	Catalog Page #
Consult	Scale columns	See page 204
Consult	Ball transfer and roller conveyor scale tops	See page 203
Consult	Mobile scale carts	See page 199 to page 202

Dimensions

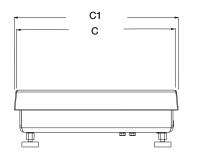
CW	/-90XB				
10 ;	× 10 in			12	× 12 in
Α	4.25 in	С	10.00 in	А	4.25 in
В	10.00 in	C1	10.25 in	В	12.00 in
B1	10.25 in			B1	12.25 in
Mote	$2 \cdot 1$ in $= 2E 4$ mm			Not	o: 1 in = 25 1 mm

Note: 1 in = 25.4 mm



12 [,]	< 12 in		
A	4.25 in	С	12.00 in
В	12.00 in	C1	12.25 in
B1	12.25 in		





Standard Features

- IP69K, stainless steel hermetically sealed load cell
- 304 stainless steel construction
- Meets HACCP requirements
- Five-point overload protection
- Specially designed adjustable support feet provide exceptional traction and will not scratch surfaces

Specifications

Load Cell, NTEP Certified: IP69K stainless steel and hermetically sealed Output Impedance:

350 ohm Maximum Overload:

180% to 200% depending on capacity

Overload Protection:

Five-point, independently adjusted Scale Frame:

AISI304L, straight line finish, Ra= 45 +/- 10

Scale Cover: AISI304L, straight line finish, Ra= 45 +/- 10

Cable Length: 34 in or 10 ft

Compensated Temperature Range:

14 °F to 104 °F (-10 °C to 40 °C)

Warranty:

Three-year limited (includes water ingress)

Approvals:

NTEP 95-072, Class III 5,000 d Measurement Canada AM-5082 NSF

Load cell is FM Approved

CW-90B Bench Scale and 380 Indicator Package



Approvals

Canada e Approved

CW-90B with 380 Package

Part #	Capacity	Dimensions (L × W × H)	Est. Weight	Price
208528	5 lb (2.5 kg)	10 × 10 × 4.25 in	24 lb	\$1,390.00
208529	10 lb (5 kg)	10 × 10 × 4.25 in	24 lb	\$1,390.00
208530	25 lb (10 kg)	10 × 10 × 4.25 in	24 lb	\$1,390.00
208531	25 lb (10 kg)	12 × 12 × 4.25 in	27 lb	\$1,480.00
208532	50 lb (25 kg)	12 × 12 × 4.25 in	27 lb	\$1,480.00
208533	100 lb (50 kg)	12 × 12 × 4.25 in	27 lb	\$1,480.00

Options/Accessories

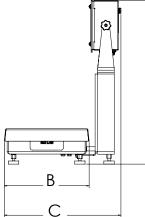
Part #	Description	Price
206433 [†]	External AC adapter	\$54.00
204258	Real-time clock module	\$127.00
	† US plug (NA) - Type A	

Dimensions

CW-90B Bench Scale and 380 Indicator

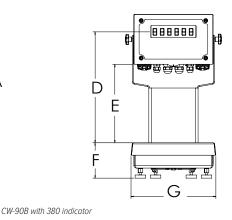
on sob benen seute and soo maleator					
10 × 10 in					
Α	19.68 in	Е	9.43 in		
В	10.20 in	F	4.25 in		
С	14.02 in	G	10.20 in		
D	13.36 in				

Note: 1 in = 25.4 mm



12	× 12 in			
А	19.56 in	E	9.30 in	
В	12.38 in	F	4.25 in	
С	16.10 in	G	12.35 in	
D	13.23 in			

Note: 1 in = 25.4 mm



Standard Features

- · Package includes scale with IP67 aluminum environmentally sealed load cell with an indicator and 12-inch column
- Factory calibrated with indicator setup and configured for 5,000 divisions
- Scale includes rubber feet to provide exceptional traction and avoid scratching surfaces along with removable top cover for ease of cleaning
- Standard RS-232 serial port for connecting to a variety of peripherals
- Powered by four alkaline C-cell batteries (not included) or external AC adapter (not included)

CW-90B Specifications

Load Cell. NTEP Certified:

IP67 aluminum, environmentally sealed

- Scale Construction:
- 304 stainless steel

Maximum Overload:

180% to 200% depending on capacity **Overload Protection:**

Five-point, independently adjusted

Scale Frame:

AISI304L, straight line finish, Ra= 45 +/- 10 Scale Cover:

AISI304L, straight line finish, Ra= 45 +/- 10 Cable Length:

34 in

Compensated Temperature Range:

14 °F to 104 °F (-10 °C to 40 °C)

Approvals:

NTEP 21-051, Class III 5,000 d Measurement Canada AM-6184 CE

cULus

Warranty: Two-year limited

380 Specifications

Power:

Batteries: 4 alkaline C-cell Optional: 115/230 VAC to 12 VDC adapter

Battery Life:

45 hours with 4 x 350 ohm load cells, low backlight **Communication Ports:**

One RS-232 (three-wire)

One USB 2.0

Display: Six 1 in (25 mm) tall, LCD digits

Status Annunciators:

g, lb, t, tn, kg, oz, battery level, PT, LT, gross, zero, unstable, net

Keys/Buttons:

5 tactile buttons

Rating/Material:

Enclosure: IP66, 304 Stainless steel Approvals:

NTEP 21-051 Measurement Canada AM-6184

CE Approved

cULus Listed

Warranty:

Two-year limited

www.ricelake.com | Phone: 800-472-6703 An ISO 9001:2015 Accredited Company ©2024 Rice Lake Weighing Systems 1/24 Prices and specifications subject to change without notice. Visit ricelake.com for cr

RICE LAKE

167

BENCH SCALES

CW-90B Bench Scale and 480/480 Plus Indicator Package



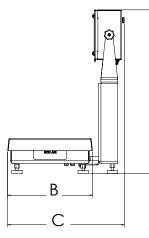




Dimensions

	CW-90B Bench Scale and 480/480 Plus Indicator					
1	10 × 10 in					
A	l.	19.50 in		Е	9.25 in	
В	;	10.25 in		F	4.25 in	
C	;	14.53 in		G	10.25 in	
D)	13.25 in				

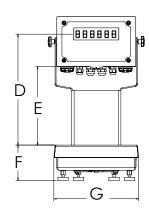
Note: 1 in = 25.4 mm





12 × 12 in					
А	19.50 in	E	9.25 in		
В	12.25 in	F	4.25 in		
С	16.53 in	G	12.25 in		
D	13.25 in				

Note: 1 in = 25.4 mm



CW-90B with 480 indicator

Standard Features

- Package includes scale with IP67 aluminum environmentally sealed load cell with an indicator and 12-inch column
- Factory calibrated with indicator setup and configured for 5,000 divisions
- · Scale includes rubber feet to provide exceptional traction and avoid scratching surfaces along with removable top cover for ease of cleaning
- AC power 100 to 240 VAC
- Numeric keypad (480 Plus)
- · Battery backed time and date
- · Standard RS-232 serial ports for connecting to a variety of peripherals

CW-90B Specifications

Load Cell, NTEP Certified:

- IP67 aluminum, environmentally sealed Scale Construction:
- 304 stainless steel
- Maximum Overload: 180% to 200% depending on capacity
- **Overload Protection:**
- Five-point, independently adjusted
- Scale Frame:
- AISI304L, straight line finish, Ra= 45 +/- 10 Scale Cover:
- AISI304L, straight line finish, Ra= 45 +/- 10 Cable Length:
- 34 in
- **Compensated Temperature Range:**
- 14 °F to 104 °F (-10 °C to 40 °C)
- Approvals:
 - NTEP 12-123, Class III 5,000 d Measurement Canada AM-5892C
 - CF cULus
- Warranty:
- Two-year limited

480/480 Plus Specifications

Communication Ports:

- Com 1: RS-232 full duplex Com 2: RS-232 full duplex or 20 mA simplex, continuous
- Both ports 1200, 2400, 4800, 9600, 19200, 38400 baud seven or eight data bits, even, odd or no parity

Display:

LED display 0.8 in (20 mm), six-digit, seven-segment

Status Annunciators:

Gross, net, center of zero, standstill, lb, kg, tare, preset tare

Keys/Buttons:

Flat membrane panel, embossed keys, tactile feel

Rating/Material:

Enclosure: NEMA Type 4X/IP66, heavy-gauge stainless steel

Approvals:

- NTEP 12-123
- Measurement Canada AM-5892C CE Marked
- UL/cUL Listed

Warranty:

Two-year limited



Ready-n-Weigh Bench Scale System CW-90B Bench Scale and 480/480 Plus Indicator Package

BENCH SCALES

CW-90B with 480 Package

Part #	Platform Capacity	Dimensions (L × W × H)	Est. Weight	Price			
115 VAC, LED, U	115 VAC, LED, US Plug-Type B						
201157	5 lb (2.5 kg)	10 × 10 × 4.25 in	24 lb	\$1,650.00			
201158	10 lb (5 kg)	10 × 10 × 4.25 in	24 lb	\$1,650.00			
201159	25 lb (10 kg)	10 × 10 × 4.25 in	24 lb	\$1,650.00			
201160	25 lb (10 kg)	12 × 12 × 4.25 in	27 lb	\$1,740.00			
201161	50 lb (25 kg)	12 × 12 × 4.25 in	27 lb	\$1,740.00			
201162	100 lb (50 kg)	12 × 12 × 4.25 in	27 lb	\$1,740.00			
90-264 VAC, LE	D, Euro Plug-Type E						
201169	5 lb (2.5 kg)	10 × 10 × 4.25 in	24 lb	\$1,650.00			
201170	10 lb (5 kg)	10 × 10 × 4.25 in	24 lb	\$1,650.00			
201171	25 lb (10 kg)	10 × 10 × 4.25 in	24 lb	\$1,650.00			
201172	25 lb (10 kg)	12 × 12 × 4.25 in	27 lb	\$1,740.00			
201173	50 lb (25 kg)	12 × 12 × 4.25 in	27 lb	\$1,740.00			
201174	100 lb (50 kg)	12 × 12 × 4.25 in	27 lb	\$1,740.00			

CW-90B with 480 Plus Package

† US plug (NA) - Type B

Part #	Platform Capacity	Dimensions (L × W × H)	Est. Weight	Price			
115 VAC, LED, N	115 VAC, LED, Numeric keypad, US Plug-Type B						
201163	5 lb (2.5 kg)	10 × 10 × 4.25 in	24 lb	\$1,650.00			
201164	10 lb (5 kg)	10 × 10 × 4.25 in	24 lb	\$1,650.00			
201165	25 lb (10 kg)	10 × 10 × 4.25 in	24 lb	\$1,650.00			
201166	25 lb (10 kg)	12 × 12 × 4.25 in	27 lb	\$1,740.00			
201167	50 lb (25 kg)	12 × 12 × 4.25 in	27 lb	\$1,740.00			
201168	100 lb (50 kg)	12 × 12 × 4.25 in	27 lb	\$1,740.00			
90-264 VAC, LE	D, Numeric keypad, Euro Plug-Type E						
201175	5 lb (2.5 kg)	10 × 10 × 4.25 in	24 lb	\$1,650.00			
201176	10 lb (5 kg)	10 × 10 × 4.25 in	24 lb	\$1,650.00			
201177	25 lb (10 kg)	10 × 10 × 4.25 in	24 lb	\$1,650.00			
201178	25 lb (10 kg)	12 × 12 × 4.25 in	27 lb	\$1,740.00			
201179	50 lb (25 kg)	12 × 12 × 4.25 in	27 lb	\$1,740.00			
201180	100 lb (50 kg)	12 × 12 × 4.25 in	27 lb	\$1,740.00			

tt Euro Plug - Type E $(\circ \circ)$

CW-90B Bench Scale and 482/482 Plus Indicator Package





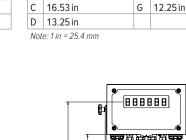
Me

Measurement Canada Approved

Dimensions

	CW-90B Bench Scale and 482/482 Plus Indicator					
10	10 × 10 in					
А	19.50 in	Е	9.25 in			
В	10.25 in	F	4.25 in			
С	14.53 in	G	10.25 in			
D	13.25 in					

Note: 1 in = 25.4 mm

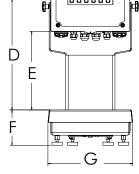


12 × 12 in

В

A 19.50 in

12.25 in



E 9.25 in

4.25 in

F

CW-90B with 482 indicator

Standard Features

- Package includes scale with IP67 aluminum environmentally sealed load cell with an indicator and 12-inch column
- Factory calibrated with indicator setup and configured for 5,000 divisions
- Scale includes rubber feet to provide exceptional traction and avoid scratching surfaces along with removable top cover for ease of cleaning
- AC power 100 to 240 VAC
- LCD backlit indicator display for a variety of environments
- · Battery backed time and date
- Standard RS-232 serial ports for connecting to a variety of peripherals

CW-90B Specifications

Load Cell, NTEP Certified:

IP67 aluminum, environmentally sealed

Scale Construction:

304 stainless steel

Maximum Overload: 180% to 200% depending on capacity

Overload Protection:

Five-point, independently adjusted **Scale Frame:**

AISI304L, straight line finish, Ra= 45 +/- 10

Scale Cover: AISI304L, straight line finish, Ra= 45 +/- 10

Cable Length: 34 in

Compensated Temperature Range:

14 °F to 104 °F (-10 °C to 40 °C) Approvals:

NTEP 12-123, Class III 5,000 d Measurement Canada AM-5892C CE

cULus

Warranty:

Two-year limited

482/482 Plus Specifications

Communication Ports:

Com 1: RS-232 full duplex Com 2: RS-232 full duplex or 20 mA simplex,

continuous Both ports 1200, 2400, 4800, 9600, 19200,

38400 baud seven or eight data bits, even, odd or no parity

Display:

LCD backlit display, transmissive/transflective 0.8 in (20 mm), six-digit, seven-segment

Status Annunciators:

Gross, net, center of zero, standstill, lb, kg, tare, preset tare

Keys/Buttons:

Flat membrane panel, embossed keys, tactile feel Ratina/Material:

Enclosure: NEMA Type 4X/IP66, heavy-gauge stainless steel

Approvals:

NTEP 12-123 Measurement Canada AM-5892C

CE Marked

cULus Listed

Warranty:

Two-year limited

Ready-n-Weigh Bench Scale System CW-90B Bench Scale and 482/482 Plus Indicator Package

CW-90B with 482 Package

Part #	Platform Capacity	Dimensions (L × W × H)	Est. Weight	Price			
115 VAC, LCD, L	115 VAC, LCD, US Plug-Type B						
201463	5 lb (2.5 kg)	10 × 10 × 4.25 in	24 lb	\$1,780.00			
201464	10lb (5kg)	10 × 10 × 4.25 in	24 lb	\$1,780.00			
201465	25 lb (10 kg)	10 × 10 × 4.25 in	24 lb	\$1,780.00			
201466	25 lb (10 kg)	12 × 12 × 4.25 in	27 lb	\$1,870.00			
201467	50 lb (25 kg)	12 × 12 × 4.25 in	27 lb	\$1,870.00			
201468	100 lb (50 kg)	12 × 12 × 4.25 in	27 lb	\$1,870.00			
90-264 VAC, LC	CD, Euro Plug-Type E						
201480	5 lb (2.5 kg)	10 × 10 × 4.25 in	24 lb	\$1,780.00			
201485	10lb (5kg)	10 × 10 × 4.25 in	24 lb	\$1,780.00			
201486	25 lb (10 kg)	10 × 10 × 4.25 in	24 lb	\$1,780.00			
201487	25 lb (10 kg)	12 × 12 × 4.25 in	27 lb	\$1,870.00			
201488	50 lb (25 kg)	12 × 12 × 4.25 in	27 lb	\$1,870.00			
201489	100 lb (50 kg)	12 × 12 × 4.25 in	27 lb	\$1,870.00			

CW-90B with 482 Package

⁺ US plug (NA) - Type B

Part #	Platform Capacity	Dimensions (L × W × H)	Est. Weight	Price		
115 VAC, LC	115 VAC, LCD, Numeric keypad, US Plug-Type B					
201469	5lb (2.5kg)	10 × 10 × 4.25 in	24 lb	\$1,780.00		
201475	10 lb (5 kg)	10 × 10 × 4.25 in	24 lb	\$1,780.00		
201476	25 lb (10 kg)	10 × 10 × 4.25 in	24 lb	\$1,780.00		
201477	25 lb (10 kg)	12 × 12 × 4.25 in	27 lb	\$1,870.00		
201478	50 lb (25 kg)	12 × 12 × 4.25 in	27 lb	\$1,870.00		
201479	100 lb (50 kg)	12 × 12 × 4.25 in	27 lb	\$1,870.00		
90-264 VAC	, LCD, Numeric keypad, Euro Plug-Type	E				
201490	5 lb (2.5 kg)	10 × 10 × 4.25 in	24 lb	\$1,780.00		
201491	10 lb (5 kg)	10 × 10 × 4.25 in	24 lb	\$1,780.00		
201492	25 lb (10 kg)	10 × 10 × 4.25 in	24 lb	\$1,780.00		
201493	25 lb (10 kg)	12 × 12 × 4.25 in	27 lb	\$1,870.00		
201494	50 lb (25 kg)	12 × 12 × 4.25 in	27 lb	\$1,870.00		
201495	100 lb (50 kg)	12 × 12 × 4.25 in	27 lb	\$1,870.00		

⁺⁺ Euro Plug - Type E $(\circ \circ)$

CW-90B Bench Scale and 680 Indicator Package



Approvals

CE

CW-90B with 680 Package

easurement Canada

Approved

Part #	Platform Capacity	Dimensions (L × W × H)	Est. Weight	Price
115-230 VAC, I	LED, Numeric, US Plug-Ty	pe B		
201308	5 lb (2.5 kg)	10 × 10 × 4.25 in	24 lb	\$1,710.00
201309	10 lb (5 kg)	10 × 10 × 4.25 in	24 lb	\$1,710.00
201310	25 lb (10 kg)	10 × 10 × 4.25 in	24 lb	\$1,710.00
201311	25 lb (10 kg)	12 × 12 × 4.25 in	27 lb	\$1,800.00
201312	50 lb (25 kg)	12 × 12 × 4.25 in	27 lb	\$1,800.00
201313	100 lb (50 kg)	12 × 12 × 4.25 in	27 lb	\$1,800.00
115-230 VAC, I	LED, Numeric, Euro Plug-T	ype E		
201314	5 lb (2.5 kg)	10 × 10 × 4.25 in	24 lb	\$1,710.00
201315	10 lb (5 kg)	10 × 10 × 4.25 in	24 lb	\$1,710.00
201319	25 lb (10 kg)	10 × 10 × 4.25 in	24 lb	\$1,710.00
201320	25 lb (10 kg)	12 × 12 × 4.25 in	27 lb	\$1,800.00
201321	50 lb (25 kg)	12 × 12 × 4.25 in	27 lb	\$1,800.00
201322	100 lb (50 kg)	12 × 12 × 4.25 in	27 lb	\$1,800.00

(DD) [†] US plug (NA) - Type B

) ⁺⁺ Euro Plug - Type E

(00

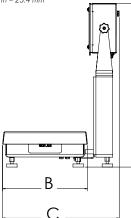
А

Dimensions

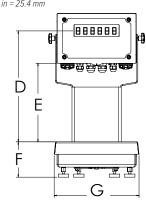
CW	CW-90B Bench Scale and 680 Indicator					
10	10 × 10 in					
Α	19.56 in	E	9.31 in			
В	10.25 in	F	4.25 in			
С	15.83 in	G	10.25 in			
D	13.31 in					

Note: 1 in = 25.4 mm

172







Standard Features

- Package includes scale with IP67 aluminum environmentally sealed load cell with an indicator and 12-inch column
- Factory calibrated with indicator setup and configured for 5,000 divisions
- Scale includes rubber feet to provide exceptional traction and avoid scratching surfaces along with removable top cover for ease of cleaning
- AC power 100 to 240 VAC
- LCD backlit indicator display for a variety of environments
- Battery backed time and date
- Standard RS-232 serial ports for connecting to a variety of peripherals
- Ethernet TCP/IP comes standard

CW-90B Specifications

Load Cell, NTEP Certified:

IP67 aluminum and environmentally sealed **Scale Construction:**

304 stainless steel

Maximum Overload:

180% to 200% depending on capacity **Overload Protection:**

Five-point, independently adjusted

Scale Frame: AISI304L, straight line finish, Ra= 45 +/- 10

Scale Cover:

AISI304L, straight line finish, Ra= 45 +/- 10 **Cable Length:**

34 in

Compensated Temperature Range:

14 °F to 104 °F (-10 °C to 40 °C) **Approvals:** NTEP 95-072, Class III 5,000 d

Measurement Canada AM-5082 CE

cULus

Warranty: Two-year limited

680 Specifications

Communication Ports:

Two RS-232 (three-wire) RS-485/422 (two-wire or four-wire) Micro USB (device) Ethernet TCP/IP (10/100)

Display:

Seven 0.8-inch tall, seven-segment digits Status Annunciators:

Eight LED annunciators

Keys/Buttons: Flat membrane panel, tactile feel

(18 buttons plus ON/OFF)

Rating/Material: Rating: IP69K (IP66 with RJ45)

Material: AISI 304 Stainless Steel

Approvals: NTEP 19-021

Measurement Canada AM-6121C cULus Listed CE Marked

Warranty:

Two-year limited

RICE LAKE⁴ An ISO 9001:2015 Accredited Company © 2024 Rice Lake Weighing Systems 1/24 Prices and specifications subject to change without notice. Visit ricelake.com for current prices

CW-90XB Bench Scale and 380 Indicator Package



Approvals



CE

CW-90XB with 380 Package

Part #	Capacity	Dimensions (L × W × H)	Est. Weight	Price
208543	5 lb (2.5 kg)	10 × 10 × 4.25 in	24 lb	\$1,952.00
208544	10 lb (5 kg)	10 × 10 × 4.25 in	24 lb	\$1,952.00
208545	25 lb (10 kg)	10 × 10 × 4.25 in	24 lb	\$1,952.00
208546	25 lb (10 kg)	$12 \times 12 \times 4.25$ in	27 lb	\$2,042.00
208547	50 lb (25 kg)	12 × 12 × 4.25 in	27 lb	\$2,042.00
208548	100 lb (50 kg)	12 × 12 × 4.25 in	27 lb	\$2,042.00

Options/Accessories

Part #	Description	Price
206433 [†]	External AC adapter	\$54.00
204258	Real-time clock module	\$127.00

† US plug (NA) - Type A

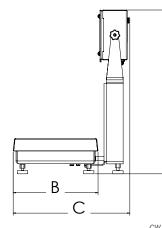
Dimensions

60

CW-90XB Bench Scale and 380 Indicator

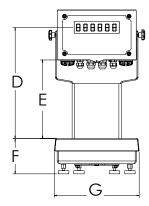
10 × 10 in					
А	19.69 in	Е	9.44 in		
В	10.20 in	F	4.25 in		
С	14.02 in	G	10.20 in		
D	13.36 in				

Note: 1 in = 25.4 mm





Note: 1 in = 25.4 mm



CW-90XB with 380 indicator

Δ

Standard Features

- Package includes scale with IP69K stainless steel hermetically sealed load cell with an indicator and 12-inch column
- Factory calibrated with indicator setup and configured for 5,000 divisions
- · Scale includes rubber feet to provide exceptional traction and avoid scratching surfaces along with a removable top cover for ease of cleaning
- Powered by four alkaline C-cell batteries (not included) or external AC adapter (not included)
- Standard RS-232 serial port for connecting to a variety of peripherals

CW-90XB Specifications

Load Cell, NTEP Certified:

IP69K stainless steel and hermetically sealed

Scale Construction:

304 stainless steel

Maximum Overload:

180% to 200% depending on capacity **Overload Protection:**

Five-point, independently adjusted

Scale Frame:

AISI304L, straight line finish, Ra= 45 +/- 10 Scale Cover:

AISI304L, straight line finish, Ra= 45 +/- 10

Cable Length: 34 in

Compensated Temperature Range: 14 °F to 104 °F (-10 °C to 40 °C)

Approvals:

NTEP 95-072, Class III 5,000 d Measurement Canada AM-5082 Load cell is FM approved

Warranty:

Three-year limited (includes water ingress)

380 Specifications

Power:

Batteries: Four alkaline C-cell

Optional: 115/230 VAC to 12 VDC adapter **Battery Life:**

100 hours on alkaline batteries with one 350 ohm load cell, no backlight

Communication Ports:

One RS-232 (three-wire) One USB 2.0

Display:

Six 1-inch tall, LCD digits

Status Annunciators:

g, lb, t, tn, kg, oz, battery level, PT, LT, gross, zero, unstable, net

Keys/Buttons:

5 tactile buttons

Rating/Material: Enclosure: IP66, 304 Stainless steel

Approvals:

NTEP 21-051 Measurement Canada AM-6184

CE Marked cULus Listed

Warranty:

Two-year limited

BENCH SCALES

www.ricelake.com | Phone: 800-472-6703

CW-90XB Bench Scale and 480/480 Plus Indicator Package



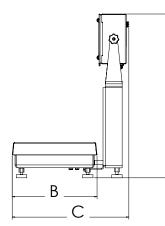
Approvals





CW-90XB Bench Scale and 480/480 Plus Indicator						
10	10 × 10 in					
Α	19.50 in	Е	9.25 in			
В	10.25 in	F	4.25 in			
С	14.53 in	G	10.25 in			
D	13.25 in					

Note: 1 in = 25.4 mm



n = 25.4 mm			
	₽ ₽	- (8886	1
D	E 		5
F			ן ן

G

Е 9.25 in

F

G

4.25 in

12.25 in

CW-90XB with 480 indicator

12 × 12 in

Α

В

С

D 13.25 in

Note: 1 ir

19.50 in

12.25 in

16.53 in

Standard Features

scale

- Package includes scale with IP69K stainless steel hermetically sealed load cell with an indicator and 12-inch column
- Factory calibrated with indicator setup and configured for 5,000 divisions
- Scale includes rubber feet to provide exceptional traction and avoid scratching surfaces along with removable top cover for ease of cleaning
- AC power 100 to 240 VAC
- Numeric keypad (480 plus)
- · Battery backed time and date
- · Standard RS-232 serial ports for connecting to peripherals

CW-90XB Specifications

Load Cell, NTEP Certified:

IP69K stainless steel and hermetically sealed Scale Construction:

- 304 stainless steel
- Maximum Overload:
- 180% to 200% depending on capacity **Overload Protection:**
- Five-point, independently adjusted

Scale Frame:

AISI304L, straight line finish, Ra= 45 +/- 10 Scale Cover:

AISI304L, straight line finish, Ra= 45 +/- 10 Cable Length:

34 in

Compensated Temperature Range:

14 °F to 104 °F (-10 °C to 40 °C) **CW-90XB** Approvals:

NTEP CC 95-072, Class III 5,000 d Measurement Canada AM-5082

Load cell is FM approved Warranty:

Three-year limited (includes water ingress) 480/480 Plus Specifications

Communication Ports: Com 1: RS-232 full duplex Com 2: RS-232 full duplex or 20 mA simplex, continuous Both ports 1200, 2400, 4800, 9600, 19200, 38400 baud seven or eight data bits, even, odd or no parity

Display:

LED display 0.8 in (20 mm), six-digit, seven-segment

Status Annunciators:

Gross, net, center of zero, standstill, lb, kg, tare, preset tare

Keys/Buttons:

Flat membrane panel, embossed keys, tactile feel Rating/Material:

Enclosure: NEMA Type 4X/IP66, heavy-gauge stainless steel

Approvals:

NTEP 12-123 Measurement Canada AM-5892C **CE Marked**

- cULus Listed
- Warranty:

Two-year limited



Ready-n-Weigh Bench Scale System CW-90XB Bench Scale and 480/480 Plus Indicator Package

CW-90XB with 480 Package

Part #	Platform Capacity	Dimensions (L × W × H)	Est. Weight	Price
115 VAC, LED, 1	US Plug-Type B			
201241	5 lb (2.5 kg)	10 × 10 × 4.25 in	24 lb	\$2,212.00
201242	10 lb (5 kg)	10 × 10 × 4.25 in	24 lb	\$2,212.00
201243	25 lb (10 kg)	10 × 10 × 4.25 in	24 lb	\$2,212.00
201244	25 lb (10 kg)	12 × 12 × 4.25 in	27 lb	\$2,302.00
201245	50 lb (25 kg)	12 × 12 × 4.25 in	27 lb	\$2,302.00
201246	100 lb (50 kg)	12 × 12 × 4.25 in	27 lb	\$2,302.00
90-264 VAC, L	ED, Euro Plug-Type E			
201254	5 lb (2.5 kg)	10 × 10 × 4.25 in	24 lb	\$2,212.00
201255	10 lb (5 kg)	10 × 10 × 4.25 in	24 lb	\$2,212.00
201257	25 lb (10 kg)	10 × 10 × 4.25 in	24 lb	\$2,212.00
201258	25 lb (10 kg)	12 × 12 × 4.25 in	27 lb	\$2,302.00
201259	50 lb (25 kg)	12 × 12 × 4.25 in	27 lb	\$2,302.00
201260	100 lb (50 kg)	12 × 12 × 4.25 in	27 lb	\$2,302.00

CW-90XB with 480 Plus Package

Part #	Platform Capacity	Dimensions (L × W × H)	Est. Weight	Price
115 VAC, LE	D, Numeric, US Plug-Type B			
201247	5 lb (2.5 kg)	10 × 10 × 4.25 in	24 lb	\$2,212.00
201248	10 lb (5 kg)	10 × 10 × 4.25 in	24 lb	\$2,212.00
201249	25 lb (10 kg)	10 × 10 × 4.25 in	24 lb	\$2,212.00
201250	25 lb (10 kg)	12 × 12 × 4.25 in	27 lb	\$2,302.00
201251	50 lb (25 kg)	12 × 12 × 4.25 in	27 lb	\$2,302.00
201253	100 lb (50 kg)	12 × 12 × 4.25 in	27 lb	\$2,302.00
90-264 VAC	, LED, Numeric, Euro Plug-Type E			
201261	5 lb (2.5 kg)	10 × 10 × 4.25 in	24 lb	\$2,212.00
201262	10 lb (5 kg)	10 × 10 × 4.25 in	24 lb	\$2,212.00
201263	25 lb (10 kg)	10 × 10 × 4.25 in	24 lb	\$2,212.00
201264	25 lb (10 kg)	12 × 12 × 4.25 in	27 lb	\$2,302.00
201265	50 lb (25 kg)	12 × 12 × 4.25 in	27 lb	\$2,302.00
201266	100 lb (50 kg)	12 × 12 × 4.25 in	27 lb	\$2,302.00

⁺ US plug (NA) - Type B

⁺⁺ Euro Plug - Type E

(0 0)



CW-90XB Bench Scale and 482/482 Plus Indicator Package



Standard Features

- Package includes scale with IP69K stainless steel hermetically sealed load cell with an indicator and 12-inch
- Factory calibrated with indicator setup and configured for 5,000 divisions
- Scale includes rubber feet to provide exceptional traction and avoid scratching surfaces along with removable top cover for ease of cleaning

12 × 12 in

В

С

A 19.50 in

D 13.25 in

12.25 in

16.53 in

Note: 1 in = 25.4 mm

D

F

Е

F

G 12.25 in

888888

G

e

E

Ē 쀻 A

Ū,

9.25 in

4.25 in

- AC power 100 to 240 VAC
- LCD backlit display suitable for a variety of environments
- · Battery backed time and date
- Standard RS-232 serial ports for connecting to a variety of peripherals

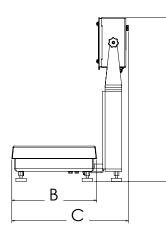
Dimensions

CW-90XB Bench Scale and 482/482 Plus Indicator

10 >	< 1() in
------	------	------

А	19.50 in	Е	9.25 in
В	10.25 in	F	4.25 in
С	14.53 in	G	10.25 in
D	13.25 in		

Note: 1 in = 25.4 mm



CW-90XB with 482 indicator

Specifications

Load Cell, NTEP Certified:

IP69K stainless steel and hermetically sealed Scale Construction:

304 stainless steel

Maximum Overload:

180% to 200% depending on capacity **Overload Protection:**

Five-point, independently adjusted

Scale Frame:

AISI304L, straight line finish, Ra= 45 +/- 10 Scale Cover:

AISI304L, straight line finish, Ra= 45 +/- 10 Cable Length:

34 in

Compensated Temperature Range: 14 °F to 104 °F (-10 °C to 40 °C)

Approvals:

NTEP CC 95-072, Class III 5,000 d Measurement Canada AM-5082 Load cell is FM approved

Warranty:

Three-year limited (includes water ingress)

482/482 Plus Specifications

Communication Ports:

Com 1: RS-232 full duplex

Com 2: RS-232 full duplex or 20 mA simplex, continuous

Both ports 1200, 2400, 4800, 9600, 19200, 38400 baud seven or eight data bits, even, odd or no parity

Display:

LCD backlit display, transmissive/transflective 0.8 in (20 mm), six-digit, seven-segment

Status Annunciators:

Gross, net, center of zero, standstill, lb, kg, tare, preset tare

Keys/Buttons:

Flat membrane panel, embossed keys, tactile feel Ratina/Material:

Enclosure: NEMA Type 4X/IP66, heavy-gauge

stainless steel

Approvals: NTEP 12-123

Measurement Canada AM-5892C

CE Marked

cULus Listed Warrantu:

Two-year limited



Α

CW-90XB with 482 Package

				- •
Part #	Platform Capacity	Dimensions (L × W × H)	Est. Weight	Price
115 VAC, LCD, L	JS Plug-Type B			
201533	5 lb (2.5 kg)	10 × 10 × 4.25 in	24 lb	\$2,342.00
201534	10 lb (5 kg)	10 × 10 × 4.25 in	24 lb	\$2,342.00
201535	25 lb (10 kg)	10 × 10 × 4.25 in	24 lb	\$2,342.00
201536	25 lb (10 kg)	12 × 12 × 4.25 in	27 lb	\$2,432.00
201537	50 lb (25 kg)	12 × 12 × 4.25 in	27 lb	\$2,432.00
201538	100 lb (50 kg)	12 × 12 × 4.25 in	27 lb	\$2,432.00
90-264 VAC, LC	CD, Euro Plug-Type E			
201546	5 lb (2.5 kg)	10 × 10 × 4.25 in	24 lb	\$2,342.00
201547	10 lb (5 kg)	10 × 10 × 4.25 in	24 lb	\$2,342.00
201548	25 lb (10 kg)	10 × 10 × 4.25 in	24 lb	\$2,342.00
201549	25 lb (10 kg)	12 × 12 × 4.25 in	27 lb	\$2,432.00
201550	50 lb (25 kg)	12 × 12 × 4.25 in	27 lb	\$2,432.00
201551	100 lb (50 kg)	12 × 12 × 4.25 in	27 lb	\$2,432.00

CW-90XB with 482 Plus Package

⁺ US plug (NA) - Type B

Part #	Platform Capacity	Dimensions (L × W × H)	Est. Weight	Price
115 VAC, LCD, Numer	ic, US Plug-Type B			
201539	5 lb (2.5 kg)	10 × 10 × 4.25 in	24 lb	\$2,342.00
201541	10 lb (5 kg)	10 × 10 × 4.25 in	24 lb	\$2,342.00
201542	25 lb (10 kg)	10 × 10 × 4.25 in	24 lb	\$2,342.00
201543	25 lb (10 kg)	12 × 12 × 4.25 in	27 lb	\$2,432.00
201544	50 lb (25 kg)	12 × 12 × 4.25 in	27 lb	\$2,432.00
201545	100 lb (50 kg)	12 × 12 × 4.25 in	27 lb	\$2,432.00
90-264 VAC, LCD, Nu	meric, Euro Plug-Type E			
201552	5 lb (2.5 kg)	10 × 10 × 4.25 in	24 lb	\$2,342.00
201553	10lb (5kg)	10 × 10 × 4.25 in	24 lb	\$2,342.00
201554	25 lb (10 kg)	10 × 10 × 4.25 in	24 lb	\$2,342.00
201555	25 lb (10 kg)	12 × 12 × 4.25 in	27 lb	\$2,432.00
201556	50 lb (25 kg)	12 × 12 × 4.25 in	27 lb	\$2,432.00
201557	100 lb (50 kg)	12 × 12 × 4.25 in	27 lb	\$2,432.00

(o o) [#] Euro Plug - Type E



BENCH SCALES

CW-90XB Bench Scale and 680 Indicator Package



Approvals

Canada Approved

Measurement

CW-90XB with 680 Package

Part #	Platform Capacity	Dimensions (L × W × H)	Est. Weight	Price		
115-230 VAC,	115-230 VAC, LED, Numeric, US Plug-Type B					
201409	5 lb (2.5 kg)	10 × 10 × 4.25 in	24 lb	\$2,272.00		
201410	10 lb (5 kg)	10 × 10 × 4.25 in	24 lb	\$2,272.00		
201411	25 lb (10 kg)	10 × 10 × 4.25 in	24 lb	\$2,272.00		
201412	25 lb (10 kg)	12 × 12 × 4.25 in	27 lb	\$2,362.00		
201413	50 lb (25 kg)	12 × 12 × 4.25 in	27 lb	\$2,362.00		
201414	100 lb (50 kg)	12 × 12 × 4.25 in	27 lb	\$2,362.00		
115-230 VAC, I	LED, Numeric, Euro Plug-T	ype E				
201415	5 lb (2.5 kg)	10 × 10 × 4.25 in	24 lb	\$2,272.00		
201416	10 lb (5 kg)	10 × 10 × 4.25 in	24 lb	\$2,272.00		
201417	25 lb (10 kg)	10 × 10 × 4.25 in	24 lb	\$2,272.00		
201418	25 lb (10 kg)	12 × 12 × 4.25 in	27 lb	\$2,362.00		
201419	50 lb (25 kg)	12 × 12 × 4.25 in	27 lb	\$2,362.00		
201420	100 lb (50 kg)	12 × 12 × 4.25 in	27 lb	\$2,362.00		

† US plug (NA) - Type B

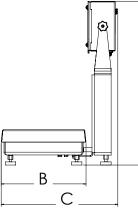
†† Euro Plug - Type E (0 0)

Dimensions

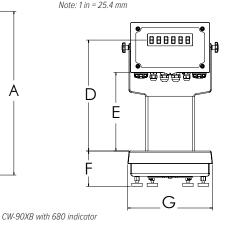
CW	CW-90XB Bench Scale and 680 Indicator						
10	10 × 10 in						
А	19.56 in	E	9.31 in				
В	10.25 in	F	4.25 in				
С	15.83 in	G	10.25 in				
D	13.31 in						

Note: 1 in = 25.4 mm

178



12	× 12 in		
А	19.56 in	E	9.31 in
В	12.25 in	F	4.25 in
С	16.83 in	G	12.25 in
D	13.31 in		



Standard Features

- Package includes scale with IP69K stainless steel hermetically sealed load cell with an indicator and 12-inch column
- Factory calibrated with indicator setup and configured for 5,000 divisions
- Scale includes rubber feet to provide exceptional traction and avoid scratching surfaces along with removable top cover for ease of cleaning
- AC power 100 to 240 VAC
- Full numeric keypad
- · LED display suitable for a variety of environments
- · Battery backed time and date
- Standard RS-232 serial ports for connecting to a varietu of peripherals
- Ethernet TCP/IP

CW-90XB Specifications

Load Cell, NTEP Certified:

IP69K stainless steel and hermetically sealed Scale Construction:

- 304 stainless steel
- Maximum Overload:

180% to 200% depending on capacity

Overload Protection: Five-point, independently adjusted

Scale Frame:

AISI304L, straight line finish, Ra= 45 +/- 10 Scale Cover:

AISI304L, straight line finish, Ra= 45 +/- 10

Cable Length:

34 in

Compensated Temperature Range:

14 °F to 104 °F (-10 °C to 40 °C) Approvals:

NTEP CC 95-072, Class III 5,000 d Measurement Canada AM-5082 Load cell is FM approved

Warranty:

Three-year limited (includes water ingress)

680 Specifications

Communication Ports:

Two RS-232 (three-wire) RS-485/422 (two-wire or four-wire) Micro USB (device)

Ethernet TCP/IP (10/100)

Display:

Seven 0.8-inch tall, seven-segment digits

Status Annunciators: Eight LED annunciators

Keys/Buttons:

- Flat membrane panel, tactile feel (18 buttons plus ON/OFF)
- Rating/Material: Rating: IP69K (IP66 with RJ45)

Material: AISI 304 stainless steel

Approvals: NTEP 19-021

Measurement Canada AM-6121C cULus Listed

CE Marked

- Warranty:
- Two-year limited

Δ

RICE LAKE⁶ An ISO 9001:2015 Accredited Company © 2024 Rice Lake Weighing Systems 1/24 Prices and specifications subject to change without notice. Visit ricelake.com for current prices

BenchMark® MS

Mild Steel Bench Scale



Approvals

APPROVED † Load cell approval # Load cell # Load cell # Load cell # Load cell

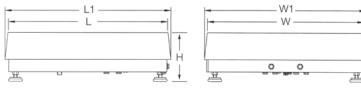
Part Number/Price

Measurement Canada Approved

Part #	Capacity	Platform Dimensions (L × W × H)	Est. Weight	Price
18580 [†]	30 lb (15 kg)	12 × 12 × 4.12 in	20 lb	\$890.00
18582 <i>†</i>	50 lb (25 kg)	12 × 12 × 4.12 in	20 lb	\$890.00
18584 [†]	100 lb (50 kg)	12 × 12 × 4.12 in	20 lb	\$890.00
18586 ^{††}	50 lb (25 kg)	12 × 18 × 4.12 in	37 lb	\$980.00
18588 ^{<i>††</i>}	100 lb (50 kg)	12 × 18 × 4.12 in	37 lb	\$980.00
18590 [†]	50 lb (25 kg)	18 × 18 × 5.25 in	68 lb	\$1,210.00
18592 <i>†</i>	100 lb (50 kg)	18 × 18 × 5.25 in	68 lb	\$1,210.00
18594 [†]	150 lb (75 kg)	18 × 18 × 5.25 in	68 lb	\$1,210.00
18596 [†]	200 lb (100 kg)	18 × 18 × 5.25 in	68 lb	\$1,210.00
18598 [†]	250 lb (125 kg)	18 × 18 × 5.25 in	68 lb	\$1,210.00
18600 [†]	300 lb (150 kg)	18 × 18 × 5.25 in	68 lb	\$1,210.00
18602 [†]	500 lb (250 kg)	18 × 18 × 5.25 in	68 lb	\$1,210.00
18604 ^{<i>††</i>}	1,000 lb (500 kg)	18 × 18 × 5.25 in	68 lb	\$1,210.00
18606 [†]	50 lb (25 kg)	24 × 18 × 5.25 in	78 lb	\$1,335.00
18608 [†]	100 lb (50 kg)	24 × 18 × 5.25 in	78 lb	\$1,335.00
18610 [†]	150 lb (75 kg)	24 × 18 × 5.25 in	78 lb	\$1,335.00
18612 <i>†</i>	200 lb (100 kg)	24 × 18 × 5.25 in	78 lb	\$1,335.00
18614 [†]	250 lb (125 kg	24 × 18 × 5.25 in	78 lb	\$1,335.00
18616 [†]	300 lb (150 kg)	24 × 18 × 5.25 in	78 lb	\$1,335.00
18618 [†]	500 lb (250 kg)	24 × 18 × 5.25 in	78 lb	\$1,335.00
18620 <i>††</i>	1,000 lb (500 kg)	24 × 18 × 5.25 in	78 lb	\$1,335.00
18622 <i>†</i>	100 lb (50 kg)	24 × 24 × 5.25 in	78 lb	\$1,470.00
18624 [†]	150 lb (75 kg)	24 × 24 × 5.25 in	84 lb	\$1,470.00
18626 [†]	200 lb (100 kg)	24 × 24 × 5.25 in	84 lb	\$1,470.00
18628 [†]	250 lb (125 kg)	24 × 24 × 5.25 in	84 lb	\$1,470.00
18630 [†]	300 lb (150 kg)	24 × 24 × 5.25 in	84 lb	\$1,470.00
18632 [†]	500 lb (250 kg)	24 × 24 × 5.25 in	84 lb	\$1,470.00
18634 <i>††</i>	1,000 lb (500 kg)	24 × 24 × 5.25 in	84 lb	\$1,470.00

Options/Accessories

Part #	Description	Catalog Page #
Consult	Scale columns	See page 204
Consult	Ball transfer and roller conveyor scale tops	See page 203
Consult	Mobile scale carts	See page 199 to page 202



Standard Features

- Painted mild steel frame with 304 stainless steel cover
- Base design isolates load cell from overloads and shock loads for added durability
- Specially designed adjustable support feet provide exceptional traction and will not scratch surfaces

Specifications

Load Cell, NTEP Certified:

IP66 aluminum, environmentally sealed **Output Impedance:**

350 ohm

Maximum Overload:

150% to 200% depending on capacity **Overload Protection:**

Five-point, independently adjusted

Scale Frame:

Mild steel powder coated black

Scale Cover:

AISI304L, straight line finish, Ra= 45 +/- 10 **Cable Length:**

10 ft (3 m)

Compensated Temperature Range: 14 °F to 104 °F (-10 °C to 40 °C)

Warranty:

Two-year limited

Approvals:

NTEP 95-072, Class III, 5,000 d Measurement Canada AM-5082

Dimensions

Be	BenchMark MS				
12	× 12 in				
Н	4.12 in	W	12.00 in		
L	12.00 in	W1	12.50 in		
L1	12.50 in				
12	× 18 in				
Н	4.12 in	W	18.00 in		
L	12.00 in	W1	18.50 in		
L1	12.50 in				
18	× 18 in				
Н	5.25 in	W	18.00 in		
L	18.00 in	W1	18.75 in		
L1	18.75 in				
24	× 18 in				
Н	5.25 in	W	18.00 in		
L	24.00 in	W1	18.75 in		
L1	24.75 in				
24	× 24 in				
Н	5.25 in	W	24.00 in		
L	24.00 in	W1	24.75 in		
L1	24.75 in				
Not	e: 1 in = 25 4 mm				

Note: 1 in = 25.4 mm

www.ricelake.com | Phone: 800-472-6703 An ISO 9001:2015 Accredited Company ©2024 Rice Lake Weighing Systems 1/24 Prices and specifications subject to change without notice. Visit ricelake.com for current prices.

BenchMark[®] SS

Stainless Steel Bench Scale



FM

APPROVED

tt Load cell approval

Approvals

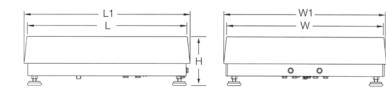


Part Number/Price

Part #	Capacity	Platform Dimensions (L × W × H)	Est. Weight	Price
186222 <i>†</i>	50 lb (25 kg)	12 × 18 × 4.00 in	37 lb	\$1,040.00
186223 <i>†</i>	100 lb (50 kg)	12 × 18 × 4.00 in	37 lb	\$1,040.00
18591 [†]	50 lb (25 kg)	18 × 18 × 5.25 in	68 lb	\$1,440.00
18593 [†]	100 lb (50 kg)	18 × 18 × 5.25 in	68 lb	\$1,440.00
18595 [†]	150 lb (75 kg)	18 × 18 × 5.25 in	68 lb	\$1,440.00
18597 [†]	200 lb (100 kg)	18 × 18 × 5.25 in	68 lb	\$1,440.00
18599 [†]	250 lb (125 kg)	18 × 18 × 5.25 in	68 lb	\$1,440.00
18601 [†]	300 lb (150 kg)	18 × 18 × 5.25 in	68 lb	\$1,440.00
18603 [†]	500 lb (250 kg)	18 × 18 × 5.25 in	68 lb	\$1,440.00
18605 ^{<i>††</i>}	1,000 lb (500 kg)	18 × 18 × 5.25 in	68 lb	\$1,440.00
18607 [†]	50 lb (25 kg)	24 × 18 × 5.25 in	78 lb	\$1,715.00
18609 [†]	100 lb (50 kg)	24 × 18 × 5.25 in	78 lb	\$1,715.00
18611 [†]	150 lb (75 kg)	24 × 18 × 5.25 in	78 lb	\$1,715.00
18613 [†]	200 lb (100 kg)	24 × 18 × 5.25 in	78 lb	\$1,715.00
18615 [†]	250 lb (125 kg)	24 × 18 × 5.25 in	78 lb	\$1,715.00
18617 [†]	300 lb (150 kg)	24 × 18 × 5.25 in	78 lb	\$1,715.00
18619 [†]	500 lb (250 kg)	24 × 18 × 5.25 in	78 lb	\$1,715.00
18621 ^{<i>††</i>}	1,000 lb (500 kg)	24 × 18 × 5.25 in	78 lb	\$1,715.00
18623 [†]	100 lb (50 kg)	24 × 24 × 5.25 in	84 lb	\$2,110.00
18625 [†]	150 lb (75 kg)	24 × 24 × 5.25 in	84 lb	\$2,110.00
18627 [†]	200 lb (100 kg)	24 × 24 × 5.25 in	84 lb	\$2,110.00
18629 †	250 lb (125 kg)	24 × 24 × 5.25 in	84 lb	\$2,110.00
18631 [†]	300 lb (150 kg)	24 × 24 × 5.25 in	84 lb	\$2,110.00
18633 [†]	500 lb (250 kg)	24 × 24 × 5.25 in	84 lb	\$2,110.00
18635 <i>††</i>	1,000 lb (500 kg)	24 × 24 × 5.25 in	84 lb	\$2,110.00

Options/Accessories

Part #	Description	Catalog Page #
Consult	Scale columns	See page 204
Consult	Ball transfer and roller conveyor scale tops	See page 203
Consult	Mobile scale carts	See page 199 to page 202



Standard Features

- 304 stainless steel frame and cover
- Base design isolates load cell from overloads and shock loads for added durability
- Specially designed adjustable support feet provide exceptional traction and will not scratch surfaces

Specifications

Load Cell, NTEP Certified:

IP66 aluminum, environmentally sealed

Output Impedance: 350 ohm

Maximum Overload:

150% to 200% depending on capacity

Overload Protection: Five-point, independently adjusted

Scale Frame:

AISI304L, glass bead blasted for even appearance Scale Cover:

AISI304L, straight line finish, Ra= 45 +/- 10

Cable Length:

10 ft (3 m)

Compensated Temperature Range: 14 °F to 104 °F (-10 °C to 40 °C)

- Warranty: Two-year limited

Approvals:

NTEP CC 95-072, Class III, 5,000 d Measurement Canada AM-5082

Dimensions

Be	BenchMark SS							
12	12 × 18 in							
Н	4.00 in	W	18.00 in					
L	12.00 in	W1	18.50 in					
L1	12.50 in							
18	× 18 in							
Н	5.25 in	W	18.00 in					
L	18.00 in	W1	18.75 in					
L1	18.75 in							
18	× 24 in							
Н	5.25 in	W	18.00 in					
L	24.00 in	W1	18.75 in					
L1	24.75 in							
24	× 24 in							
Н	5.25 in	W	24.00 in					
L	24.00 in	W1	24.75 in					
L1	24.75 in							
Not	e: 1 in = 25 4 mm							

Note: 1 in = 25.4 mm

180 | RICELAKE www.ricelake.com | Phone: 800-472-6703 An ISO 9001:2015 Accredited Company © 2024 Rice Lake Weighing Systems 1/24 Prices and specifications subject to change without notice. Visit ricelake.com for current prices.

BenchMark® HE

Hostile Environment Series Bench Scale





Approvals

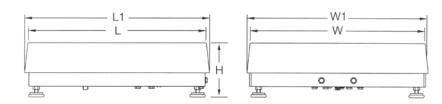


Part Number/Price

Part #	Capacity	Platform Dimensions (L × W × H)	Est. Weight	Price
186897	50 lb (25 kg)	12 × 18 × 4.00 in	37 lb	\$1,480.00
186898	100 lb (50 kg)	12 × 18 × 4.00 in	37 lb	\$1,480.00
86952	50 lb (25 kg)	18 × 18 × 5.25 in	68 lb	\$1,780.00
86953	100 lb (50 kg)	18 × 18 × 5.25 in	68 lb	\$1,780.00
86954	150 lb (75 kg)	18 × 18 × 5.25 in	68 lb	\$1,780.00
86955	200 lb (100 kg)	18 × 18 × 5.25 in	68 lb	\$1,780.00
86956	250 lb (125 kg)	18 × 18 × 5.5 in	68 lb	\$2,130.00
86957	300 lb (150 kg)	18 × 18 × 5.5 in	68 lb	\$2,130.00
86958	500 lb (250 kg)	18 × 18 × 5.5 in	68 lb	\$2,130.00
86959	1,000 lb (500 kg)	18 × 18 × 5.5 in	68 lb	\$2,130.00
86960	50 lb (25 kg)	24 × 18 × 5.5 in	78 lb	\$2,405.00
86961	100 lb (50 kg)	24 × 18 × 5.5 in	78 lb	\$2,405.00
86962	150 lb (75 kg)	24 × 18 × 5.5 in	78 lb	\$2,405.00
86963	200 lb (100 kg)	24 × 18 × 5.5 in	78 lb	\$2,405.00
86964	250 lb (125 kg	24 × 18 × 5.5 in	78 lb	\$2,405.00
86965	300 lb (150 kg)	24 × 18 × 5.5 in	78 lb	\$2,405.00
86966	500 lb (250 kg)	24 × 18 × 5.5 in	78 lb	\$2,405.00
86967	1,000 lb (500 kg)	24 × 18 × 5.5 in	78 lb	\$2,405.00
86968	100 lb (50 kg)	24 × 24 × 5.5 in	84 lb	\$2,800.00
86969	150 lb (75 kg)	24 × 24 × 5.5 in	84 lb	\$2,800.00
86970	200 lb (100 kg)	24 × 24 × 5.5 in	84 lb	\$2,800.00
86971	250 lb (125 kg)	24 × 24 × 5.5 in	84 lb	\$2,800.00
86972	300 lb (150 kg)	24 × 24 × 5.5 in	84 lb	\$2,800.00
86973	500 lb (250 kg)	24 × 24 × 5.5 in	84 lb	\$2,800.00
86974	1,000 lb (500 kg)	24 × 24 × 5.5 in	84 lb	\$2,800.00

Options/Accessories

Part #	Description	Catalog Page #
Consult	Scale columns	See page 204
Consult	Ball transfer and roller conveyor scale tops	See page 203
Consult	Mobile scale carts	See page 199 to page 202



Standard Features

- 304 stainless steel frame and cover
- Base design isolates load cell from overloads and shock loads for added durability
- Specially designed adjustable support feet provide exceptional traction and will not scratch surfaces

Specifications

Load Cell, NTEP Certified:

IP69K stainless steel, hermetically sealed Output Impedance:

1,000 ohm

Maximum Overload:

150% to 200% depending on capacity

Overload Protection:

Five-point, independently adjusted Scale Frame:

AISI304L, glass bead blasted for even appearance

Scale Cover: AISI304L, straight line finish, Ra= 45 +/- 10

Cable Length:

10 ft (3 m)

Compensated Temperature Range: 14 °F to 104 °F (-10 °C to 40 °C)

Warranty:

Three-year limited

(includes water ingress)

Approvals: NTEP CC 95-072, Class III, 5,000 d Measurement Canada AM-5082 Load cell is FM approved

Dimensions

12 × 18 in H 4.00 in W 18.00 in L 12.00 in W1 18.50 in L1 12.50 in W 18.50 in 18 × 18 × 5.25 in W 18.00 in L 18.00 in W1 18.75 in L 18.00 in W1 18.75 in L1 18.75 in H 5.50 in H 5.50 in W 18.00 in L 18.00 in W1 18.75 in L 18.00 in W1 18.75 in L 18.00 in W1 18.75 in L1 18.75 in H 5.50 in H 5.50 in W 18.00 in L 24.00 in W1 18.75 in L1 24.75 in H 24.00 in L1 5.50 in W 24.00 in	Ве	nchMark HE		
L 12.00 in W1 18.50 in L1 12.50 in W1 18.50 in 18 × 18 × 5.25 in W 18.00 in L 18.00 in W1 18.75 in L 18.75 in W 18.00 in L 18.75 in W 18.00 in L 18.75 in W 18.00 in L 18.00 in W1 18.75 in L 18.75 in W 18.00 in L 18.75 in W 18.00 in L 24.00 in W1 18.75 in L 24.75 in W 18.00 in L 24.75 in W 18.00 in L 24.75 in W 18.75 in L 24.75 in	12	× 18 in		
L1 12.50 in Image: style="text-align: center;">Image: style="text-align: style="texty	Н	4.00 in	W	18.00 in
18 × 18 × 5.25 in W 18.00 in H 5.25 in W 18.00 in L 18.00 in W1 18.75 in L1 18.75 in Image: Second Secon	L	12.00 in	W1	18.50 in
H 5.25 in W 18.00 in L 18.00 in W1 18.75 in L1 18.75 in Image: Constraint of the state of the stat	L1	12.50 in		
L 18.00 in W1 18.75 in L1 18.75 in W1 18.75 in 18 × 18 × 5.5 in W1 18.00 in H 5.50 in W1 18.00 in L 18.00 in W1 18.75 in L1 18.75 in H1 18.75 in L1 18.75 in H1 18.75 in L24.00 in W1 18.00 in L1 24.75 in H1 24 × 24 in H1 18.75 in	18	× 18 × 5.25 in		
L1 18.75 in Image: style="text-align: center;">18 × 18 × 5.5 in H 5.50 in W 18.00 in L 18.00 in W1 18.75 in L1 18.75 in Image: style="text-align: center;">18 × 24 in H 5.50 in W 18.00 in L2 24.00 in W1 18.75 in L1 24.75 in Image: style="text-align: center;">24 × 24 in	Н	5.25 in	W	18.00 in
18 × 18 × 5.5 in H 5.50 in W 18.00 in L 18.00 in W1 18.75 in L1 18.75 in N N 18 × 24 in N 18.00 in H 5.50 in W 18.00 in L 24.00 in W1 18.75 in L1 24.75 in N 18.75 in L1 24.75 in N 18.75 in	L	18.00 in	W1	18.75 in
H 5.50 in W 18.00 in L 18.00 in W1 18.75 in L1 18.75 in Image: Constraint of the second sec	L1	18.75 in		
L 18.00 in W1 18.75 in L1 18.75 in 18.75 in 18 × 24 in W 18.00 in H 5.50 in W 18.00 in L 24.00 in W1 18.75 in L1 24.75 in 24 × 24 in	18	× 18 × 5.5 in		
L1 18.75 in 18 × 24 in H 5.50 in W 18.00 in L 24.00 in W1 18.75 in L1 24.75 in 24 × 24 in	Н	5.50 in	W	18.00 in
18 × 24 in H 5.50 in W 18.00 in L 24.00 in W1 18.75 in L1 24.75 in 24 24 × 24 in	L	18.00 in	W1	18.75 in
H 5.50 in W 18.00 in L 24.00 in W1 18.75 in L1 24.75 in 24 × 24 in	L1	18.75 in		
L 24.00 in W1 18.75 in L1 24.75 in 24 × 24 in 24 × 24 in	18	× 24 in		
L1 24.75 in 24 × 24 in	Н	5.50 in	W	18.00 in
24 × 24 in	L	24.00 in	W1	18.75 in
	L1	24.75 in		
H 5.50 in W 24.00 in	24	× 24 in		
	Н	5.50 in	W	24.00 in
L 24.00 in W1 24.75 in	L	24.00 in	W1	24.75 in
L1 24.75 in	L1	24.75 in		

Note: 1 in = 25.4 mm

www.ricelake.com | Phone: 800-472-6703 An ISO 9001:2015 Accredited Company © 2024 Rice Lake Weighing Systems 1/24 Prices and specifications subject to change without notice. Visit ricelake.com for current prices.

BenchMark® HE-X

Hostile Environment Extreme Bench Scale



FM

Standard Features

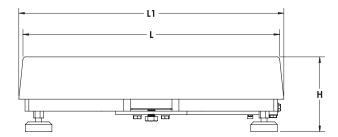
- IP69K stainless steel load cell
- Rugged washdown design, rigid 304 stainless steel frame and cover constructed with continuous welds
- Four adjustable stainless steel support feet
- Meets Sanitary Design Principles
- Meets HACCP requirements

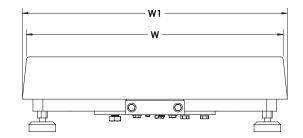
Dimensions

Be	nchMark HE-X				
12	× 12 in			18	×
Н	5.25 in	W	18.00 in	Н	Ī
L	12.00 in	W1	18.50 in	L	
L1	12.50 in			L1	Γ
18	× 18 in			24	,
Н	5.25 in	W	18.00 in	Н	Γ
L	18.00 in	W1	18.75 in	L	Γ
L1	18.75 in			L1	Γ

Н	5.25 in	W	24.00 in
_	18.00 in	W1	24.75 in
_1	18.75 in		
24	× 24 in		
Н	5.25 in	W	24.00 in
	24.00 in	W1	24.75 in
11	24.75 in		

Note: 1 in = 25.4 mm





Specifications

Load Cell, NTEP Certified: IP69K stainless steel, hermetically sealed Output Impedance: 1,000 ohm

Maximum Overload: 150% to 200% depending on capacity

Overload Protection: Five-point, independently adjusted

Scale Frame:

AISI304L, glass bead blasted for even appearance Scale Cover:

AISI304L, straight line finish, Ra= 45 +/- 10 Cable Length:

10 ft (3 m)

Compensated Temperature Range: 14 °F to 104 °F (-10 °C to 40 °C)

Warranty:

Three-year limited (includes water ingress)

Approvals:

Load cell is FM approved

BenchMark® HE-X

Hostile Environment Extreme Bench Scale

Part Number/Price

Part #	Capacity	Platform Dimensions (L × W × H)	Est. Weight	Price
192346	50 lb (25 kg)	12 × 18 × 5.25 in	59 lb	\$2,925.00
192347	100 lb (50 kg)	12 × 18 × 5.25 in	59 lb	\$2,925.00
191455	50 lb (25 kg)	18 × 18 × 5.25 in	73 lb	\$3,100.00
191456	100 lb (50 kg)	18 × 18 × 5.25 in	73 lb	\$3,100.00
191457	150 lb (75 kg)	18 × 18 × 5.25 in	73 lb	\$3,100.00
191458	200 lb (100 kg)	18 × 18 × 5.25 in	73 lb	\$3,100.00
191459	250 lb (125 kg)	18 × 18 × 5.25 in	73 lb	\$3,100.00
191460	300 lb (150 kg)	18 × 18 × 5.25 in	73 lb	\$3,100.00
191461	500 lb (250 kg)	18 × 18 × 5.25 in	73 lb	\$3,100.00
191462	1,000 lb (500 kg)	18 × 18 × 5.25 in	73 lb	\$3,100.00
191467	50 lb (25 kg)	18 × 24 × 5.25 in	90 lb	\$3,345.00
191469	100 lb (50 kg)	18 × 24 × 5.25 in	90 lb	\$3,345.00
191470	150 lb (75 kg)	18 × 24 × 5.25 in	90 lb	\$3,345.00
191472	200 lb (100 kg)	18 × 24 × 5.25 in	90 lb	\$3,345.00
191473	250 lb (125 kg)	18 × 24 × 5.25 in	90 lb	\$3,345.00
191474	300 lb (150 kg)	18 × 24 × 5.25 in	90 lb	\$3,345.00
191475	500 lb (250 kg)	18 × 24 × 5.25 in	90 lb	\$3,345.00
191476	1,000 lb (500 kg)	18 × 24 × 5.25 in	90 lb	\$3,345.00
191479	100 lb (50 kg)	24 × 24 × 5.25 in	122lb	\$3,600.00
191480	150 lb (75 kg)	24 × 24 × 5.25 in	122 lb	\$3,600.00
191481	200 lb (100 kg)	24 × 24 × 5.25 in	122lb	\$3,600.00
191482	250 lb (125 kg)	24 × 24 × 5.25 in	122 lb	\$3,600.00
191483	300 lb (150 kg)	24 × 24 × 5.25 in	122 lb	\$3,600.00
191485	500 lb (250 kg)	24 × 24 × 5.25 in	122lb	\$3,600.00
191486	1,000 lb (500 kg)	24 × 24 × 5.25 in	122 lb	\$3,600.00

Options/Accessories

Part #	Description	Catalog Page #
Consult	Scale columns	See page 204
Consult	Ball transfer and roller conveyor scale tops	See page 203
Consult	Mobile scale carts	See page 199 to page 202

BenchMark[®] LP

Low-Profile Bench Scale



Approvals



Part Number/Price

Part #	Capacity	Platform Dimensions L × W × H1 (H2)	Est. Weight	Price
97662	100 lb (50 kg)	18 × 18 × 2.63 in (1.67 in*)	75 lb	\$1,385.00
97663	250 lb (125 kg)	18 × 18 × 2.50 in (1.74 in*)	85 lb	\$1,415.00
97664	500 lb (250 kg)	18 × 18 × 2.69 in (1.93 in*)	85 lb	\$1,450.00
97665	100 lb (50 kg)	24 × 24 × 2.66 in (1.69 in*)	85 lb	\$1,655.00
97666	250 lb (125 kg)	24 × 24 × 2.83 in (2.07 in*)	100 lb	\$1,680.00
97667	500 lb (250 kg)	24 × 24 × 3.02 in (2.26 in*)	100 lb	\$1,715.00
97668	500 lb (250 kg)	30 × 30 × 3.02 in (2.26 in*)	150 lb	\$1,975.00
97669**	1,000 lb (500 kg)	30 × 30 × 3.47 in (2.70 in*)	190 lb	\$2,040.00
97670	500 lb (250 kg)	36 × 36 × 3.02 in (2.26 in*)	175 lb	\$2,590.00
97671**	1,000 lb (500 kg)	36 × 36 × 3.47 in (2.70 in*)	175 lb	\$2,650.00

*Height without adjustable leveling feet

** Non-NTEP or Measurement Canada Approved

Options/Accessories

Part #	Description	Price
208904	20 ft cable with DB-9 connector for connecting to Tracer AV2	\$50.00





Dimensions

Be	BenchMark LP			
PN	97662			
H1	2.63 in	L	18.00 in	
H2	1.67 in	W	18.00 in	
PN	97663			
H1	2.50 in	L	18.00 in	
H2	1.74 in	W	18.00 in	
PN	97664			
114	2 (0):-		10.001	
HI	2.69 in	L	18.00 in	
	2.69 m 1.93 in	L W	18.00 in 18.00 in	
H2		-		
H2	1.93 in	-		
H2 PN H1	1.93 in 97665	W	18.00 in	

PN	97666		
H1	2.83 in	L	24.00 in
H2	2.07 in	W	24.00 in
PN	97667		
H1	3.02 in	L	24.00 in
H2	2.26 in	W	24.00 in
PN	97668		
H1	3.02 in	L	30.00 in
H2	2.26 in	W	30.00 in
PN	97669		
H1	3.47 in	L	30.00 in
H2	2.70 in	W	30.00 in
Note	e: 1 in = 25.4 mm		

PN 97670 H1 3.02 in L 36.00 in H2 2.26 in 36.00 in W PN 97671 H1 3.47 in 36.00 in L H2 2.70 in W 36.00 in Note: 1 in = 25.4 mm

Standard Features

- · Mild steel base construction
- 304 stainless steel cover
- ABS junction box
- Four planar beam load cells
- Adjustable leveling feet
- 20 ft of EL147 load cell cable
- · Holes in lower frame for mounting scale without adjustable leveling feet

Specifications

Load Cell, Rated Output:

IP65 aluminum, 1.0 mV/V ±10%

End Load Capacity:

60% of full scale capacity

Cable Length: 20 ft (6.1 m) for connecting junction box to indicator

Scale Frame:

Mild steel powder coated black

Scale Cover:

AISI304L, straight line finish, Ra= 45 +/- 10 Warranty:

Two-year limited

Approvals:

NTEP CC 08-017, Class III 5,000 d (except 1,000 lb capacity) Measurement Canada AM 5660 (except 500 kg capacity)

RICE LAKE⁶ An ISO 9001:2015 Accredited Company © 2024 Rice Lake Weighing Systems 1/24 Prices and specifications subject to change without notice. Visit ricelake.com for current prices.

BenchMark® HD Heavy-Duty Bench Scale





Part Number/Price

Measuremen

Canada

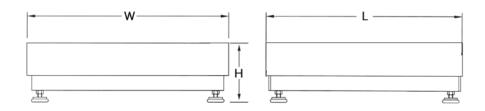
Approved

FM

Part #	Capacity	Platform Dimensions (L × W × H)	Est. Weight	Price
93414	250 lb (125 kg)	30 × 30 × 8.75 in	300 lb	\$2,125.00
93415	500 lb (225 kg)	30 × 30 × 8.75 in	300 lb	\$2,125.00
93416	250 lb (125 kg)	36 × 36 × 8.75 in	330 lb	\$2,575.00
93417	500 lb (225 kg)	36 × 36 × 8.75 in	330 lb	\$2,575.00

Dimensions

Ве	BenchMark HD					
30	× 30 in					
Н	8.75 in	W	30.00 in			
L	L 30.00 in					
36	× 36 in					
Н	8.75 in	W	36.00 in			
L	L 36.00 in					
Not	Note: 1 in = 25.4 mm					



Standard Features

- Heavy-duty designed mild steel base construction with 304 stainless steel cover
- Polyurethane rubber leveling feet with stainless steel stems

Specifications

Load Cell, NTEP Certified: IP67 aluminum, environmentally sealed

Output Impedance:

350 ohm Maximum Overload:

200%

Overload Protection: Five-point, independently adjusted

Scale Frame:

Mild steel powder coated black

Scale Cover: AISI304L, straight line finish, Ra= 45 +/- 10

Cable Length:

10 ft (3 m)

Compensated Temperature Range: 14 °F to 104 °F (-10 °C to 40 °C)

Warranty:

Two-year limited

Approvals:

NTEP CC 06-010, Class III 5,000 d Measurement Canada AM-5625 Load cell is cFMus approved

BenchMark® HD-1 Aviation

Heavy Duty Bench Scale



📶 Ideal for aviation weighing.

A complete system can be sold with the Tracer® AV2. Reference Aviation section for specifications.

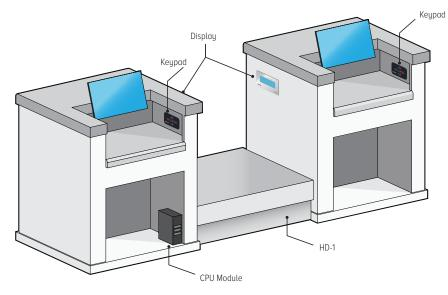
Approvals



Part Number/Price

Part #	Capacity	Platform Dimensions	Price
Consult	500 lb (225 kg)	W × D × 12 in	Consult

Note: Maximum size is up to 36in × 36in, height is always 12in $W \times D$ supplied by customer



Baggage weighing system with Benchmark HD-1 and Tracer AV2Dual LCD Panel Mount Display, Dual keypad

Standard Features

- Heavy-duty scale designed mild steel base construction with 304 stainless steel cover
- Polyurethane rubber leveling feet with stainless steel stems
- Load cell comes standard with DB-9 connector for connecting to Tracer AV2
- Front and back kick plates

Specifications

Load Cell, NTEP Certified:

IP67 aluminum, environmentally sealed **Output Impedance:**

350 ohm

Maximum Overload:

200%

Overload Protection: Five-point, independently adjusted

Cable Length:

10 ft (3 m)

Compensated Temperature Range: 14 °F to 104 °F (-10 °C to 40 °C)

Warranty:

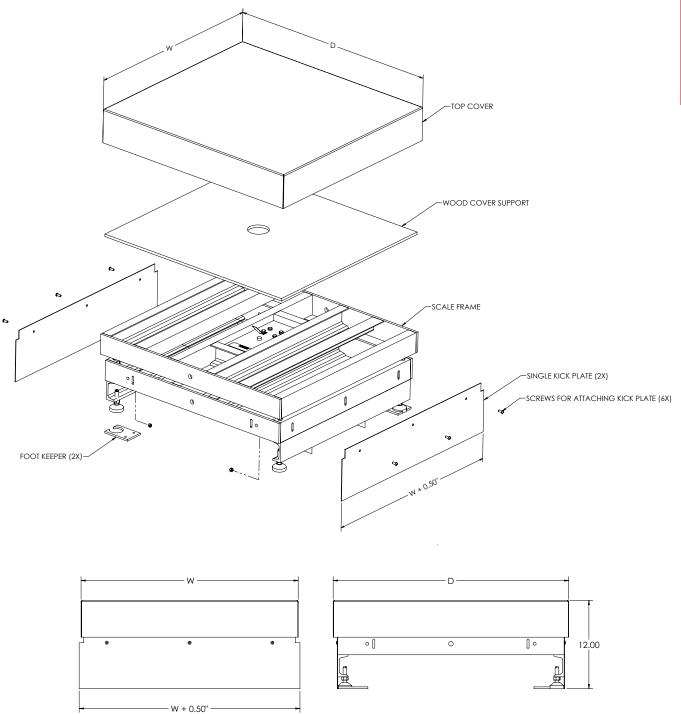
Two-year limited

Approvals: NTEP CC 06-010, Class III 5,000 d Measurement Canada AM-5625

Load cell is cFMus approved


BenchMark® HD-1 Aviation

Heavy Duty Bench Scale



BenchMark® HD-2 Aviation

Heavy Duty Bench Scale

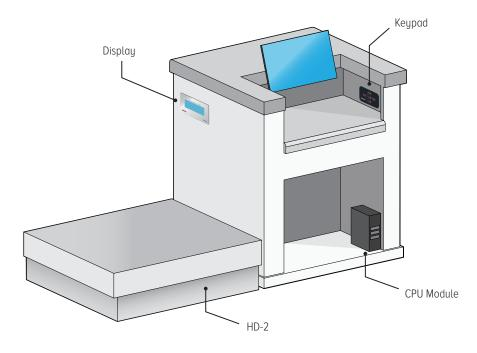


Approvals

Measurement Canada Approved	E FM US APPROVED
	Canada

Part Number/Price

Part #	Capacity	Platform Dimensions	Price
Consult	500 lb (225 kg)	W × D × 12 in	Consult
Note: Maximu	m size is up to 36in × 36in, he	ight is always 12inW × D supplied by customer.	



Baggage weighing system with Benchmark HD-2 and Tracer AV2Single LCD Panel Mount Display, Single keypad

Standard Features

- Heavy-duty scale designed mild steel base construction with 304 stainless steel cover
- Polyurethane rubber leveling feet with stainless steel stems
- Load cell comes standard with DB-9 connector for connecting to Tracer AV2
- Three-sided kick plate

Specifications

Load Cell, NTEP Certified:

IP67 aluminum, environmentally sealed **Output Impedance:**

350 ohm

Maximum Overload:

200%

Overload Protection: Five-point, independently adjusted

Cable Length:

10 ft (3 m)

Compensated Temperature Range: 14 °F to 104 °F (-10 °C to 40 °C)

Warranty:

Two-year limited

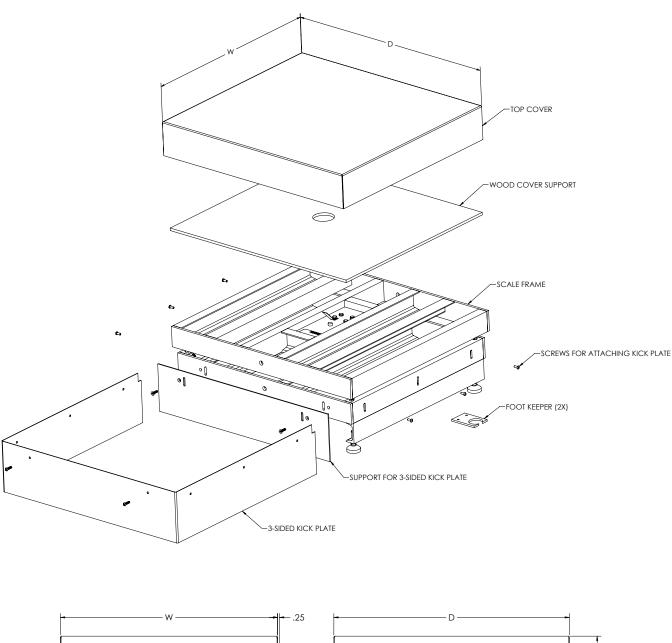
Approvals: NTEP CC 06-010, Class III 5,000 d Measurement Canada AM-5625 Load cell is cFMus approved



BenchMark® HD-2 Aviation

Heavy Duty Bench Scale










BenchMark® HD-3 Aviation

Heavy Duty Bench Scale



Approvals



Part Number/Price

Part #	Capacity	Platform Dimensions	Price		
Consult	500 lb (225 kg)	$W \times D \times 12$ in	Consult		
	Note: Maximum size is up to 36in × 36in, height is always 12in W × D supplied by customer.				

beind the second second

Baggage weighing system with Benchmark HD-3 and Tracer AV2Single LCD Panel Mount Display, Single keypad

Standard Features

- Two heavy-duty scales designed mild steel base construction with 304 stainless steel cover
- Polyurethane rubber leveling feet with stainless steel stems
- Load cell comes standard with DB-9 connector for connecting to Tracer AV2
- Front and back kick plates for two side-by-side scales

Specifications

Load Cell, NTEP Certified:

IP67 aluminum, environmentally sealed

Output Impedance: 350 ohm

Maximum Overload: 200%

Overload Protection:

Five-point, independently adjusted

Cable Length:

10 ft (3 m)

Compensated Temperature Range: 14 °F to 104 °F (-10 °C to 40 °C)

Warranty:

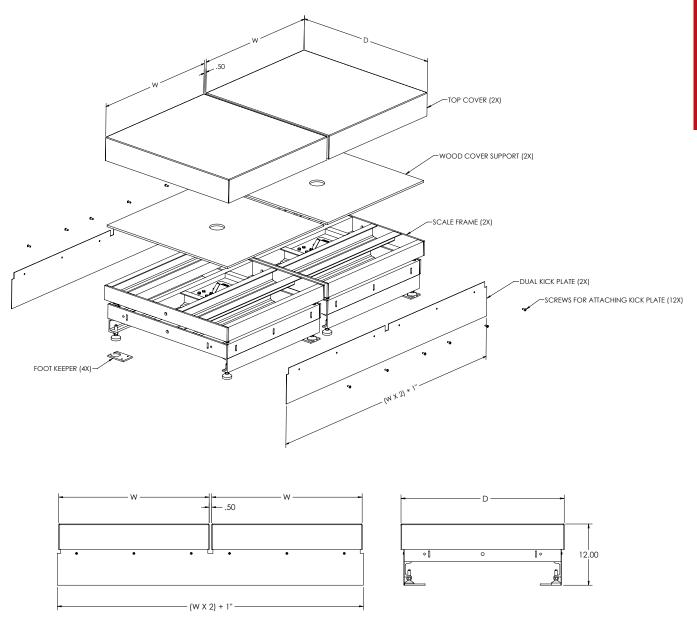
Two-year limited

Approvals:

NTEP CC 06-010, Class III 5,000 d Measurement Canada AM-5625 Load cell is cFMus approved

BenchMark® HD-3 Aviation

Heavy Duty Bench Scale





BenchMark® HDP

Portable Heavy-Duty Bench Scale



Approvals



Part Number/Price

Part #	Capacity	Platform Dimensions	Est. Weight	Price
Wheel Model				
97072	250 lb (125 kg)	24 × 24 × 8.75 in	275 lb	\$2,495.00
97073	500 lb (225 kg)	24 × 24 × 8.75 in	275 lb	\$2,495.00
Caster Model				
97074	250 lb (125 kg)	24 × 24 × 9.31 in	290 lb	\$2,495.00
97075	500 lb (225 kg)	24 × 24 × 9.31 in	290 lb	\$2,495.00

Standard Features

- Mild steel base construction
- 304 stainless steel cover
- · Indicator stand for mounting

480/482 Legend[®] Series or 380 Synergy Wheel model

- Polyurethane rubber leveling feet with stainless steel stems
- 8-inch diameter preformed rubber wheels
 with ball bearings

Caster model

• 3 1/2 in diameter preformed rubber casters, two fixed, two swivel with lock

Specifications

Load Cell, NTEP Certified:

IP67 aluminum, environmentally sealed **Output Impedance:**

350 ohm

- Maximum Overload: 200%
- **Overload Protection:**

Five-point, independently adjusted

- Scale Frame: Mild steel powder-coated black
- Scale Cover:

AISI304L, straight line finish, Ra= 45 =/- 10 Cable Length: 10 ft (3 m)

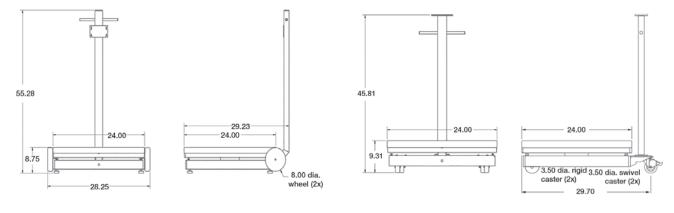
Compensated Temperature Range:

14 °F to 104 °F (-10 °C to 40 °C)

Warranty: Two-year limited

Approvals:

NTEP CC 06-010, Class III 5,000 d Measurement Canada AM-5625



Wheel Model

Caster Model

Ishida iPC Series

Portable Bench Scale



Approvals



Part Number/Price

Part #	Capacity	Platform Dimensions	Est. Weight	Price
Single Disp	olay			
75466	100 oz	9.1 × 7.8 in	6 lb	\$295.00
Single Disp	lay, Multi-ranging			
75454	6 lb (3 kg)	9.1 × 7.8 in	6 lb	\$295.00
75455	15 lb (6 kg)	9.1 × 7.8 in	6 lb	\$295.00
75457	30 lb (15 kg)	11 × 11.5 in	8 lb	\$295.00
75458	60 lb (30 kg)	11 × 11.5 in	8 lb	\$295.00

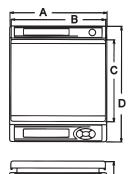
Options/Accessories

Price
\$29.00
\$29.00
\$30.00
_

Dimensions

Ishid	Ishida iPC Series					
Α	9.30 in	F	11.30 in			
В	9.10 in	G	11.00 in			
С	7.80 in	Н	11.50 in			
D	11.10 in	1	14.30 in			
E	3.90 in	J	4.00 in			

Note: 1 in = 25.4 mm



iPC 9.1" x 7.8" platter

 (\mathbf{G})

E



G 0

iPC 11" x 11.5" platter

Standard Features

- Six-digit liquid crystal display (LCD)
- Powered by two D cell batteries (up to 500 hours of operation)
- · Auto power-off function
- · Low battery indicator
- · Overload stops
- Batteries and AC adapter not included

Specifications

Display: Six-digit (seven-segment), LCD Character height: 1 in (25.4 mm)

Keyboard:

Zero, tare, on/off, unit (lb/kg) NOTE: oz version only displays weight in oz

Power:

Two dry cell D type batteries* (up to 500 hours) or AC adapter

Auto power-off function (can be set to 60 min., 20 min., or off)

Operational Temperature: 23 °F to 104 °F (-5 °C to 40 °C)

Divisions (Auto Ranging): 100 oz 0.05 oz: 0 to 50 oz 0.1 oz: 50 to 100 oz 6 lb 0.002 lb: 0 to 3 lb 0.005 lb: 3 to 6 lb 15 lb 0.005 lb: 0 to 6 lb 0.01 lb: 6 to 15 lb 30 lb 0.01 lb: 0 to 15 lb 0.02 lb: 15 to 30 lb 60 lb 0.02 lb: 0 to 30 lb 0.05 lb: 30 to 60 lb Platter Size:

100 oz (3 kg): 9.1 × 7.8 in 6 lb (3 kg): 9.1 × 7.8 in 15 lb (6 kg): 9.1 × 7.8 in 30 lb (15 kg): 11 × 11.5 in 60 lb (30 kg): 11 × 11.5 in

Warranty:

One-year limited Approvals:

NTEP Certified CC 02-139, Class III

0 to 30 lb 1,500 d; 60 lb 1,200 d; 0 to 100 oz 1000 d UI listed

н



Versa-portion®

Compact Scale



Approvals



Measurement Canada Approved

Part Number/Price

Part #	Description	Capacity	Est. Weight	Price
115125	RLP-6S	6.00 × 0.002 lb	15 lb (6.3 kg)	\$450.00
115128	RLP-15S	15.00 × 0.005 lb	15 lb (6.3 kg)	\$450.00
115129	RLP-30S	30.00 × 0.01 lb	15 lb (6.3 kg)	\$450.00
115130	RLP-60S	60.00 × 0.02 lb	15 lb (6.3 kg)	\$450.00

Options/Accessories

Part #	Description	Price
108516	Rechargeable battery	\$50.00
108518	AC adapter 110-230 VAC, U.S. plug	\$50.00
129953	AC adapter, 110-230 VAC, Euro plug	\$55.00
115519	Additional operator guide	\$10.00

Standard Features

- · Compact and easy to use
- · IP68 water and dust resistant
- Stainless steel finish
- Removable weigh pan for quick
- and easy cleaning
- LED display
- AC adapter included
- Legal for Trade
- HACCP compliant

Options

• Rechargeable battery

Specifications

Display:

LED, six-digit

Capacity:

Pound	Gram	Ounce
6.0 × 0.002 lb	3,000 × 1 g	60.0 × 0.02 oz
15.0 × 0.005 lb	6,000 × 2 g	150.0 × 0.05 oz
30.0 × 0.01 lb	15,000 × 5 g	300.0 × 0.1 oz
60.0 × 0.02 lb	30,000 × 10 g	600.0 × 0.2 oz

Display Indicators:

Ounces, grams, pounds, net, center of zero, battery usage

Keyboard:

Rezero, Tare, On/Off, Unit

Resolution: Internal: 90,000 count

Display: 3,000

Operating Humidity: 15 to 85% RH

Operating Temperature:

14 °F to 104 °F (-10 °C to 40 °C)

Power Consumption:

18 W when using DC power, 3 W when using rechargeable battery Battery life: 60 hours of continuous usage

Power Source:

AC 117/100 V, 240/230/220 V DC 12 V/1.5A, DC 6 V 5Ah optional rechargeable battery

Calibration:

RLP-S: Grams

Overall Dimensions: $(L \times W \times H)$

11.4 × 9.9 × 5.3 in (290 × 252 × 135 mm)

Package Size:

(L × W × H) 14.8 × 13.3 × 9.6 in (377 × 337 × 245 mm)

Platter Size:

9.3 × 7.8 in (237 × 198.0 mm)

Approximate Weight: 15 lb (6.3 kg)

Warranty:

One-year limited

Approvals: NTEP CC 10-068, Class III 3,000 d Measurement Canada AM-5794

BenchPro[™] BP-P

Postal Bench Scale



Standard Features

- · Simple operation, easy to set up
- Large six-digit backlight LCD display with 1- inch (29 mm) characters protected by heavy-duty tempered glass
- Powered USB HID point of sale interface kg model only
- Nine-pin RS-232 interface for use with SMA and NCI protocols
- Four AA alkaline battery operation for portability
- Gravitational compensation allows for adjustment of factory calibration to meet your local gravity setting, non-approved

Approvals




Part Number/Price

Part #	Platform Capacity	Dimensions	Est. Weight	Price
187832	35 kg triple range	12 × 14 in	18 lb	\$625.00
195741	35 kg triple interval	12 × 14 in	18 lb	\$625.00
192361	70 lb dual range	12 × 14 in	18 lb	\$625.00
195742	70 lb dual interval	12 × 14 in	18 lb	\$625.00

Options/Accessories

Part #	Description	Est. Weight	Price
174783	Column bracket and post (12 × 14 scale only)	2lb	\$50.00
180901	Second customer display, BenchPro BP-P no keyboard with 68 in cable	4 lb	\$72.00
174784	Second remote operator display, BenchPro BP-P with 68 in cable	4 lb	\$88.00
183103	16 in (H) tabletop display post for use with second display, customer or remote operator	4 lb	\$215.00
178501	USB RS-232 serial adapter 3.28 ft cable	1 lb	\$60.00

Dimensions



BP-P shown with 183103 and 180901

Specifications

Power:

In-line power supply (included) Input: 100 to 240 VAC, +10% -15%, 3-wire w/ground Terminated with standard USA 3-prong plug Output: 12 V at 0.1 Amps DC minimum Frequency: 50/60 Hz +/-3 Hz, standard Power supply approvals: UL, CE, EN, CUL

Battery Type:

Four AA alkaline batteries, 6 V. with low battery indication at 4.3 volts

Battery Life:

50 to 250 hrs depending on backlight and auto-shutdown settings

Resolution:

Internal: 500,000 counts

USB HID:

USB 2.0 full speed; Vendor ID: 1C19; Product ID: 0002

Divisions (multi-range):

kg triple range: 0 to 5 kg × 0.001 kg 0 to 10 kg × 0.002 kg 0 to 35 kg × 0.01 kg lb/oz dual range:

0 to 7 lb × 0.05 oz 0 to 70 lb × 0.2 oz

Divisions (Multi-Interval):

Kg triple interval: 0 to 5 kg × 0.001 kg 5 to 10 kg × 0.002 kg

10 to 35 kg × 0.01 kg **Lb/oz dual interval:** 0 to 7 lb × 0.05 oz

7 to 70 lb × 0.2 oz

Material:

Display: ABS plastic housing Scale base: Die-cast aluminum load bridge and base housing

with stainless steel weight platter **Dynamic Response:**

Response time for stable weight:

0 to 1,000d, 1,000 ms, maximum mean average 1,000d +, 1,500 ms, maximum mean average

Overload Protection:

Corner & center overload protection Displau:

Large six-digit backlight LCD display with 1-inch (29 mm) Characters protected by heavy-duty tempered glass

Annunciators:

(Ċ)

Six: Zero, gross/brutto, net, W1/W2/W3 multi-range Keys/Buttons:

Three: Units, on/off, F1

(Tare is not applicable) Minimum key press life of 500,000 cycles

RS-232 Cable (Included):

10 ft DB 9-pin male to female, straight pass-through USB Cable (Included):

46 in (1,168 mm) A/B type USB cable

Warranty:

Two-year limited

Approvals:

NTEP CC 17-002 Canada Weights and Measures: AM - 6050 CE Marked

www.ricelake.com | Phone: 800-472-6703 An ISO 9001:2015 Accredited Company ©2024 Rice Lake Weighing Systems 1/24 Prices and specifications subject to change without notice. Visit ricelake.com for cr

Shown with 174783

BenchPro[™] BP-S

Shipping Bench Scale



Approvals

BENCH SCALES



Part Number/Price

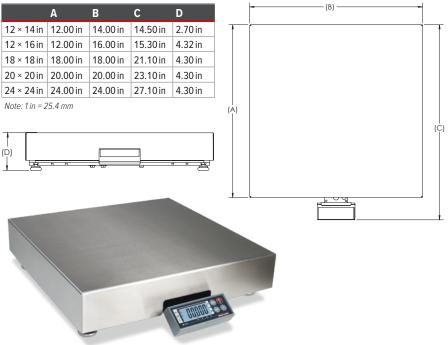
Part #	Platform Capacity	Dimensions	Est. Weight	Price
174879 *	150 × 0.05 lb (75 × 0.02 kg)	12 × 14 in	17 lb	\$625.00
182993	150 × 0.05 lb (75 × 0.02 kg)	12 × 16 in	31 lb	\$1,135.00
182391	100 × 0.02 lb (50 × 0.01 kg)	18 × 18 in	63 lb	\$1,490.00
182378	150 × 0.05 lb (75 × 0.02 kg)	18 × 18 in	63 lb	\$1,490.00
182382	300 × 0.1 lb (150 × 0.05 kg)	18 × 18 in	63 lb	\$1,490.00
182395	300 × 0.1 lb (150 × 0.05 kg)	20 × 20 in	76 lb	\$1,670.00
182399	300 × 0.1 lb (150 × 0.05 kg)	24 × 24 in	131 lb	\$1,840.00

* Battery or DC power

Options/Accessories

Part #	Description	Est. Weight	Price
174783	Column bracket and post (12 × 14 scale only)	2 lb	\$50.00
180901	Second customer display, BenchPro BP-S no keyboard with 68 in cable	4 lb	\$72.00
174784	Second remote operator display, BenchPro BP-S with 68 in cable	4 lb	\$88.00
183103	16 in (H) tabletop display post for use with second display, customer or remote operator	4 lb	\$215.00
178501	USB RS-232 serial adapter	1 lb	\$60.00

Dimensions



Standard Features

- Simple operation, easy to set up
- Large six-digit backlight LCD display with 1-inch (29 mm) characters protected by heavy-duty tempered glass
- Powered USB HID point of sale interface
- Nine-pin RS-232 interface for use with SMA and NCI protocols
- Four AA alkaline battery operation for portability
- Gravitational compensation allows for adjustment of factory calibration to meet your local gravity setting, non-approved
- Compatible with FedEx Ship Manager® and UPS Worldship®

Specifications

Power:

- In-line power supply (included) Input: 100 to 240 VAC, +10% -15%, 3-wire w/ground Terminated with standard USA 3-prong plug
- Battery: (12 × 14 in scale only) Four AA alkaline batteries,
- 6 V, with low battery indication at 4.3 volts
- **Power Consumption:**
- 12 V at 0.1 Amps DC minimum
- Frquency:
- 50/60 Hz +/-3 Hz, standard
- Battery Life:
- 50 to 250 hrs depending on backlight and autoshutdown settings
- **Resolution:**
- Internal: 500,000 counts

USB HID:

USB 2.0 full speed; Vendor ID: 1C19; Product ID: 0002

RS-232 Cable (Included):

- 10 ft DB 9-pin male to female, straight pass-through
- USB Cable (Included): 46 in (1,168 mm) A/B type USB cable

Dynamic Response:

Response time for stable weight:

0 to 1,000d, 1,000 ms, maximum mean average 1,000d +, 1,500 ms, maximum mean average

Overload Protection:

Corner & center overload protection

Annunciators:

Six: zero, gross/brutto, net, W1/W2/W3 multi-range

Display:

Large six-digit backlight LCD display with 1-inch (29 mm)

Characters protected by heavy-duty tempered glass

Keys/Buttons:

Four: Units, tare, on/off, F1

Minimum key press life of 500,000 cycles

Material:

Display: ABS plastic housing

Scale base: Powder coat painted mild steel base plate and load bridge with stainless steel weight platter

BP- \tilde{S} 12 × 14 in: Die-cast aluminum load bridge and base housing with stainless steel weight platter

Warranty:

Two-year limited

Approvals:

NTEP CC 17-002 Canada Weights and Measures: AM-6050 CE Marked

RICE LAKE⁶ An ISO 9001:2015 Accredited Company © 2024 Rice Lake Weighing Systems 1/24 Prices and specifications subject to change without notice. Visit ricelake.com for current prices



Measuremen Canada Approved

Part Number/Price

Part #	Capacity	Dimensions	Est. Weight	Price
182995	150 × 0.05 lb (75 × 0.02 kg)	12 × 16 in	37 lb	\$1,365.00
182393	100 × 0.02 lb (50 × 0.01 kg)	18 × 18 in	73 lb	\$1,835.00
182380	150 × 0.05 lb (75 × 0.02 kg)	18 × 18 in	73 lb	\$1,835.00
182384	300 × 0.1 lb (150 × 0.05 kg)	18 × 18 in	73 lb	\$1,835.00
182397	300 × 0.1 lb (150 × 0.05 kg)	20 × 20 in	88 lb	\$2,035.00
182401	300 × 0.1 lb (150 × 0.05 kg)	24 × 24 in	131 lb	\$2,240.00

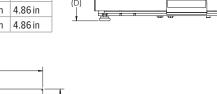
Options/Accessories

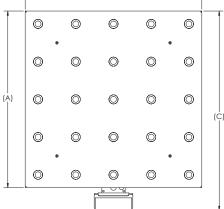
Part #	Description	Est. Weight	Price
180901	Second customer display, BenchPro BP-SB no keyboard with 68 in cable	4lb	\$72.00
174784	Second remote operator display, BenchPro BP-SB with 68 in cable	4lb	\$88.00
183103	16 in (H) tabletop display post for use with second display, customer or remote operator	4 lb	\$215.00
178501	USB RS-232 serial adapter	1 lb	\$60.00

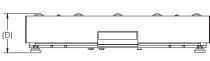
Dimensions

	Α	В	С	D
12 × 16 in	12.00 in	16.00 in	15.30 in	4.32 in
18 × 18 in	18.00 in	18.00 in	21.10 in	4.86 in
20 × 20 in	20.00 in	20.00 in	23.10 in	4.86 in
24 × 24 in	24.00 in	24.00 in	27.10 in	4.86 in
Note: 1 in = 2	5.4 mm			

(B)







Standard Features

- · Simple operation, easy to set up
- Large six-digit backlight LCD display with 1-inch (29 mm) characters protected by heavy-duty tempered glass

BenchPro[™] BP-SB

• Powered USB HID point of sale interface

Shipping Bench Scale with Ball Top Shroud

- Nine-pin RS-232 interface for use with SMA and NCI protocols
- Four AA alkaline battery operation for portability
- Gravitational compensation allows for adjustment of factory calibration to meet your local gravity setting, non-approved
- Compatible with FedEx Ship Manager[®] and UPS Worldship[®]

Specifications

Power:

In-line power supply (included)

Input: 100 to 240 VAC, +10% -15%, 3-wire w/ground Terminated with standard USA 3-prong plug Output: 12 V at 0.1 Amps DC minimum Frequency: 50/60 Hz +/-3 Hz, standard

Approvals: UL, CE, EN, CUL

Resolution:

Internal: 500,000 counts

USB HID:

USB 2.0 full speed; Vendor ID: 1C19; Product ID: 0002

RS-232 Cable (Included):

10 ft DB 9-pin male to female, straight pass-through USB Cable (Included):

46 in (1,168 mm) A/B type USB cable

Dynamic Response:

Response time for stable weight: 0 to 1,000d, 1,000 ms, maximum mean average

1,000d +, 1,500 ms, maximum mean average

Overload Protection:

Corner & center overload protection

Annunciators:

Six: Zero, gross/brutto, net, W1/W2/W3 multi-range

Display:

Large six-digit backlight LCD display with 1-inch (29 mm) Characters protected by heavy-duty tempered glass

Keys/Buttons:

Four: Units, tare, on/off, F1 Minimum key press life of 500,000 cycles

Material:

Display: A BS plastic housing Scale base: Powder coat painted mild steel base plate and load bridge.

Carbon steel ball with carbon steel zinc-plated housing. Stainless steel shroud.

Warranty:

Two-year limited Approvals:

NTEP CC 17-002

Canada Weights and Measures: AM - 6050 CE Marked

www.ricelake.com | Phone: 800-472-6703 An ISO 9001:2015 Accredited Company ©2024 Rice Lake Weighing Systems 1/24 Prices and specifications subject to change without notice. Visit ricelake.com for current prices.

RICE LAKE 197

BenchPro[™] BP-SR

Shipping Bench Scale with Roller Conveyor



Approvals



Part Number/Price

Part #	Platform Capacity	Dimensions	Est. Weight	Price
182996	150 × 0.05 lb (75 × 0.02 kg)	12 × 16 in	41 lb	\$1,290.00
182394	100 × 0.02 lb (50 × 0.01 kg)	18 × 18 in	77 lb	\$1,650.00
182381	150 × 0.05 lb (75 × 0.02 kg)	18 × 18 in	77 lb	\$1,650.00
182386	300 × 0.1 lb (150 × 0.05 kg)	18 × 18 in	77 lb	\$1,650.00
182398	300 × 0.1 lb (150 × 0.05 kg)	20 × 20 in	94 lb	\$1,769.00
182402	300 × 0.1 lb (150 × 0.05 kg)	24 × 24 in	131 lb	\$1,939.00

Options/Accessories

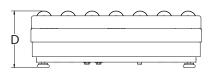
Part #	Description	Est. Weight	Price
180901	Second customer display, BenchPro BP-SR no keyboard with 68 in cable	4lb	\$72.00
174784	Second remote operator display, BenchPro BP-SR with 68 in cable	4lb	\$88.00
183103	16 in (H) tabletop display post for use with second display, customer or remote operator	4lb	\$215.00
178501	USB RS-232 serial adapter	1 lb	\$60.00

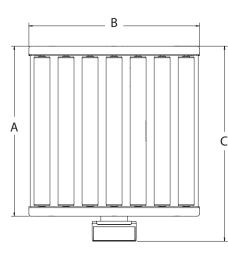
Dimensions

	Α	В	С	D
12 × 16 in	12.00 in	16.00 in	15.30 in	5.95 in
18 × 18 in	18.00 in	18.00 in	21.10 in	6.50 in
20 × 20 in	20.00 in	20.00 in	23.10 in	6.50 in
24 × 24 in	24.00 in	24.00 in	27.10 in	6.50 in
Natas 1 in - 2	C 4			

Note: 1 in = 25.4 mm

198





Standard Features

- · Simple operation, easy to set up
- Large six-digit backlight LCD display with 1-inch (29-mm) characters protected by heavy-duty tempered glass
- Powered USB HID point of sale interface
- Nine-pin RS-232 interface for use with SMA and NCI protocols
- Four AA alkaline battery operation for portability
- Gravitational compensation allows for adjustment of factory calibration to meet your local gravity setting, non-approved
- Compatible with FedEx Ship Manager® and UPS Worldship®

Specifications

Power:

In-line power supply (included) Input: 100 to 240 VAC, +10% -15%, 3-wire w/ground Terminated with standard USA 3-prong plug Output: 12 V at 0.1 Amps DC minimum Frequency: 50/60 Hz +/-3 Hz, standard Approvals: UL, CE, EN, CUL

Resolution:

Internal: 500,000 counts

USB HID:

USB 2.0 full speed; Vendor ID: 1C19; Product ID: 0002

RS-232 Cable (Included):

10 ft DB 9-pin male to female, straight pass-through USB Cable (Included):

46 in (1,168 mm) A/B type USB cable

Dynamic Response:

Response time for stable weight: 0 to 1,000d, 1,000 ms, maximum mean average 1,000d +, 1,500 ms, maximum mean average

Overload Protection:

Corner & center overload protection

Annunciators:

Six: zero, gross/brutto, net, W1/W2/W3 multi-range Display:

Large six-digit backlight LCD display with 1-inch (29 mm) Characters protected by heavy-duty tempered glass

Keys/Buttons:

Four: Units, tare, on/off, F1 Minimum key press life of 500,000 cycles

Material:

Display: A BS plastic housing Scale base: Powder coat painted mild steel base plate and load bridge with stainless steel roller conveyor

Warranty:

Two-year limited

Approvals:

NTEP CC 17-002 Canada Weights and Measures: AM - 6050 **CE Marked**

BenchMark® MSC-10

Mobile Scale Cart



Standard Features

- Two swivel, locking casters and two rigid casters
- Adjustable height with telescoping tube designed legs
- 18-inch indicator stand for mounting CW-90/90X, 480/480 Plus, 482/482 Plus, 680 Synergy, 380 Synergy

Specifications

Capacity: 1,000 lb (500 kg) maximum Warranty: One-year limited **BENCH SCALES**

Part Number/Price

Part #	Description	Cart Dimensions (L × W × H)	Est. Weight	Price
Mild Steel				
190201	Designed for 12 × 18 in Benchmark MS scale	25 × 14 × 41.89-51.89 in (22.78 to 32.78 in*)	70 lb	\$1,275.00
190202	Designed for 18 × 18 in Benchmark MS scale	25 × 20 × 41.89-51.89 in (22.78 to 32.78 in*)	83 lb	\$1,305.00
190203	Designed for 18 × 24 in Benchmark MS scale	31 × 20 × 41.89-51.89 in (22.78 to 32.78 in*)	93 lb	\$1,335.00
190204	Designed for 24 × 24 in Benchmark MS scale	31 × 26 × 41.89-51.89 in (22.78 to 32.78 in*)	101 lb	\$1,365.00
Stainless St	eel			
190205	Designed for 12 × 18 in Benchmark SS and Benchmark HE scale	25 × 14 × 41.89-51.89 in (22.78 to 32.78 in*)	70 lb	\$1,595.00
190206	Designed for 18 × 18 in Benchmark SS and Benchmark HE scale	25 × 20 × 41.89-51.89 in (22.78 to 32.78 in*)	83 lb	\$1,640.00
190207	Designed for 18 × 24 in Benchmark SS and Benchmark HE scale	31 × 20 × 41.89-51.89 in (22.78 to 32.78 in*)	93 lb	\$1,685.00
190209	Designed for 24 × 24 in Benchmark SS and Benchmark HE scale	31 × 26 × 41.89-51.89 in (22.78 to 32.78 in*)	101 lb	\$1,730.00
*Hoight of car	t without indicator stand		· · · · · · · · · · · · · · · · · · ·	

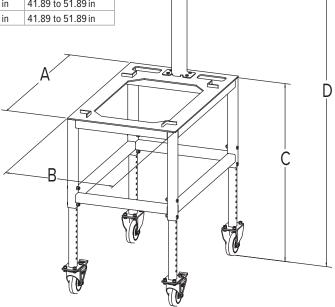
*Height of cart without indicator stand

Wheels on standard carts are not conductive. If the end user plans to use the cart with an IS indicator, they will need a custom cart quoted with conductive wheels.

Cart not compatible with HE-X. See MSC-40.

Dimensions

	Α	В	С	D
Designed for 12 × 18 in scale	25.00 in	14.00 in	22.78 to 32.78 in	41.89 to 51.89 in
Designed for 18 × 18 in scale	25.00 in	20.00 in	22.78 to 32.78 in	41.89 to 51.89 in
Designed for 18 × 24 in scale	31.00 in	20.00 in	22.78 to 32.78 in	41.89 to 51.89 in
Designed for 24 × 24 in scale	31.00 in	26.00 in	22.78 to 32.78 in	41.89 to 51.89 in
Note: 1 in = 25.4 mm				



BenchMark® MSC-20

Mobile Scale Cart



Standard Features

- Two swivel, locking casters and two rigid casters
- Designed to easily transport counting scale and secondary scale

Specifications

Capacity: Lower base frame: 1,000 lb (500 kg) maximum Upper base frame: 50 lb (25 kg) maximum

Warranty: One-year limited

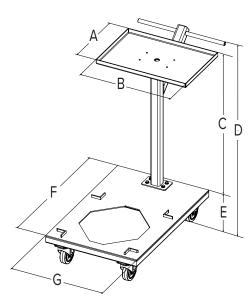
Part Number/Price

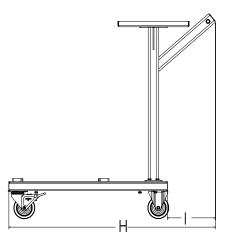
Part #	Description	Est. Weight	Price
Mild Steel			
197502	Designed for 12 × 18 in Benchmark MS scale	85 lb	\$1,360.00
197503	Designed for 18 × 18 in Benchmark MS scale	85 lb	\$1,380.00
197504	Designed for 18 × 24 in Benchmark MS scale	88 lb	\$1,405.00
197505	Designed for 24 × 24 in Benchmark MS scale	96 lb	\$1,425.00
Stainless Steel			
197506	Designed for 12 × 18 in Benchmark SS and Benchmark HE scale	90 lb	\$1,930.00
197507	Designed for 18 × 18 in Benchmark SS and Benchmark HE scale	90 lb	\$1,950.00
197508	Designed for 18 × 24 in Benchmark SS and Benchmark HE scale	93 lb	\$1,970.00
197509	Designed for 24 \times 24 in Benchmark SS and Benchmark HE scale	101 lb	\$2,000.00

Dimensions

	Α	В	С	D	E	F	G	Н	1
Designed for 12 × 18 in scale	19.50 in	13.25 in	29.18 in	36.00 in	6.81 in	30.00 in	20.00 in	39.00 in	9.00 in
Designed for 18 × 18 in scale	19.50 in	13.25 in	29.18 in	36.00 in	6.81 in	30.00 in	20.00 in	39.00 in	9.00 in
Designed for 18 × 24 in scale	19.50 in	13.25 in	29.18 in	36.00 in	6.81 in	35.00 in	20.00 in	44.00 in	9.00 in
Designed for 24 × 24 in scale	19.50 in	13.25 in	29.18 in	36.00 in	6.81 in	35.00 in	26.00 in	44.00 in	9.00 in

Note: 1 in = 25.4 mm







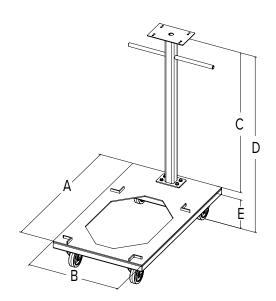
Part Number/Price

Part #	Description	Est. Weight	Price
Mild Steel			
197510	Designed for 12 × 18 Benchmark MS scale	67 lb	\$1,360.00
197511	Designed for 18 × 18 Benchmark MS scale	67 lb	\$1,380.00
197512	Designed for 18 × 24 Benchmark MS scale	70 lb	\$1,405.00
197513	Designed for 24 × 24 Benchmark MS scale	78 lb	\$1,425.00
Stainless S	teel		
197514	Designed for 12 × 18 Benchmark SS and Benchmark HE scale	72 lb	\$1,930.00
197515	Designed for 18 × 18 Benchmark SS and Benchmark HE scale	72 lb	\$1,950.00
197516	Designed for 18 × 24 Benchmark SS and Benchmark HE scale	75 lb	\$1,970.00
197517	Designed for 24 × 24 Benchmark SS and Benchmark HE scale	83 lb	\$2,000.00

Dimensions

	A	В	С	D	E
Designed for 12 × 18 scale	30.00 in	20.00 in	34.25 in	41.00 in	6.81 in
Designed for 18 × 18 scale	30.00 in	20.00 in	34.25 in	41.00 in	6.81 in
Designed for 18 × 24 scale	35.00 in	20.00 in	34.25 in	41.00 in	6.81 in
Designed for 24 × 24 scale	35.00 in	26.00 in	34.25 in	41.00 in	6.81 in
Noto: 1 in = 2E 1 mm					

Note: 1 in = 25.4 mm



Standard Features

- Two swivel, locking casters and two rigid casters
- Indicator stand for mounting CW-90/90X, 480/480Plus, 482/482Plus, 680 Synergy, 380 Synergy

Specifications

- **Capacity:** 1,000 lb (500 kg) maximum
- Warranty: One-year limited

BenchMark® MSC-40

Mobile Scale Cart



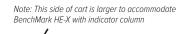
Part Number/Price

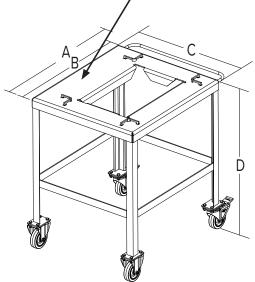
Part #	Description	Est. Weight	Price
Stainless S	iteel		
197518	Designed for 12 × 18 in Benchmark HE-X scale	62 lb	\$1,795.00
197519	Designed for 18 × 18 in Benchmark HE-X scale	62 lb	\$1,895.00
197520	Designed for 18 × 24 in Benchmark HE-X scale	69 lb	\$1,995.00
197521	Designed for 24 × 24 in Benchmark HE-X scale	79 lb	\$2,095.00

Dimensions

	Α	В	С	D
Designed for 12 × 18 in scale	24.75 in	21.00 in	17.88 in	32.00 in
Designed for 18 × 18 in scale	24.75 in	21.00 in	24.00 in	32.00 in
Designed for 18 × 24 in scale	30.75 in	27.00 in	24.00 in	32.00 in
Designed for 24 × 24 in scale	30.75 in	27.00 in	30.00 in	32.00 in

Note: 1 in = 25.4 mm





Standard Features

- Two swivel, locking casters and two rigid casters
- Rugged washdown design meets Sanitary Design Principles

Specifications

Capacity: 1,000 lb (500 kg) maximum Warranty: One-year limited

Bench Scale Ball Transfer and Roller Conveyor



Bench Scale Columns

Part Number/Price

Part #	Description	Price
112044	12 in column for IQ plus [®] 210, CW-90, CW-90X, 480/482 Legend Series, 380 Synergy Series, 680 Synergy Series	\$145.00
112045	18 in column for IQ plus [®] 210, CW-90, CW-90X, 480/482 Legend Series, 380 Synergy Series, 680 Synergy Series	\$195.00
196363	12 in column for 882IS/882IS Plus with battery	\$225.00
196364	18 in column for 882IS/882IS Plus with battery	\$275.00
197482	12 in column for 882IS/882IS Plus with power supply (Note: Power supply does not mount to column)	\$165.00
197484	18 in column for 882IS/882IS Plus with power supply (Note: Power supply does not mount to column)	\$215.00
64576	Attachment bracket for IQ plus [®] 210, CW-90, CW-90X, 480/482 Legend Series, 380 Synergy Series, 680 Synergy Series	\$100.00
216970	12 in column for 381 Synergy Indicator	\$145.00
216971	18 in column for 381 Synergy Indicator	\$195.00

Available for the BenchMark SL, BenchMark SL/HE, BenchMark Mild Steel, BenchMark Stainless Steel, BenchMark HE, BenchMark HE-X, CW-80B, CW-90B and CW90-XB



CW-90B with 480 indicator and 12 in column



Base with 882IS/882IS Plus indicator with battery and 12in column



Attachment bracket with IQ Plus 2100



Base with 381 Synergy indicator and 12 in column