

ANIMAL WEIGHING

Scales for Veterinary and Animal Health Facilities



800-472-6703 **www.ricelake.com**



Contact Information

Customer Service

support is available 24/7/365.

Toll Free USA:

715-234-6967 800-472-6703

Telephone:

715-234-9171 orderdesk@ricelake.com

Rice Lake is relied upon throughout the world for delivering the highest standard of product along with the best service in the weighing industry. Knowledgeable customer service representatives are available by phone, email and live chat on www.ricelake.com, Monday through Friday from 6:30 a.m. to 6:30 p.m. Central Time. Emergency scale

Toll Free Canada/Mexico:

800-321-6703 www.ricelake.com

Rice Lake Weighing Systems' History of Quality and Support

Since 1946, Rice Lake Weighing Systems has been manufacturing and distributing weight-related products and supplies. A global leader in measurement and weight-based solutions, Rice Lake's roots have been planted firmly in the principles of quality and customer service through three generations of family ownership.

To review our terms and conditions, please visit

www.ricelake.com

*Shipping weights and dimensions for products recommended to ship via LTL do not include pallet weight or pallet dimensions unless noted.

A standard LTL delivery is considered to be one that ships from either a company or partner dock to arrival at a standard commercial address with disposition of the goods at the rear of the truck to enable off loading by material handling equipment provided by the consignee at either ground level or via loading dock. Allied to this, the freight in question should be palletized and secured in a way to facilitate the safe handling of the freight with no one dimension over seven feet, six inches.

Any LTL delivery falling outside of this criteria may well accrue accessorial charges levied by the carrier in line with their tariff rules. It is recommended that any potential accessorial costs are discussed at the time of order placement so that these costs can be billed appropriately at the time of shipment. If this is not the case, Rice Lake Weighing Systems reserves the right to charge the customer retrospectively for any accessorial costs incurred during the delivery process.

TRADEMARKS

The following product names, logos, brands and other trademarks featured or referred to within this publication are the property of their respective trademark holders.

Healthweigh®

Motiontrap™

Rice Lake Weighing Systems®

CALIFORNIA PROPOSITION 65 RICE LAKE WEIGHING SYSTEMS STATEMENT

Proposition 65 requires businesses to inform Californians about exposures to chemicals that are known to cause cancer, birth defects or other reproductive harm. These chemicals may be in the products you purchase, or they may be exposed to you at home, at the workplace or within the environment. Proposition 65 enables Californians to make informed decisions about their exposures to these chemicals.

Rice Lake Weighing Systems wants to be proactive in regards to Proposition 65 and provide information about the products we produce, distribute and use to manufacture equipment we sell.

We are providing this warning based on the knowledge that one or more chemicals included in the California Proposition 65 list known to cause cancer, birth defects or other reproductive harm may be present in Rice Lake Weighing Systems products and workplaces.



WARNING: Chemicals listed in California Proposition 65 known to cause cancer, birth defects or other reproductive harm may be present only in trace amounts or contained within Rice Lake Weighing Systems products and proper encapsulation equipment. This warning is provided out of an abundance of caution to enable you to be an informed consumer.

More information about California Proposition 65 can be found at www.P65Warnings.ca.gov

Table of Contents

Companion Animal Scales

Rice Lake OS-10/OS-25/OS-45	4
Rice Lake VS-10	5
Rice Lake VS-11	6
Rice Lake VS-12	7
Rice Lake VS-36	8
Rice Lake VS-34	9
Rice Lake VS-30	10
Rice Lake VS-35	11
Pice Lake VS-31	12

Large Animal Scales

Rice Lake VS-33	13
Rice Lake VS-37	14
Rice Lake VS-40	16
RoughDeck® SLV	17
RoughDeck® FQ	19

Farm / Ranch Scales

Farm Bars with 380 Indicator.....21 Farm Bars without Instrumentation22

Small Animal Scales / Laboratory

TA Plus	2
Equipoise® Series	2!
TC Series	2
TS Series Washdown	2
Calibration Weights	2

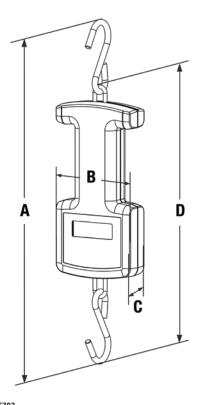


Part #	Model	Capacity	Est. Weight	Price
130292	OS-10	10 × 0.01 kg (22 × 0.02 lb) (22 lb × 1/4 oz)	1.25 lb	Consult
130293	OS-25	25 × 0.02 kg (55 × 0.05 lb) (55 lb × 1/2 oz)	1.25 lb	Consult
130294	OS-45	45 × 0.05 kg (99 × 0.1 lb) (99 lb × 1 oz)	1.25 lb	Consult

Dimensions

	Inches	Centimeters
Α	14.3	36.3
В	3.6	9.2
С	1.3	3.2
D	11.6	29.4





Standard Features

- Hold function
- Units of measure: lb/lb-oz/kg
- Adjustable automatic shut-off
- Ergonomic handheld design
- Battery operated, two AA batteries (included)
- Carrying case and top s-hook (included)
- · Captured lower hook, removable upper hook (both hooks included)

Specifications

Capacity:

OS-10: $22 lb \times 0.02 lb$ 22 lb × 0.02 lb 22 lb × 0.25 oz 10 kg × 0.01 kg **OS-25:**

 $55 lb \times 0.05 lb$ $55 lb \times 0.5 oz$ 25 kg × 0.02 kg OS-45: 99 lb \times 0.1 lb

99 lb × 1 oz 45 kg × 0.05 kg

Power:

Two AA batteries (included)

Operating Temperature: 32 °F to 104 °F (0 °C to 40 °C)

Warranty:One-year limited

Approvals:

CE Approved



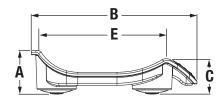
Part #	Model #	Capacity	Price
204394	Rice Lake VS-10	44 lb × 0.5 oz (20 kg × 10 g), includes 120 VAC adapter	Consult

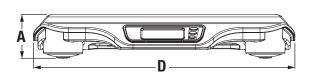
Shipping Weight

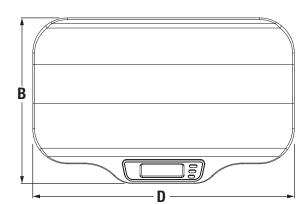
Par	t #	Model #	L (in)	W (in)	H (in)	Package Wgt. (lb)	Dim Wgt. (lb)	Shipping Wgt. (lb)
204	394	Rice Lake VS-10	27	18	7	10	21	21

Dimensions

	Inches	Centimeters
Α	3.9	10.0
В	15.0	38.0
С	3.1	7.9
D	23.6	60.0
Е	11.0	27.9







Standard Features

- Large 1-inch LCD display
- Unit of measure locking
- Recall function to view last weight
- Automatic shut-off for long battery life
- Built-in measuring tape 0 to 22.5 in (0 to 57 cm)
- Optional carrying case

Specifications

Capacity:44 lb × 0.5 oz (20 kg × 10 g)

Power:

Four AA alkaline batteries (included) or AC adapter (included)

Battery Type:Four AA alkaline (included)

Approvals:

AC adapter: cULus

Warranty: Two-year limited



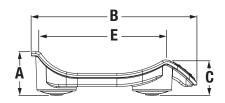
Part #	Model #	Capacity	Price
204395	Rice Lake VS-11	0 to 22 lb × 0.2 oz, 22 to 44 lb × 0.5 oz (0 to 10 kg × 5 g, 10 to 20 kg × 10 g) includes 120 VAC adapter	Consult

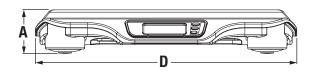
Shipping Weight

Part #	Model #	L (in)	W (in)	H (in)	Package Wgt. (lb)	Dim Wgt. (lb)	Shipping Wgt. (lb)
204395	Rice Lake VS-11	27	18	7	10	21	21

Dimensions

	Inches	Centimeters
Α	3.9	10.0
В	15.0	38.0
С	3.1	7.9
D	23.6	60.0
Е	11.0	27.9





Standard Features

- Large 1-inch LCD display
- Dual-range capacity for increased precision from 0 to 22 lb
- Automatic precision change based on patient weight
- Accuracy within 5 g
- · Unit of measure locking
- Recall function to view last weight
- Automatic shut-off for long battery life
- Built-in measuring tape 0 to 22.5 in (0 to 57 cm)
- Optional carrying case

Specifications

 $\begin{array}{l} \textbf{Capacity:} \\ 0 \text{ to 22 lb} \times 0.2 \text{ oz (0 to 10 kg} \times 5 \text{ g)} \\ 22 \text{ to 44 lb} \times 0.5 \text{ oz (10 to 20 kg} \times 10 \text{ g)} \\ \end{array}$

Power:

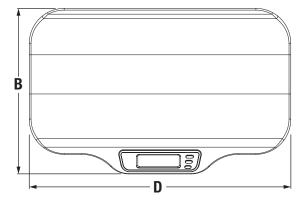
Four AA alkaline batteries (included) or AC adapter (included)

Battery Type:Four AA alkaline (included)

Approvals:

AC adapter: cULus

Warranty: Two-year limited





Part #	Model #	Capacity	Price
204398	Rice Lake VS-12	0 to 10 lb × 0.05 oz, 10 to 33 lb × 0.1 oz (0 to 5 kg × 1 g, 5 to 15 kg × 2 g) 120 V/230 V	Consult

Shipping Weight

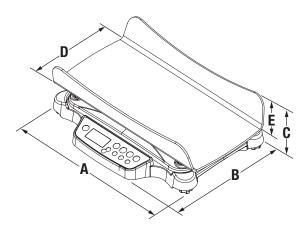
Part #	Model #	L (in)	W (in)	H (in)	Package Wgt. (lb)	Dim Wgt. (lb)	Shipping Wgt. (lb)
204398	Rice Lake VS-12	18	28	11	25	40	40

Options/Accessories

Part #	Description	Price
165138	AC adapter, input voltage 100 to 240 V, c-Met, medical grade	Consult

Dimensions

	Inches	Centimeters
Α	24.0	60.8
В	19.0	48.2
С	6.8	17.1
D	17.0	43.2
Е	3.5	8.9



Standard Features

- Large, easy-to-read, 0.75 in LCD display
- Dual-range capacity for increased precision from 0 to 10 lb
- Automatic precision change based on patient weight
- · Lb or kg locking capability
- Automatic shut-off for long battery life
- Motiontrap™ movement compensation technology
- Built-in measuring tape 0 to 23.5 in \times 0.125 in $(0 \text{ to } 60 \text{ cm} \times 0.25 \text{ cm})$

Specifications

 $\begin{array}{l} \textbf{Capacity:} \\ 0 \text{ to 10 lb} \times 0.05 \text{ oz (0 to 5 kg} \times 1 \text{ g)} \\ 10 \text{ to 33 lb} \times 0.1 \text{ oz (5 to 15 kg} \times 2 \text{ g)} \\ \end{array}$

12 VDC, provided by six AA lithium batteries (included) or AC adapter (optional)

Battery Type:

Six Li-FeS2 batteries

Operating Temperature: 50 °F to 95 °F (14 °C to 35 °C)

Display:

5-digit LCD display, 0.75 in (1.9 mm) digit height

Approvals:

c-Met E113986

Warranty:



Part #	Model #	Capacity	Price
204403	Rice Lake VS-36	1,000 × 0.2 lb (450 × 0.1 kg)	Consult

Shipping Weight

Part #	Model #	L (in)	W (in)	H (in)	Package Wgt. (lb)	Dim Wgt. (lb)	Shipping Wgt. (lb)
204403	Rice Lake VS-36	51	42	14	102	216	216

Options/Accessories

Part #	Description	Price
79074	Cable, USB 6 ft USB-A (male) to USB-B (male)	Consult
217091	Cable, Communication DB9 (female) to RJ45 (male), 4 conductor	Consult
186830	Cable, RS232 scale to printer, 6 ft, 25-pin D-Sub (male) to RJ45	Consult

Dimensions

	Inches	Centimeters	
Α	3.15	8.0	
В	47.7	121.2	
С	37.8	96.0	
D	45.3	115.1	
E	31.5	80.0	Н Н І
F	29.5	74.9	H = H
G	2.4	6.1	
Н	27.2	69.1	
			II M I
	Āt	G	Rear

Standard Features

- Metal Platform
- · Two wheels for portability
- Dual ramp
- · Vacuum-formed, ribbed platform
- Push-button LCD display
- Motiontrap[™] movement compensation technology
- Unit of measure toggle or locking
- · Communication via USB
- · Tare function
- · Hold function
- · Factory calibrated
- Easy to store, folded depth is 11.75 in

Specifications

Capacity:

1,000 × 0.2 lb (450 × 0.1 kg)

Platform Dimensions:

(W × L × H) 31.5 × 29.5 × 3.15 in

9 VDC, provided by six AA alkaline batteries (included) or AC adapter (optional)

Battery Type:

Six AA alkaline (included)

Battery Use:

25 hours continuous use with batteries Automatic power-off can be configured

Operating Temperature:

50 °F to 104 °F (14 °C to 40 °C)

Display:

5-digit LCD display, 0.75 in (1.9 mm) digit height

Approvals:

c-Met, E113986

Warranty:



Rice Lake VS-36 in folded position



Pa	ırt #	Model #	Capacity	Price
20	4405	Rice Lake VS-34	1,000 × 0.2 lb (450 kg × 0.1 kg) with USB	Consult

Shipping Weight

Part #	Model #	L (in)	W (in)	H (in)	Package Wgt. (lb)	Dim Wgt. (lb)	Shipping Wgt. (lb)
204405	Rice Lake VS-34		41	14	90	174	174

Options/Accessories

Part #	Description	Price
220767	Heavy-duty mat	Consult
79074	Cable, USB 6 ft USB-A (male) to USB-B (male)	Consult
217091	Cable, Communication DB9 (female) to RJ45 (male), 4 conductor	Consult
186830	Cable, RS232 scale to printer, 6 ft, 25-pin D-Sub (male) to RJ45	Consult

Dimensions

	Inches	Centimeters	
Α	29.5	74.9	HXX I
В	32.0	81.3	
С	2.4	6.1	
D	9.25	23.5	Rear
E	37.5	95.3	Wheels
F	45.0	114.3	
			E

Standard Features

- Two wheels for portability
- Single ramp
- Vacuum-formed, ribbed platform
- Push-button LCD display
- Motiontrap™ movement compensation technology
- Unit of measure toggle or locking
- · Communication via USB
- Tare function
- · Hold function
- · Factory calibrated
- Easy to store, folded depth is 11.75 in

Specifications

Capacity: 1,000 × 0.2 lb (450 × 0.1 kg)

Platform Dimensions Without Ramps:

(W × L × H) 32 × 29.5 × 2.375 in

Power:

9 VDC, provided by six AA alkaline batteries (included) or AC adapter (optional)

Battery Type:

Six AA alkaline (included)

Battery Use:

25 hours continuous use with batteries Automatic power-off can be configured

Operating Temperature:

50 °F to 104 °F (14 °C to 40 °C)

Display:

5-digit LCD display, 0.75 in (1.9 mm) digit height

Approvals:

c-Met, E113986

Warranty:





Optional heavy-duty mat



Part #	Model #	Capacity	Price
204396	Rice Lake VS-30	1,000 × 0.2 lb (450 × 0.1 kg) with USB	Consult

Shipping Weight

Part #	Model #	L (in)	W (in)	H (in)	Package Wgt. (lb)	Dim Wgt. (lb)	Shipping Wgt. (lb)
204396	Rice Lake VS-30	45	44	7	78	100	100

Options/Accessories

Part #	Description	Price
220767	Heavy-duty mat	Consult
79074	Cable, USB 6 ft USB-A (male) to USB-B (male)	Consult
217091	Cable, Communication DB9 (female) to RJ45 (male), 4 conductor	Consult
186830	Cable, RS232 scale to printer, 6 ft, 25-pin D-Sub (male) to RJ45	Consult

Dimensions

	Inches	Centimeters
Α	29.5	74.9
В	32.0	81.3
С	2.4	6.1
D	9.3	23.5
E	37.5	95.3

Rear Wheels

Standard Features

- Two wheels for portability
- Single ramp
- Vacuum-formed, ribbed platform
- Push-button LCD display
- Motiontrap[™] movement compensation technology
- Unit of measure toggle or locking
- · Communication via USB
- · Tare function
- · Hold function
- · Factory calibrated

Specifications

Capacity:

1,000 × 0.2 lb (450 × 0.1 kg)

Platform Dimensions Without Ramps:

(W × L × H) 32.0 × 29.5 × 2.4 in

Power:

9 VDC, provided by six AA alkaline batteries (included) or AC adapter (optional)

Battery Type:

Six AA alkaline (included)

Battery Use:

25 hours continuous use with batteries Automatic power-off can be configured

Operating Temperature:

50 °F to 104 °F (14 °C to 40 °C)

Cable Length:

7 ft (2.1 m) cable between scale base and indicator

5-digit LCD display, 0.75 in (1.9 mm) digit height

Approvals:

c-Met, E113986

Warranty:



Optional heavy-duty mat



Part	# Model #	Capacity	Price
2044	Rice Lake VS-35	1,000 lb × 0.2 lb (450 kg × 0.1 kg) with USB	Consult

Shipping Weight

Part #	Model #	L (in)	W (in)	H (in)	Package Wgt. (lb)	Dim Wgt. (lb)	Shipping Wgt. (lb)
204404	Rice Lake VS-35	51	42		102	216	216

Options/Accessories

Dimensions

Part #	Description	Price
220767	Heavy-duty mat	Consult
79074	Cable, USB 6 ft USB-A (male) to USB-B (male)	Consult
217091	Cable, Communication DB9 (female) to RJ45 (male), 4 conductor	Consult
186830	Cable, RS232 scale to printer, 6 ft, 25-pin D-Sub (male) to RJ45	Consult

Standard Features

- Two wheels for portability
- Dual ramp
- Vacuum-formed, ribbed platform
- Push-button LCD display
- Motiontrap™ movement compensation technology
- Unit of measure toggle or locking
- Communication via USB
- Tare function
- · Hold function
- · Factory calibrated
- Easy to store, folded depth is 11.75 in

Specifications

Capacity: 1,000 × 0.2 lb (450 × 0.1 kg)

Platform Dimensions Without Ramps:

(W × L × H) 32.0 × 29.5 × 2.4 in

Power:

9 VDC, provided by six AA alkaline batteries (included) or AC adapter (optional)

Battery Type:

Six AA alkaline (included)

Battery Use:

25 hours continuous use with batteries Automatic power-off can be configured

Operating Temperature:

50 °F to 104 °F (14 °C to 40 °C)

Display:

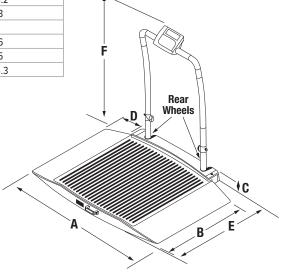
5-digit LCD display, 0.75 in (1.9 mm) digit height

Approvals:

c-Met, E113986

Warranty:

	inches	Centimeters
Α	48.5	123.2
В	32.0	81.3
С	2.4	6.1
D	9.3	23.6
E	38.0	96.5
F	45.0	114.3









Approvals



Part Number/Price

Part #	Model #	Capacity	Price
204397	Rice Lake VS-31	1,000 × 0.2 lb (450 × 0.1 kg) with USB	Consult

Shipping Weight

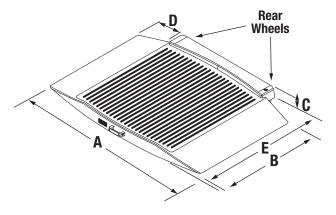
Part #	Model #	L (in)	W (in)	H (in)	Package Wgt. (lb)	Dim Wgt. (lb)	Shipping Wgt. (lb)
204397	Rice Lake VS-31	53	45	7	86	121	121

Options/Accessories

Part #	Description	Price
220767	Heavy-duty mat	Consult
79074	Cable, USB 6 ft USB-A (male) to USB-B (male)	Consult
217091	Cable, Communication DB9 (female) to RJ45 (male), 4 conductor	Consult
186830	Cable, RS232 scale to printer, 6 ft, 25-pin D-Sub (male) to RJ45	Consult

Dimensions

	Inches	Centimeters
Α	48.5	123.2
В	32.0	81.3
С	2.4	6.1
D	9.3	23.6
Е	38.0	96.5



Standard Features

- Two wheels for portability
- Dual ramp
- Vacuum-formed, ribbed platform
- Push-button LCD display
- Motiontrap[™] movement compensation technology
- Unit of measure toggle or locking
- · Communication via USB
- · Tare function
- · Hold function
- · Factory calibrated

Specifications

Capacity:

1,000 × 0.2 lb (450 × 0.1 kg)

Platform Dimensions Without Ramps:

(W × L × H) 32.0 × 29.5 × 2.4 in

Power:

9 VDC, provided by six AA alkaline batteries (included) or AC adapter (optional)

Battery Type:

Six AA alkaline (included)

Battery Use:

25 hours continuous use with batteries Automatic power-off can be configured

Operating Temperature:

50 °F to 104 °F (14 °C to 40 °C)

Cable Length:

7 ft (2.1 m) cable between scale base and indicator

5-digit LCD display, 0.75 in (1.9 mm) digit height

Approvals:

c-Met, E113986

Warranty:



Optional heavy-duty mat



Approvals



Part Number/Price

Part #	Model #	Capacity	Price
204400	Rice Lake VS-33 Double Ramp	1,000 × 0.2 lb (450 × 0.1 kg) with USB	Consult

Shipping Weight

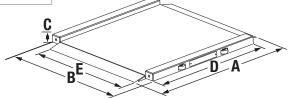
Part #	Model #	L (in)	W (in)	H (in)	Package Wgt. (lb)	Dim Wgt. (lb)	Shipping Wgt. (lb)
204400	Rice Lake VS-33 Double Ramp	43	43	11	162	147	162

Options/Accessories

_ •		
Part #	Description	Price
79074	Cable, USB 6 ft USB-A (male) to USB-B (male)	Consult
217091	Cable, Communication DB9 (female) to RJ45 (male), 4 conductor	Consult
186830	Cable, RS232 scale to printer, 6 ft, 25-pin D-Sub (male) to RJ45	Consult

Dimensions

	Inches	Centimeters
Α	41.0	104.1
В	40.0	101.6
С	2.2	5.6
D	34.0	86.4
E	34.0	86.4



Standard Features

- Dual ramp
- · Nonslip platform
- Push-button LCD display
- Motiontrap™ movement compensation technology
- Unit of measure toggle or locking
- · Communication via USB
- Tare function
- · Hold function
- · Factory calibrated

Specifications

Capacity:

 $1,000 \times 0.2$ lb (450 × 0.1 kg)

Platform Dimensions Without Ramps:

 $(W \times L \times H) 34.0 \times 34.0 \times 2.22 in$

Power:

9 VDC, provided by six AA alkaline batteries (included) or AC adapter (optional)

Battery Type:

Six AA alkaline (included)

Battery Use:

25 hours continuous use with batteries Automatic power-off can be configured

Operating Temperature:

50 °F to 104 °F (14 °C to 40° C)

Cable Length:

9 ft (2.7 m) cable between scale base and indicator

Display:

5-digit LCD display, 0.75 in (1.9 mm) digit height

Approvals:

c-Met, E113986

Warranty:



Model Rice Lake VS-37

Customizable options available

Part #	Model #	Capacity	Price
204402	Rice Lake VS-37	1,000 × 0.2 lb (450 × 0.1 kg) with USB	Consult

Shipping Weight

Part #	Model #	L (in)	W (in)	H (in)	Package Wgt. (lb)	Dim Wgt. (lb)	Shipping Wgt. (lb)
204402	Rice Lake VS-37	40	39	15	246	169	246

Options/Accessories

Part #	Description	Price
79074	Cable, USB 6 ft USB-A (male) to USB-B (male)	Consult
217091	Cable, Communication DB9 (female) to RJ45 (male), 4 conductor	Consult
186830	Cable, RS232 scale to printer, 6 ft, 25-pin D-Sub (male) to RJ45	Consult

Dimensions

	Inches	Centimeters	
Α	36.0	91.4	
В	36.0	91.4	
С	3.0	7.6	
D	31.5	80.0	
Е	37.0	94.0	
			D
			A D

Standard Features

- Package includes scale, pit frame, handrail and indicator
- Vacuum-formed, ribbed platform
- Push-button LCD display
- Motiontrap™ movement compensation technology
- Unit of measure toggle or locking
- · Communication via USB
- Tare function
- · Hold function
- · Factory calibrated

Specifications

Capacity: 1,000 \times 0.2 lb (450 \times 0.1 kg)

Platform Dimensions:

(W \times L \times H) 36 \times 36 \times 3 in

Power:

9 VDC, provided by six AA alkaline batteries (included) or AC adapter (optional)

Battery Type:

Six AA alkaline (included)

Battery Use:

25 hours continuous use with batteries Automatic power-off can be configured

Operating Temperature:

50 °F to 104 °F (14 °C to 40 °C)

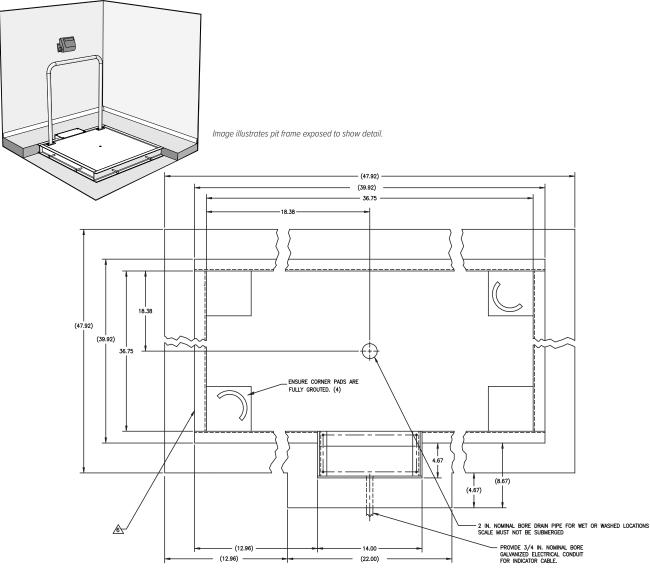
Display:

5-digit LCD display, 0.75 in (1.9 mm) digit height

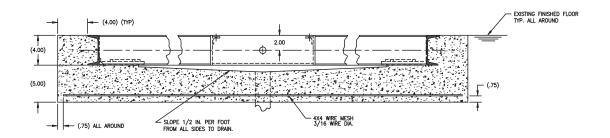
Approvals:

c-Met, E113986

Warranty:



NOTE: HANDRAIL ON SCALE WILL MOUNT ON SAME SIDE AS JUNCTION BOX POCKET



- 1. USE CONCRETE OF MINIMUM YIELD STRENGTH 5000 PSI OR 6-BAG MIX.
- 2. ALLOW 7 DAYS TO CURE. WET CONCRETE PERIODICALLY DURING THIS TIME.
- 3. DIMENSIONS SHOWN ASSUME FIRM, STABLE SOIL CONDITIONS. WHEN SOIL CONDITIONS ARE NOT ADEQUATE, PLACE FOUNDATION AT SUFFICIENT DEPTH.
- 4. IN WET OR WASHDOWN APPLICATIONS WE RECOMMEND THE USE OF HERMETICALLY SEALED LOAD CELLS, AND THAT THE JUNCTION BOX BE MOUNTED REMOTELY IN A DRY LOCATION.
- 5. WIRE MESH TO HAVE MINIMUM .75 COVER BOTTOM AND SIDES.
- ⚠ ON STAINLESS STEEL VERSIONS, TWO PIECES OF 2 INCH ANGLE WILL BE SUBSTITUTED FOR THE 4 INCH CHANNEL.



Part #	Model #	Capacity	Price
204407	Rice Lake VS-40	1,000 × 0.2 lb (450 × 0.1 kg)	Consult

Shipping Weight

Part #	Model #	L (in)	W (in)	H (in)	Package Wgt. (lb)	Dim Wgt. (lb)	Shipping Wgt. (lb)
204407			36	6	154	104	154

Options/Accessories

Dimensions

Part #	Description	Price
79074	Cable, USB 6 ft USB-A (male) to USB-B (male)	Consult
217091	Cable, Communication DB9 (female) to RJ45 (male), 4 conductor	Consult
186830	Cable, RS232 scale to printer, 6 ft, 25-pin D-Sub (male) to RJ45	Consult

Standard Features

- Two wheels for portability
- · Large dual ramp
- Vacuum-formed, ribbed platform
- Large 1-inch LCD display
- Motiontrap[™] movement compensation technology
- Unit of measure toggle or locking
- · Communication via USB
- Tare function
- · Hold function
- · Factory calibrated

Specifications

Capacity: 1,000 × 0.2 lb (450 × 0.1 kg)

Platform Dimensions Without Ramps:

 $(W \times L \times H) 35.0 \times 29.5 \times 2.4 in$

Platform Dimensions with Wheels and Ramps:

 $(W \times L \times H) 34.2 \times 63.7 \times 3.7 \text{ in}$

Power:

9 VDC, provided by six AA alkaline batteries (included) or AC adapter (optional)

Battery Type:

Six AA alkaline (included)

Battery Use:

25 hours continuous use with batteries Automatic power-off can be configured

Operating Temperature: 50 °F to 104 °F (10 °C to 40 °C)

Cable Length:

7 ft (2.1 m) cable between scale base and indicator

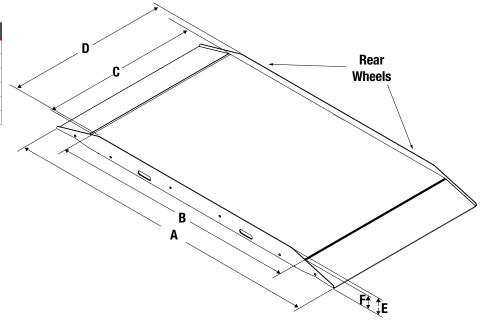
5-digit LCD display, 0.75 in (1.9 cm) digit height Approvals:

c-Met, E113986

Warranty:

	Inches	Centime
Α	63.8	162.0
D	10.3	125.3

Α	63.8	162.0
В	49.3	125.3
С	32.7	83.1
D	32.9	83.6
Е	3.9	9.8
F	2.6	6.7







Approvals

Part #	Outside Dimensions	Capacity	Est. Weight	Price
103617	8 × 3 ft	4,000 lb, 20 ft without Quick Connect, modified to fit gate and rack (scale platform only)	565 lb	Consult
78452	8 × 3 ft	4,000 lb, 20 ft without Quick Connect (gate and rack not included) (scale platform only)	565 lb	Consult
103619	8 × 4 ft	4,000 lb, 20 ft without Quick Connect, modified to fit gate and rack (scale platform only)	750 lb	Consult
78453	8 × 4 ft	4,000 lb, 20 ft without Quick Connect (gate and rack not included) (scale platform only)	750 lb	Consult
RoughDe	eck SLV 4,000 lb	Bundle Package (Ships Assembled)		
124192	8 × 3 ft	Includes: scale, 2 swing gates and racks, kick plates, 482 digital indicator, factory calibration	1,200 lb	Consult
160100	8 × 3 ft	Includes: scale, 2 sliding gates and racks, kick plates, 482 digital indicator, factory calibration	1,310 lb	Consult
124193	8 × 4 ft	Includes: scale, 2 swing gates and racks, kick plates, 482 digital indicator, factory calibration	1,500 lb	Consult

Options/Accessories

•		
Part #	Description	Price
Consult	Smooth deck instead of diamond safety tread plate	N/C
Consult	Stainless steel load cells (RL32018S IP66) and hardware	Consult list price add-on
Consult	Stainless steel hermetically sealed load cells (RL32218S-HE IP69K) and hardware	Consult list price add-on
Consult	Angle iron bolted to scale for wood deck provisions (wood to be supplied by customer)	Consult
Consult	Rubber mat	Consult
Consult	Slide gate	Consult
18777	Floor anchor plates, mild steel (set of 2)	Consult
18778	Floor anchor plates, stainless steel (set of 2)	Consult

Standard Features

- Mild steel construction
- Rugged diamond safety treadplate deck
- Rigid structural steel channel frame
- NEMA Type 4X stainless steel side-access junction box without quick connector
- Signal trim summing board
- Four adjustable stainless steel SUREFOOT $^{\scriptscriptstyle{\text{IM}}}$ support feet
- SURVIVOR® EL147HE hostile environment load cell cable
- Four alloy steel load cells

Specifications

Full Scale Capacity: 4,000 lb, 1 lb increments

End Load Capacity:

125% full scale

Cable Length: 20 ft (6 m)

Warranty:

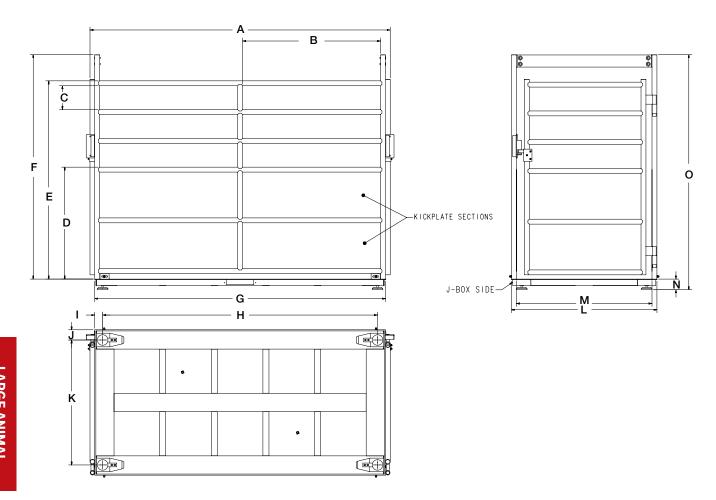
Two-year limited (scale only)

Approvals:

NTEP 92-001 Class III 4,000d

Capacity not to exceed 4,000 lb x 1 lb and platform size not to exceed 32 sq ft

RoughDeck® SLV Single Animal Livestock Scale



Dimensions							
3 × 8	3 × 8 ft						
Α	99.12 in	I	2.63 in				
В	45.56 in	J	3.38 in				
С	7.88 in	K	29.25 in				
D	36.95 in	L	36.00 in				
E	65.45 in	М	32.75 in				
F	74.00 in	N	3.50 in				
G	95.00 in	0	77.58 in				
Н	90.75 in						
4 × 8	ft						
Α	99.12 in	I	2.63 in				
В	45.56 in	J	3.38 in				
С	7.88 in	K	41.25 in				
D	36.95 in	L	48.00 in				
E	65.45 in	M	44.75 in				
F	74.00 in	N	3.50 in				
G	95.00 in	0	77.58 in				
Н	90.75 in						





Part #	Size (W × L × H)	Capacity	Est. Weight	Price		
RoughDeck	RoughDeck EQ Floor Scale with 482 Indicator					
207811	4 ft × 6 ft × 4.25 in	2,500 × 0.5 lb	610 lb	Consult		

Note: Height includes stall mat

Options/Accessories

Part #	Description	Price
Consult	Access ramps	Consult list price add-on
Consult	Smooth deck instead of diamond safety tread plate	N/C
12839*	50 lb cast iron calibration weights	Consult
207812	Guide rail, 5.66 ft long \times 4.36 ft high, field installable, black matte finish	Consult list price add-on
18777	Floor anchor plates	Consult
Consult	Hermetically sealed load cells	Consult

^{*}Quantity of 5 weights is recommended for 10% of capacity.



Standard Features

- Package includes 4 ft \times 6 ft \times 4.25 in floor scale with stall mat, 20 ft of SURVIVOR EL147HE hostile environment load cell cable and indicator
- Mat thickness 0.75 in

Scale

- Heavy-duty design with structural steel channel frame
- Stall mat to reduce noise and instill equine comfort
- 4 adjustable stainless steel SUREFOOT™ support feet
- · Powder-coated black matte finish

Indicator

- LCD backlit display for a variety of environments
- · Battery backed time and date
- Communication ports for connecting to a variety of peripherals

RoughDeck EQ Specifications

End Load Capacitu:

100% full scale at 2,500 lb

Load Cells:

Model RL32018 alloy steel environmentally sealed IP66

Junction Box:

Side access, TuffSeal JB4SS stainless steel, NEMA Type 4X with a signal card

Stainless steel SUREFOOT, adjustable (+0.25 in or -0.125 in) for leveling the scale

Finish:

Powder coat painted, black matte

Cable Length:

20 ft (6.1 m) for connecting scale junction box to indicator

Threaded Eyebolt:

One lifting hole located in center of scale for easy install (requires 1/2-20NF eyebolt, not included)

Warranty:

Two-year limited

482 Specifications

Power:

Line voltages: 100 to 240 VAC Frequency: 50/60 Hz DC voltages: n/a

Communication Ports:

Com 1: RS-232 full duplex

Com 2: RS-232 full duplex or 20 mA simplex, continuous

Both ports 1200, 2400, 4800, 9600, 19200, 38400 baud seven or eight data bits, even, odd or no parity

Optional Ethernet and USB Board:

USB five-pin header for PC, printer or flash drive Ethernet TCP/IP, RJ45 jack, server and client ports

Display:

LCD backlit, transmissive/ transflective, 0.8 in (20 mm), six-digit, seven-segment

Annunciators:

Gross, net, center of zero, standstill, lb, kg, tare, preset tare

Keys/Buttons:

Flat membrane panel, embossed keys, tactile feel

Rating/Material:

NEMA Type 4X/IP66 Stainless steel


Approvals:

NTEP 12-123

Measurement Canada AM-5892C CE

cUlus

RoughDeck® EQ Equine Floor Scale and Indicator Package







Part #	Description	Est. Weight	Price
With 380	Indicator		
2,500 lb C	apacity		
214517	2,500U 22 – Farm Bar kit, 22 in with 380, 2,500 capacity, square pads	98 lb	Consult
5,000 lb C	apacity		
214518	5,000U 26 – Farm Bar kit, 26 in with 380, 5,000 capacity, square pads	117 lb	Consult
214519	5,000U 33 – Farm Bar kit, 33 in with 380, 5,000 capacity, square pads	123 lb	Consult
214520	5,000U 36 – Farm Bar kit, 36 in with 380, 5,000 capacity, square pads	128 lb	Consult
214521	5,000U 40 – Farm Bar kit, 40 in with 380, 5,000 capacity, square pads	134 lb	Consult
214522	5,000U 44 – Farm Bar kit, 44 in with 380, 5,000 capacity, square pads	140 lb	Consult
214523	5,000U 48 – Farm Bar kit, 48 in with 380, 5,000 capacity, square pads	146 lb	Consult
10,000 lb	Capacity		
214524	10,000U 32 – Farm Bar kit, 32 in with 380, 10,000 capacity, square pads	152 lb	Consult
214525	10,000U 36 – Farm Bar kit, 36 in with 380, 10,000 capacity, square pads	152 lb	Consult
214526	10,000U 48 – Farm Bar kit, 48 in with 380, 10,000 capacity, square pads	175 lb	Consult
214527	10,000U 60 – Farm Bar kit, 60 in with 380, 10,000 capacity, square pads	210 lb	Consult
214528	10,000U 72 – Farm Bar kit, 72 in with 380, 10,000 capacity, square pads	230 lb	Consult

Options/Accessories

Part #	Description	Price
159788	Extension cable, farm bar, 10 ft long	Consult
127556	Homerun cable, 12ft long, 4-pin male to blunt end, for indicator	Consult
202711	380 indicator	Consult
206433	Power supply, 12V 6W	Consult
23113	Printer TM-U295	Consult
71630	Scale tickets, 500/pack	Consult
15547	Blunt end to DB25, RS-232 cable for printer to indicator	Consult

Standard Features

- Indicator cable length 12 ft
- 3 ft ArmorGuard cable included
- Kit includes 380 Synergy Series digital weight indicator powered by 4 C-cell batteries (not included)
- Factory calibrated when sold with instrumentation
- Capacities from 2,500 to 10,000 lb
- · Non-Legal for Trade

Farm Bar Specifications

Safe Overload:

150%

Full Scale Output:

3mv/V nominal

Output is standardized for each model of load bar, consult factory for details

Maximum Excitation:

15 VDC

Nonlinearity:

0.02% full scale

Husteresis:

0.02% full scale

Bridge Resistance:

350 ohm

Temperature Range:-40 °F to 111 °F (-40 °C to 44 °C)

Cable Configuration:

8 ft between bars and 12 ft for the indicator

Two-year limited

380 Specifications

Batteries: 4 alkaline C-cell (not included) Optional: 115/230 VAC to 12 VDC adapter

Battery Life:

100 hours wwith 1 × 350 ohm load cell, no backlight

Communication Ports:

One RS-232 (three-wire)

One USB 2.0

Annunciators:

g, lb, t, tn, kg, oz, battery level, PT, LT, gross, zero, unstable, net

Display: Six 1 in (25 mm) tall, LCD digits

Keys/Buttons:

5 tactile buttons

Rating/Material:

IP66

Stainless steel

Approvals:

NTEP 21-051

Measurement Canada AM-6184

cULus

Farm Bars

Without Instrumentation



Part Number/Price

Part #	Description	Est. Weight	Price		
2,500 lb Capacity					
152016	2,500 lb 22 – Farm Bar set, with square pads	92 lb	Consult		
5,000 lb C	apacity				
152018	5,000 lb 26 – Farm Bar set, with square pads	111 lb	Consult		
152019	5,000 lb 33 – Farm Bar set, with square pads	117 lb	Consult		
152020	5,000 lb 36 — Farm Bar set, with square pads	122 lb	Consult		
152021	5,000 lb 40 – Farm Bar set, with square pads	128 lb	Consult		
152022	5,000 lb 44 — Farm Bar set, with square pads	134 lb	Consult		
152023	5,000 lb 48 – Farm Bar set, with square pads	140 lb	Consult		
10,000 lb (Capacity				
185437	10,000 lb 32 – Farm Bar set, with square pads	146 lb	Consult		
152024	10,000 lb 36 – Farm Bar set, with square pads	146 lb	Consult		
152025	10,000 lb 48 – Farm Bar set, with square pads	169 lb	Consult		
152026	10,000 lb 60 — Farm Bar set, with square pads	204 lb	Consult		
152027	10,000 lb 72 – Farm Bar set, with square pads	224 lb	Consult		

Options/Accessories

Part #	Description	Price
159788	Extension cable, farm bar, 10 ft long	Consult
127556	Homerun cable, 12ft long, 4-pin male to blunt end, for indicator	Consult
202711	380 indicator	Consult
23113	Printer TM-U295	Consult
71630	Scale tickets, 500/pack	Consult
15547	Blunt end to DB25, RS-232 cable for printer to indicator	Consult

Standard Features

- 3 ft ArmorGuard cable included
- Capacities from 2,500 to 10,000 lb
- Non-Legal for Trade

Specifications

Safe Overload:

Full Scale Output:

3mv/V nominal

Output is standardized for each model of load bar, consult factory for details

Maximum Excitation:

15 VDC

Nonlinearity:

0.02% full scale

Hysteresis:

0.02% full scale

Bridge Resistance:

350 ohm

Temperature Range:-40 °F to 111 °F (-40 °C to 44 °C)

Cable Configuration:

8 ft between bars and 12 ft for the indicator

Warranty:



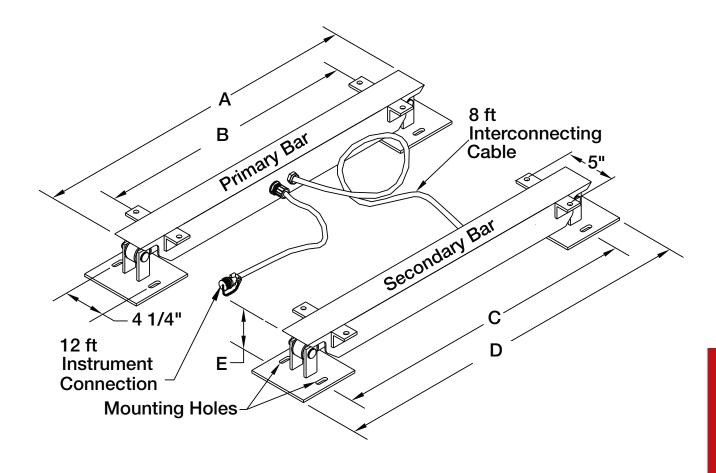
Dimensions

Farm Bar 2,500U						
Α	В	С	D	E		
22 00 in	15 00 in	19 75 in	25 75 in	4 00 in		

Farm Bar 5,000U						
A	В	С	D	E		
26.00 in	19.00 in	23.75 in	29.75 in	4.00 in		
33.00 in	26.00 in	30.75 in	36.75 in	4.00 in		
36.00 in	29.00 in	33.75 in	39.75 in	4.00 in		
40.00 in	33.00 in	37.75 in	43.75 in	4.00 in		
44.00 in	37.00 in	41.75 in	47.75 in	4.00 in		
48.00 in	41.00 in	45.75 in	51.75 in	4.00 in		

Farm Bar 10,000U						
A	В	С	D	E		
32.00 in	25.00 in	29.75 in	35.75 in	4.00 in		
36.00 in	29.00 in	33.75 in	39.75 in	4.00 in		
48.00 in	41.00 in	45.75 in	51.75 in	4.00 in		
60.00 in	53.00 in	57.75 in	63.75 in	4.00 in		
72.00 in	65.00 in	69.75 in	75.75 in	4.00 in		
		1 loop 7 inch	1	1.00111		

- * B equals dimension A less 7 inches
- * D equals dimension C plus 6 inches



ANALYTICAL TA Plus

Standard Features

- Internal calibration
- Anti-electrostatic 360° transparent windshield
- Eight-digit, 16.5 mm high liquid crystal display (LCD) with backlight
- Single-touch response setting for environment
- 40-step bar graph display
- RS-232 interface for connecting to printer or PC
- ISO/GLP/GMP compliant printing record
- · Plastic housing
- Underweigh hook

Specifications

Weighing Units:

Carat, Pennyweight, Troy Ounce, Decimal Ounce, Decimal Pound (See technical manual for complete listing)

Operating Modes:

Counting, Percentage, Limit Function (Checkweighing), Specific Gravity

Power:

120 VAC adapter

RS-232:

Baud rate - 1200/2400/4800/9600/19200 bps, 8/7 data bits, Parity bit-None/Odd/Even

Calibration Weight:

TA Plus-124: 120 g TA Plus-224: 220 g

Operating Temperature: 50 °F to 86 °F (10 °C to 30 °C) 80% RH or lower

Est. Weight:

6.4 lb (2.9 kg)

Warranty:

Five-year limited

Return Policy:

Rice Lake Standard Policy

Model	Capacity	Readability	Repeatability	Linearity	Pan Size	Weighing Chamber	Dimensions	Part #	List Price
TA Plus-124	120 g	0.0001 g	1 division	1 division	Ø 3.15 in (80 mm)	225 mm H × 213 mm W × 213 mm D	11 × 7.9 × 12 in (290 × 200 × 306 mm)	196569	Consult
TA Plus-224	220 g	0.0001 g	1 division	1 division	Ø 3.15 in (80 mm)	225 mm H × 213 mm W × 213 mm D	11 × 7.9 × 12 in (290 × 200 × 306 mm)	196570	Consult

Part#	Description	Price				
108255	115 VAC adapter	Consult				
108256	230 VAC adapter	Consult				
108257	In-use cover	Consult				
107398	Additional operating manual	Consult				
75351	WinWedge® Tal software	Consult				
66535	Null modem cable	Consult				
119919	AbleCable, requires null modem cable PN 66535	Consult				



Equipoise® Series

Standard Features

- LCD display
- · Quick response
- Accumulation, counting and percentage modes
- 13 different units of measure
- Detachable enclosed weighing chamber (in capacities = 1 kg)
- Battery operation for up to 40 hours of continuous use (without backlight)
- RS-232 interface for connecting to printer or PC
- Plastic enclosure

Specifications

Weighing Units:

Gram, Ounce, Pound, Carat, Pennyweight, Troy Ounce, Grain (see technical manual for complete listing)

Operating Modes:

Weighing, Percent Weighing, Parts Counting, Accumulation

Power:

AC adapter (12 V/500 mA); internal rechargeable battery (6 V/1.2 Ah)

Stabilization Time:

2 seconds

Operating Temperature: 32 °F to 104 °F (0 °C to 40 °C)

Calibration Weight:

EQ-300: 300 g, EQ-600: 600 g, EQ-1500: 1,500 g EQ-3000: 3,000 g,

EQ-6000: 6,000 g

Est. Weight:

6.6 lb (3 kg)

Battery Life:

Up to 40 hours of continuous use (without backlight)

Return Policy:

Rice Lake standard policy

Warranty:

One-year limited

Approval:

CE Approved



Model	Capacity	Readability	Repeatability	Linearity	Weighing Chamber	Pan Size	Part #	List Price
EQ-300	300 g	0.01 g	0.01 g	0.02 g	6.7 × 5.7 × 3.1 in (170 × 145 × 80 mm)	Ø 4.7 in (Ø 120 mm)	165338	Consult
EQ-600	600 g	0.02 g	0.02 g	0.04 g	6.7 × 5.7 × 3.1 in (170 × 145 × 80 mm)	Ø 4.7 in (Ø 120 mm)	165339	Consult
EQ-1500	1,500 g	0.05 g	0.05 g	0.1 g	N/A	4.8 × 5.6 in (122 × 142 mm)	165340	Consult
EQ-3000	3,000 g	0.1 g	0.1 g	0.2 g	N/A	4.8 × 5.6 in (122 × 142 mm)	165341	Consult
EQ-6000	6,000 g	0.2 g	0.2 g	0.4 g	N/A	4.8 × 5.6 in (122 × 142 mm)	165342	Consult

	3/Accessories		
Part#	Description	Price	
41279	Printer cable, DB9M to 25-pin M	Consult	
103142	SP742 dot matrix printer, tear bar	Consult	
19919	AbleCable RS-232/USB cable (requires 130789)	Consult	
130789	Slim line null modem adapter	Consult	
31135	Aluminum case	Consult	
165183	AC adapter, 110-240 VAC, interchangeable plugs	Consult	
	PN 165183 Multi-range AC adapter and multi-plug		equipoise

Standard Features

• Mono-metal tuning fork sensor (MMTF) provides quick response and stability

• 20-step bar graph display

• Semi-automatic calibration, external weight

• Plastic housing on models <1,000 g

• Plastic top and die-cast bottom on models >1,000 g

Specifications

Weighing Units:

Carat, Pennyweight, Troy Ounce, Decimal Ounce, Decimal Pound (See technical manual for complete listing)

Operating Modes:

Weight, Count, Percentage, Limit Function (Checkweighing)

Power:

115 V AC adapter included (230 V AC optional)

Operating Temperature: 41 °F to 95 °F (5 °C to 35 °C)

Calibration Weight:

TC-620: 600 g TC-1200: 1,200 g TC-4200: 4,000 g

TC-6200: 6,200 g

Est. Weight:

TC-620: 2.9 lb (1.3 kg) TC-1200: 2.9 lb (1.3 kg) TC-4200: 5.9 lb (2.7 kg) TC-6200: 5.9 lb (2.7 kg)

Warranty:

Five-year limited

Return Policy:

Rice Lake standard policy

Model	Capacity	Readability	Repeatability	Linearity	Pan Size	Dimensions	Part #	List Price
TC-620	620 g	0.01 g	1 division	1 division	Ø 5.5 in (140 mm)	9.2 × 7.1 × 2.9 in (234 × 180 × 74 mm)	107232	Consult
TC-1200	1,200 g	0.1 g	1 division	1 division	6.7 × 5.6 in (170 × 142 mm)	10.4 × 7.5 × 3.4 in (264 × 191 × 86 mm)	107233	Consult
TC-4200	4,200 g	0.1 g	1 division	1 division	7 × 6.2 in (178 × 158 mm)	10.4 × 7.5 × 3.4 in (264 × 191 × 86 mm)	107234	Consult
TC-6200	6,200 g	0.1 g	1 division	1 division	7 × 6.2 in (178 × 158 mm)	10.4 × 7.5 × 3.4 in (264 × 191 × 86 mm)	107235	Consult

Part#	Description	Price
107236	Rechargeable battery TC-620, TC-1200, 32 hr	Consult
107237	Rechargeable battery TC-4200, TC-6200, 32 hr	Consult
107238	RS-232 option with DIN-5-pin connector (not compatible with battery option) (TC-620, TC-1200)	Consult
107239	RS-232 option with DIN-5-pin connection (not compatible with battery option) (TC-4200,TC-6200)	Consult
107240	In-use dust cover, 620 g to 1,200 g	Consult
107250	In-use dust cover, 4,200 g to 6,200 g	Consult
109236	Underweigh hook TC-620, TC-1200	Consult
109292	Underweigh hook TC-4200, TC-6200	Consult
42566	120 VAC adapter/12 VDC	Consult
42168	230 VAC adapter	Consult
107243	Additional operating manual	Consult
75351	WinWedge® software	Consult
115303	5-pin DIN to DB9F RS-232 cable	Consult
115148	RS-232 manual	Consult





Standard Features

- · Stainless steel, IP65 top housing
- · Large, 18 mm LCD with blacklight
- · Selectable modes
- 13 units of measurement
- Mono-metal tuning fork sensor (MMTS) provides quick response and stability
- · Washdown with IP65 rating
- 115 VAC adapter included (230 VAC optional)
- Semi-automatic calibration, external weight
- RS-232 interface for connecting to printer or PC

Options

- Battery holder
- Underweigh hook
- Waterproof RS-232 cable

Specifications

Weighing Units:

Carat, Pennyweight, Troy Ounce, Decimal Ounce, Decimal Pound (See technical manual for complete listing)

Operating Modes:

Weight, Count, Percentage, Limit Function (Checkweighing)

Power:

120 V AC (adapter included)

Battery Option:

Nickel-cadmium battery, 12-hour run time, 24-hour charge time

RS-232 Baud Rate:

1200/2400/2800/9600;

Data bits - 8, Connector - DIN 5-pin

Calibration Weight:

TP-620: 600 g TP-6200: 6,000 g TP-8200: 8,000 g

Operating Temperature: 41 °F to 95 °F (5 °C to 35 °C)

Est. Weight:

6.2 lb (2.8 kg)

Warranty:

Five-year limited

Return Policy:

Rice Lake standard policy

Model	Capacity	Resolution	Calibration	Part #	List Price
TS-620	620 g	0.01 g	600 g	108156	Consult
TS-6200	6,200 g	0.1 g	6,000 g	108157	Consult
TS-8200	8,200 g	0.1 g	8,000 g	112182	Consult

Part#	Description	Price
108499	AC adapter, multi-range 110:230 VAC, 6 VDC	Consult
72440	9-pin D-sub F-25-Pin D-sub connector	Consult
22436	9-pin D-sub F to blunt end	Consult
66535	Null modem cable	Consult
119064	Slimline adapter, null modem gender changer	Consult
109236	Underweigh hook	Consult
109238	Waterproof RS-232 cable	Consult
109050	Additional operating manual	Consult
112611	Battery operator manual	Consult
112516	Battery holder option, requires four AA batteries (not included)	Consult
119919	AbleCable, requires null modem cable PN 66535	Consult









PN 108499 Multi-range AC adapter and multi-plug



Calibration Weights



Standard Features

- Cast iron
- Grip handle
- ASTM Class 6
- Imperial or metric
- Made in the U.S.A.


Options


- · Certificate of Calibration
- Stamped serial number


Animal health scale calibration requires certified weights that can be traced to the National Institute of Standards and Technology (NIST). This will ensure your scale is calibrated properly and ready for the requirements of weighing in medical settings. Consumer weights such as barbells or similar items may not provide an accurate weight to calibrate your scale. For example, a 5-pound consumer weight, such as a barbell, may actually weigh between 4.75 and 5.25 pounds. Calibration weights with traceability to NIST have a manufactured and adjusted tolerance of +/- 230 milligrams. Using a NIST-traceable calibration weight will ensure your scale is calibrated correctly and presents accurate weighments for proper patient care.

Part Number/Price

Part#	Description	Price					
Imperial Weights							
12870	20 lb ASTM Class 6	Consult					
12833	25 lb ASTM Class 6	Consult					
12839	50 lb ASTM Class 6	Consult					
Metric Weights	Metric Weights						
12767	10 kg ASTM Class 6	Consult					
12771	20 kg ASTM Class 6	Consult					
12775	25 kg ASTM Class 6	Consult					







Rice Lake's Global Family



A tradition of quality and customer service extended around the world

Emergency Contact Information

Call 800-472-6703 and press 1 to reach on-call personnel outside of our normal business hours.

Extended Business Hours

Monday through Friday from 6:30 a.m. to 6:30 p.m. Saturday from 8:00 a.m. to 12:00 p.m. Central Time



CORPORATE OFFICE

230 W. Coleman Street, Rice Lake, WI 54868 USA USA: 800-472-6703 | Direct: 715-234-9171 | Fax: 715-234-6967

Canada and Mexico: +1-800-321-6703 | Europe: +39 0536 843418 China: +86 21 66314055 | International Direct: +1-715-234-9171