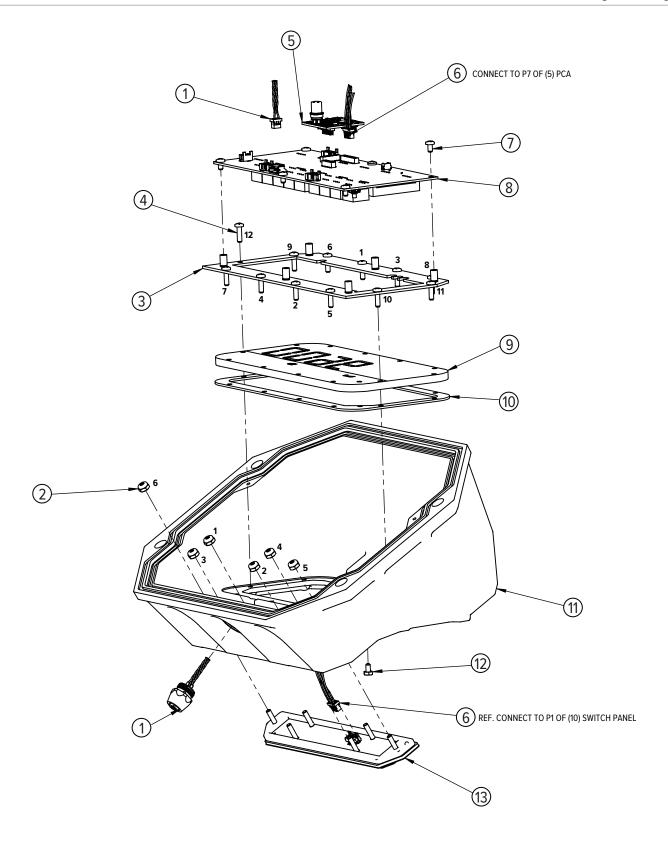
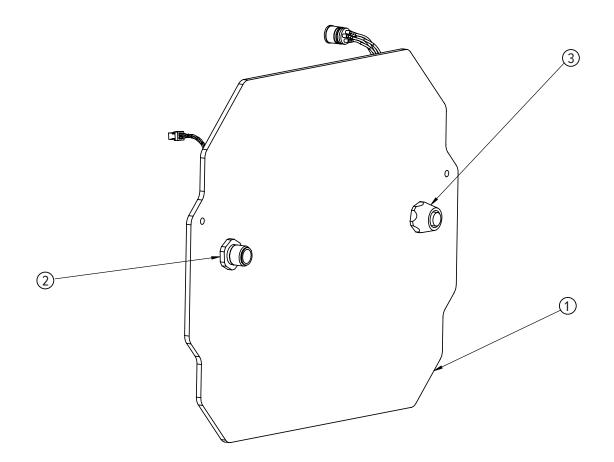


Item #	Part #	Description	Price
1	139449	Cable assembly, communication serial data RS-232	Consult
2	128445	Nut, hex 6-32 nyloc stainless steel	Consult
3	213965	Bracket, display PCA	Consult
4	216445	Screw, pan head 6-32 × 1/2 Phillips head zinc plated torx drive	Consult
5	153429	PCA ScaleCore3 1 channel with turck insert - controlled	Consult
6	214142	Cable assembly switch	Consult
7	144537	Screw, lkg pch pan head 6-32 × 1/4 Phillips stainless steel	Consult
8	212425	PCA LED display	Consult
9	213973	Window, ND gray	Consult
10	214763	Gasket, display window	Consult
11	213628	Casting front machined	Consult
12	142574	Screw hex head stainless steel blk 6-32 1/4	Consult
13	213678	Switch panel assembly	Consult



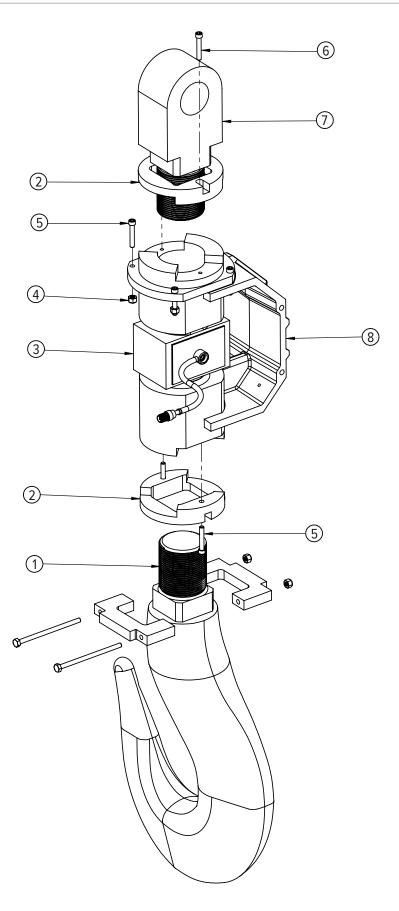


Item #	Part #	Description	Price
1	214089	Bulkhead front casting	Consult
2	139472	Cable assembly, bulkhead power 12.0 in	Consult
3	139471	Cable assemblu, bulkhead load cell 12.0 in	Consult



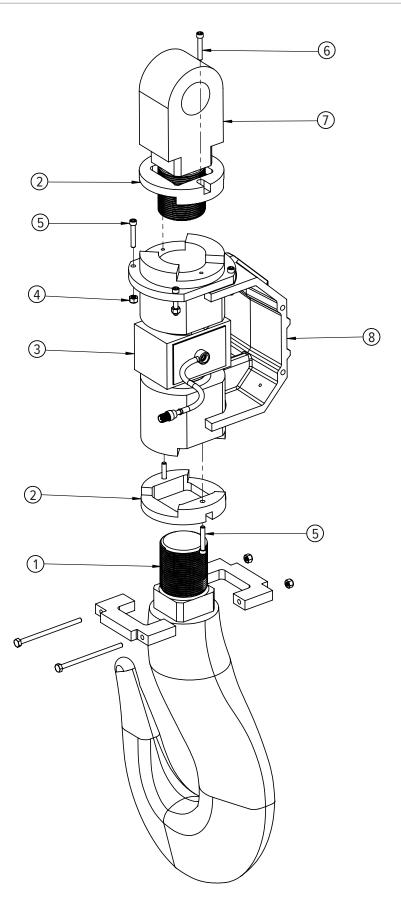


Item #	Part #	Description	Price
1	138220	Hook, machined, torque	Consult
2	148994	Collar, torque resistant	Consult
3	138147	Load cell assembly, torque	Consult
4	109955	Screw, socket head, 1/4-20 × 3/4, stainless steel	Consult
5	148995	Lug, upper, torque	Consult
6	148964	Casting, mid-section, machined	Consult
Not Shown	143233	Latch, safety kit	Consult



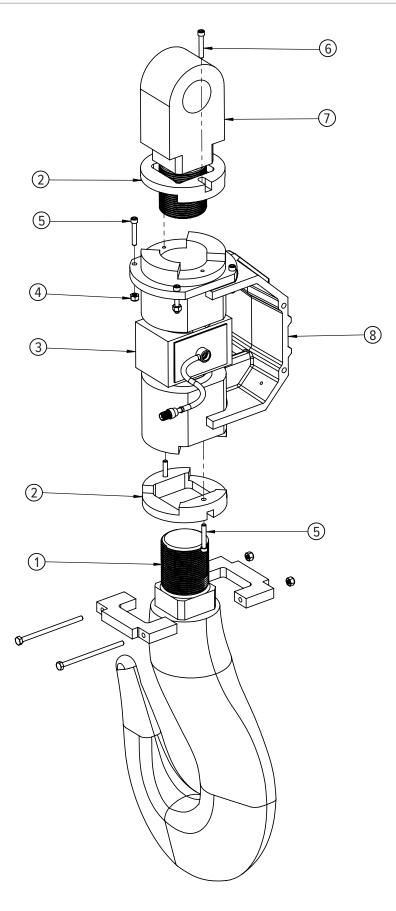


Item #	Part #	Description	Price
1	137813	Hook, machined, torque	Consult
2	148865	Collar, torque resistant	Consult
3	138145	Load cell assembly, torque	Consult
4	109955	Screw, socket head, 1/4-20 × 3/4, stainless steel	Consult
5	149037	Lug, 30K torque resistant	Consult
6	148963	Casting, mid-section, machined	Consult
Not Shown	143235	Latch, safety kit	Consult





Item #	Part #	Description	Price
1	138142	Hook, machined, torque	Contact Factory
2	148960	Collar, torque resistant	Consult
3	138146	Load cell assembly, torque	Consult
4	146631	Nut, hex, 1/4-20 nyloc, stainless steel	Consult
5	117599	Screw, socket head, 1/4-20 × 1-1/2	Consult
6	109955	Screw, socket head, 1/4-20 × 3/4, stainless steel	Consult
7	149018	Lug, 70K torque resistant	Consult
8	138149	Casting, mid-section, machined	Consult
Not Shown	142180	Latch, safety kit	Consult





Item #	Part #	Description	Price
1	193557	Casting, rear cover, 12V, machined	Consult
2	149719	Fastener battery door	Consult
3	149718	Plate aluminum battery	Consult
4	213050	Screw, button head 8-32 × 5/16 stainless steel (T15) torx drive	Consult
5	147825	Plug banana jack	Consult
6	81280	Washer, lock no 6 type A	Consult
7	146603	Screw, pan head 6-32 × 3/8 Phillips stainless steel	Consult
8	146627	Nut, hex 6-32 nyloc stainless steel	Consult
9	214737	Cable assembly power 12 in	Consult
10	204844	Casting rear 12V SLA machined	Consult
11	145934	Latch camloc	Consult
12	149723	O-ring assembly batter well casting	Consult
13	146661	Nut, hex 5/16-18 jam stainless stell	Consult
14	169440	Connector block 12V battery casting intrinsically safe	Consult
15	55124	Washer, flat #6 cres	Consult
16	127036	Screw, 6-32 × 3/4 Phillips pan head 18-8 stainless steel	Consult
17	146640	Pad poron 2.0 × 1.0	Consult

