OMNi-4000 Wrapper Pre-Installation Site Survey


Date:	RLWS/Ishida Representative:
Distributor:	End User Customer:
Address:	Address:
Store Type:	Chain Independent Food Processor Other:
Products Wrapped:	Meat/Poultry Seafood Produce Cheese Other:
Film Type	
Manufacturer:	Pliant Omni AEP/Borden Filmco Anchor* Selectwrap* *NOT RECOMMENDED
Size(s):	□ 14" □ 15" □ 16" □ 17" □ 18" □ 19" □ 20" □ 21" □ 22" □ 23"
	□ 24" □ 350mm □ 400mm □ 500mm □ Other:
Tray Size/% product	$ \begin{array}{ c c c c c c c c c c c c c c c c c c c$
NOTE:	□ 8S% □ 8D/P% □ 9L/H% □ 10S%
Tray percentages are	□ 10K% □ 12S% □ 16S% □ 17S%
used to determine film sizes.	□ 20S% □ 25SH% □ 27% □ 10x14% □ 20K% □ 22K (10 LB)% □ Other:%
51265.	□ Other: % □ Other: %
Communications Type:	Ethernet-Wireless None
Scale Management Sof	
PLU File Supplied:	SCII Text File Hardcopy Both (preferred) None Other:
Minimum Room Temperature: F C	
Minimum Doorway Wid	th: inch cm (Minimum ⁺ : 36", Mid-range ⁺⁺ : 44.5", Standard: 52.5")
Space Available:Long xWide (Minimum: 7.5 ft L x 8.25 ft W)	
Package Return Direction: 90° ("L") Straight out	
Packages per Day:	
Typical Hours of Wrapper Operation: AM PM to AM PM	
Weight Range of Packa	
Maximum Package Hei	
Maximum Package Size	
Options: 5 foot 3 foot Pack Off Table POP Label Dispenser Wash Down Cover 2 foot Transition Roller Rotary Tub Conveyor Overflow Sensor 5 foot 3 foot Gravity Conveyor Other:	
Countertop Scales Use	d: Ishida Hobart Toledo DIGI TEC Berkel Bizerba Other:
Model(s):	
Label Type: Size:	Standard (Stock) Custom Pre-Printed Safe Handling mm Long x mm Wide Comments:
(Specifications: Core I	.D. = 3", Roll O.D. = 9" maximum)
Voltage (3-Phase AC):	□ 200V □ 208V □ 220V □ 240V □ Other:
Circuit: (20A min.)	Dedicated Shared with: Unknown
Equipment Replaced:	□ Hand Wrap Station □ Semi-Automatic Wrapper □ Automatic Wrapper □ New Installation
Make/Model of Replaced Equipment:	
Frequent Shopper	
Miscellaneous Comments:	
1	

⁺ Remove: Infeed conveyor, Exit conveyor, Heater conveyor, Touch Screen console, and E. Stop switch. ⁺⁺ Remove: Infeed conveyor, Heater conveyor front metal cover and plastic cover.

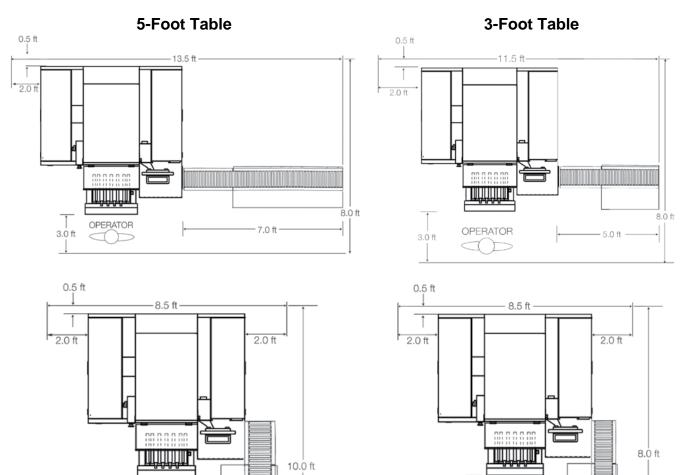
OMNi-4000 Wrapper Pre-Installation Site Survey

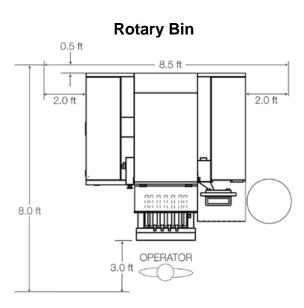
Please sketch the Meat Room Layout. Include OMNi-4000 and all peripheral equipment.

- OMNi-4000: 50" wide x 52" deep [4' 2" x 4' 4"]
- Pack Off Table: 5' x 1.5' or 3' x 1.5'
- Transition Roller: 2' x 1'
- Free standing Gravity Conveyor 5' x 1.5' or 3' x 1.5'
- Rotary Tub: 28" dia. [2' 4"]









OPERATOR

3.0 ft <

3.0 ft OPERATOR