# Hardware and Accessories

#### TABLE OF CONTENTS

Load Cell Mounting Hardware Safety Guidelines
Mounting Assembly Component Identification
Jam Nuts
Eye Nuts
Clevis Mount Assemblies
Coupling Nuts
Load Cell Eye Bolts
Rod End Ball Joints
Connecting Links
Load Cell Isolators
Threaded Adapters
ITCM Hardware Kits
Grounding Strap431
Ball Bearings
Load Receiver Plate
Load Cups
Wire Rope Assemblies
Cardinal® Wire Rope Assemblies
Custom Wire Ropes
Custom Wire Rope Definition Form
Spherical Washer Sets
Load Cell Spacers
Load Button
Weldless End Links
Load Button Insert Kit
Flintec Adjustable Rubber Foot
Bench Scale Feet
Surefoot <sup>®</sup>
Polyurethane Rubber Leveling Feet 436
Captured Ball Floor Scale Leveling Feet 436
Leveling Mount
Leveling Pads
Leveling Pad Stems
RoughDeck® Scale Base

Summit <sup>®</sup> 3000 Scale Base	438
Floor Scale Base	438
Complete Custom Cable Services	439
EL147, 6 Wire Standard Load Cell Cable	440
EL147RP Plus, 6 Wire Rodent Protection Load Cell Cable	440
EL147HE, 6 Wire Hostile Environment Load Cell Cable	441
EL147IS, 6 Wire Hazardous Environment Blue Jacket Load Cell Cable	441
EL146, 4 Wire Standard Load Cell Cable	442
EL146HE, 4 Wire	442
Fiber-Optic Cable	443
EL144 Communications Cable	443
BCD Cable	443
SURVIVOR <sup>®</sup> EL620HE High Temperature Cable	444
EL148HE Mettler Toledo <sup>®</sup> Replacement Power Cell Cable	444
Mettler Toledo <sup>®</sup> Power Cell <sup>®</sup>	444
SURVIVOR® Cable Armor	444
Cord Grip Assemblies	445
EL214 Cable Splicing Kit	445
Load Cell Conduit Adapters	445
EL214T Cable Splicing Kit	446
EL215 Cable Splicing Kit	446
Flintec <sup>®</sup> Load Cell Cable	446
Five-Position Connectors, Shell Plugs, Receptacles	447
Seven-Position Connectors, Shell Plugs, Receptacles	447
Six-Position Connectors, Shell Plugs, Receptacles	447
T-Grip Molding	448
T-Strip Molding	448
Electronic Scale Tickets	449

Mechanical Scale Tickets Create Your Own Custom Ticket	450
Printer Dust Covers	450
Printer Cables	451
Static Brushes	452
Ionizing Strips	452
Desiccants	452
Crimper and Lead Seals	452
Ionizing Strip Accessories	452
Industrial Corrosion Inhibitor	452
Static Control Table Mat	
and Floor Mat	453
Static Control Wrist Strap	453
Static Shielding Bags	453
Static-Safe Service Kit	453
Rice Lake's Scale Technician Kits	454

# HARDWARE AND ACCESSORIES

The following product names, logos, brands and other trademarks featured or referred to within this publication are the property of their respective trademark holders.

# Load Cell Mounting Hardware Safety Guidelines

Install only load cell mounting hardware and assemblies that have been specifically designed for use in tank, hopper or hanging scale applications. Often, the use of an inferior-grade product results in component failure which risks equipment damage and personal injury. These simple suggestions are provided to help minimize your exposure to vessel scale installation hazards.

#### 1. Estimating Gross Load

To select the correct load cell or load cell hardware for a given application, it is necessary to know the total weight on the scale including net weight of product, tare weight of the vessel and weight of the platform, tank or hopper, as appropriate.

#### 2. Safe Load

Do not exceed safe load figures listed in Rice Lake Weighing Systems' catalog for any load cell hardware. Where shock loads are present, it may be necessary to derate these safe load figures depending on severity of the shock load.

#### 3. Load Distribution

In multiple-load-cell applications, weight must be evenly distributed between all cells.

#### 4. Threaded Connections

Check that all threads of a threaded connection are in engagement. For example, an eye bolt screwed into an s-type load cell should protrude slightly on the opposite side.

#### 5. Jam Nuts

All threaded connections must be locked with jam nuts to prevent inadvertent disassembly. If a load is suspended from a single load cell, it is critical that the load cannot rotate as this may loosen the jam nut.

#### 6. Wire Rope Assemblies

With wire rope assemblies, do not twist the rope during assembly or disassembly. For example, do not remove a frozen nut from one end of a rope assembly by holding the opposite end.

#### 7. Attachment Points of a Load Cell Hardware Assembly

The attachment points of a load cell hardware assembly must be aligned properly and the assembly should be essentially vertical.

#### 8. Swaying in a Suspended Vessel Scale

If there is excessive swaying in a suspended vessel scale, apply horizontal checking to reduce amplitude.

#### 9. Safety Backup

If failure of one or more load cell hardware assemblies could cause injury or damage, a safety backup (safety chains, safety rods, etc.) must be used. The assemblies should be inspected routinely for damage, excessive wear or corrosion and replaced if necessary.

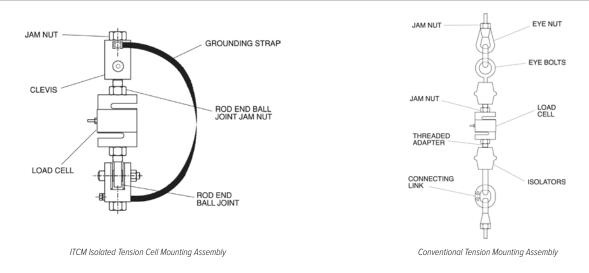
# 10. Hopper Scales: Guarding Against Contamination

With hopper scales, guard against contamination of the product being weighed in case of failure of the load cell or hardware assembly. For example, do not locate a wire rope assembly over a hopper scale where broken strands of wire could fall into the weighing vessel, contaminating the product being weighed.

#### 11. Selecting Steel Rod or Any Other Weight-Bearing Components

Select steel rod or any other weight-bearing components so the minimum tensile strength is at least four times the total weight carried by that component. Note that threaded rod is generally made from a low tensile-strength mild steel which should be checked for tensile strength before use in any suspended vessel scale.

# Mounting Assembly Component Identification



Our popular Isolated Tension Cell Mounting (ITCM) assembly and other conventional suspended weighing system assemblies employ a variety of serviceable hardware components. Rice Lake Weighing Systems offers a comprehensive selection of these items for all of your suspended vessel service needs. These drawings are designed to enable you to quickly identify and differentiate components from both of these common designs. All corresponding replacement hardware is located on the following pages.

# Jam Nuts



#### **Standard Features**

- Mild steel/stainless steel
- Coarse or fine thread
- Zinc-plated mild steel or stainless steel

Thread Size	Part #	Price
Mild Steel, Fine Thread		
1/4-28 UNF	14639	\$1.00
3/8-24 UNF	14651	\$1.00
1/2-20 UNF	14664	\$1.60
3/4-16 UNF	14687	\$1.60
1-12 UNF	14702	\$5.99
1-14 UNF	14703	\$4.90
1 1/4-12 UNF	14708	\$3.60
1 1/2-12 UNF	14711	\$4.90
Mild Steel, Coarse Thread		
1/4-20 UNC	14636	\$1.00
3/8-16 UNC	14649	\$2.25
1/2-13 UNC	14661	\$1.00
5/8-11 UNC	14676	\$2.25
3/4-10 UNC	14686	\$1.06
1-8 UNC	14701	\$1.20
1-1/4-7 UNC	14707	\$3.30

Thread Size	Part#	Price
Stainless Steel, Fine Thread		
1/4-28 UNF	14640	\$1.30
1/2-20 UNF	14665	\$1.80
3/4-16 UNF	14688	\$2.30
Stainless Steel, Coarse Thread		
3/8-16 UNC	14653	\$2.10
1/2-13 UNC	14662	\$1.85
5/8-11 UNC	14680	\$2.10
3/4-10 UNC	14690	\$2.25



# **Eye Nuts**

# **Coupling Nuts**



#### **Standard Features**

• Drop-forged steel, tapped NC right-hand threads

#### **Part Number/Price**

Part #	A	В	с	D	E	Thread Size	Safe Load*	Price
17772	0.50 in	1.06 in	0.75 in	0.25 in	1.68 in	1/4-20 UNC	500 lb	\$48.00
17773	0.75 in	1.18 in	0.87 in	0.31 in	2.25 in	3/8-16 UNC	1,800 lb	\$32.00
17774	1.00 in	1.56 in	1.12 in	0.43 in	3.00 in	1/2-13 UNC	3,600 lb	\$48.00
17775	1.25 in	1.93 in	1.37 in	0.56 in	3.75 in	5/8-11 UNC	5,800 lb	\$53.00

\*Do not exceed the safe load

# **Clevis Mount Assemblies**



#### **Standard Features**

E D

- Mild steel
- · Assembly used in the ITCM
- Adapts rod to rod-end ball joint Provides electrical isolation for
- load cell protection
- Elimination of unwanted side loads .
- Optional stainless steel provides enhanced corrosion resistance



#### **Standard Features**

• Heavy hex

#### Part Number/Price

Part#	Thread Size	Length	Flat	Safe Load*	Price
14638	1/4-20 UNC	1.75 in	0.44 in	500 lb	\$7.50
14650	3/8-16 UNC	1.75 in	0.62 in	1,500 lb	\$7.40
14663	1/2-13 UNC	1.75 in	0.87 in	3,000 lb	\$7.40
14681	5/8-11 UNC	2.12 in	1.06 in	7,500 lb	\$10.50
14691	3/4-10 UNC	2.25 in	1.25 in	10,000 lb	\$11.50

\*Do not exceed the safe load

THREAD SIZE THREAD SIZE в В Clevis Mount with bolt Clevis Mount with pin

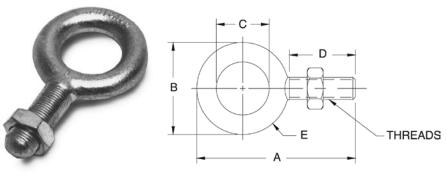
#### Part Number/Price

Part #	Α	В	С	D	Thread Size	Safe Load*	Price
Mild Steel w	rith Bolt						
17792	0.52 in	2.38 in	1.94 in	0.38 in	3/8-16 UNC	300 lb	\$87.00
17793	0.52 in	2.38 in	1.94 in	0.38 in	1/2-13 UNC	300 lb	\$87.00
17783	0.39 in	1.81 in	1.69 in	0.25 in	1/2-13 UNC	500 lb	\$99.00
17784	0.65 in	2.68 in	2.31 in	0.50 in	3/4-10 UNC	4,000 lb	\$99.00
17785	0.78 in	3.37 in	3.00 in	0.62 in	1-8 UNC	10,000 lb	\$99.00
17786	0.39 in	1.81 in	1.69 in	0.25 in	3/8-16 UNC	500 lb	\$94.00
17787	0.65 in	2.68 in	2.31 in	0.50 in	1/2-13 UNC	2,000 lb	\$99.00
17788	0.65 in	2.68 in	2.31 in	0.50 in	5/8-11 UNC	2,500 lb	\$99.00
17789	0.78 in	3.37 in	3.00 in	0.62 in	3/4-10 UNC	5,000 lb	\$99.0
Mild Steel w	ith Pin						
17790	1.39 in	4.12 in	4.50 in	1.00 in	1 1/4-7 UNC	15,000 lb	\$367.0
17791	1.22 in	4.12 in	5.00 in	1.25 in	1 1/2-6 UNC	20,000 lb	\$367.0
Stainless Ste	eel with Pin						
33644	0.52 in	2.38 in	1.94 in	0.38 in	1/2-13 UNC	300 lb	\$192.00
33643	0.39 in	1.81 in	1.69 in	0.25 in	1/2-13 UNC	500 lb	\$192.0
33641	0.39 in	1.81 in	1.69 in	0.25 in	3/8-16 UNC	500 lb	\$192.0
33658	0.52 in	2.38 in	1.94 in	0.38 in	3/8-16 UNC	500 lb	\$192.0
33642	0.65 in	2.68 in	2.31 in	0.50 in	3/4-10 UNC	4,000 lb	\$250.0
33640	0.65 in	2.68 in	2.31 in	0.50 in	1/2-13 UNC	2,000 lb	\$250.0
33639	0.65 in	2.68 in	2.31 in	0.50 in	5/8-11 UNC	2,500 lb	\$250.00
33638	0.78 in	3.37 in	3.00 in	0.62 in	3/4-10 UNC	5,000 lb	\$250.00

HARDWARE AND ACCESSORIES

426

# Load Cell Eye Bolts



#### **Standard Features**

- Mild steel
- One jam nut included with each eye bolt

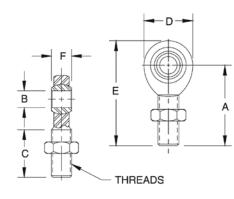
#### Part Number/Price

Part #	Α	В	С	D	E	Thread Size	Safe Load*	Price
Mild Steel								
17705	2.25 in	1.25 in	0.75 in	1.00 in	0.25 in	1/4-28 UNF	500 lb	\$26.50
17707	2.91 in	1.66 in	1.00 in	1.25 in	0.33 in	3/8-24 UNF	1,300 lb	\$26.50
17709	3.56 in	2.06 in	1.19 in	1.50 in	0.44 in	1/2-20 UNF	2,400 lb	\$28.50
17711	4.25 in	2.50 in	1.37 in	1.75 in	0.56 in	5/8-18 UNF	4,000 lb	\$34.00
17713	4.81 in	2.81 in	1.50 in	2.00 in	0.66 in	3/4-16 UNF	5,000 lb	\$74.00
17715	6.06 in	3.56 in	1.81 in	2.50 in	0.87 in	1-12 UNF	9,000 lb	\$117.00
17716	6.06 in	3.56 in	1.81 in	2.50 in	0.87 in	1-14 UNS	9,000 lb	\$117.00
17704	2.25 in	1.25 in	0.75 in	1.00 in	0.25 in	1/4-20 UNC	500 lb	\$23.00
17706	2.91 in	1.66 in	1.00 in	1.25 in	0.33 in	3/8-16 UNC	1,300 lb	\$25.00
17708	3.56 in	2.06 in	1.19 in	1.50 in	0.44 in	1/2-13 UNC	2,400 lb	\$25.00
17710	4.25 in	2.50 in	1.37 in	1.75 in	0.56 in	5/8-11 UNC	4,000 lb	\$38.00
17712	4.81 in	2.81 in	1.50 in	2.00 in	0.66 in	3/4-10 UNC	5,000 lb	\$58.00
17714	6.06 in	3.56 in	1.81 in	2.50 in	0.87 in	1-8 UNC	9,000 lb	\$59.00
17717	7.44 in	4.44 in	2.19 in	3.00 in	1.12 in	1 1/4-7 UNC	15,000 lb	\$169.00

\*Do not exceed the safe load

# **Rod End Ball Joints**





**Dimensions** 

#### **Standard Features**

- Used in the ITCM assembly
- One jam nut included with each rod end ball joint
- Optional stainless steel provides enhanced
- corrosion resistance for hostile environments

#### Part Number/Price

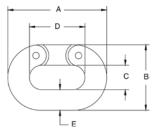
Part #	Safe Load*	Breaking Strength	PTFE Lined	Price			
Mild Stee	el						
17746	975 lb	3,915lb	YES	\$34.00			
17734	1,200 lb	4,916 lb	NO	\$24.00			
17736	4,000 lb	16,238 lb	NO	\$60.00			
17738	7,000 lb	28,081 lb	NO	\$103.00			
17735	2,000 lb	8,075 lb	NO	\$29.00			
17737	3,250 lb	13,831 lb	NO	\$42.00			
17739	500 lb	2,158 lb	YES	\$34.00			
17740	4,000 lb	16,238 lb	YES	\$55.00			
17741	10,000 lb	40,572 lb	YES	\$82.00			
17742	10,500 lb	43,541 lb	NO	\$154.00			
26007	15,000 lb	76,200 lb	YES	\$318.00			
17747	19,000 lb	76,200 lb	YES	\$366.00			
17743	20,000 lb	79,728 lb	NO	\$276.00			
17744	24,000 lb	96,510 lb	NO	\$382.00			
Stainless	Steel						
33505	500 lb	2,158lb	YES	\$148.00			
33506	1,500 lb	7,362 lb	YES	\$148.00			
33507	3,000 lb	16,238 lb	YES	\$159.00			
33508	7,000 lb	40,572 lb	YES	\$366.00			
*Do not exceed the safe load							

Part #	A	В	С	D	E	F	Thread Size
Mild Ste	el						
17746	1.94 in	0.37 in	1.25 in	1.00 in	2.43 in	0.50 in	3/8-24 UNF
17734	1.94 in	0.37 in	1.25 in	1.00 in	2.43 in	0.50 in	3/8-24 UNF
17736	2.44 in	0.50 in	1.50 in	1.31 in	3.09 in	0.62 in	1/2-20 UNF
17738	2.87 in	0.75 in	1.75 in	1.75 in	3.75 in	0.87 in	3/4-16 UNF
17735	2.44 in	0.50 in	1.50 in	1.31 in	3.09 in	0.62 in	1/2-20 UNF
17737	2.87 in	0.75 in	1.75 in	1.75 in	3.75 in	0.87 in	3/4-16 UNF
17739	1.56 in	0.25 in	1.00 in	0.75 in	1.93 in	0.37 in	1/4-28 UNF
17740	2.44 in	0.50 in	1.50 in	1.31 in	3.09 in	0.62 in	1/2-20 UNF
17741	2.87 in	0.62 in	1.75 in	1.75 in	3.75 in	0.75 in	3/4-16 UNF
17742	4.12 in	1.00 in	2.12 in	2.75 in	5.50 in	1.37 in	1-12 UNF
26007	4.12 in	1.00 in	2.12 in	2.75 in	5.50 in	1.37 in	1-14 UNS
17747	4.12 in	1.00 in	2.12 in	2.75 in	5.50 in	1.37 in	1-12 UNF
17743	4.12 in	1.25 in	2.12 in	2.75 in	5.50 in	1.09 in	1 1/4-12 UNF
17744	5.37 in	1.50 in	3.00 in	3.50 in	7.12 in	1.31 in	1 1/2-12 UNF
Stainles	s Steel						
33506	1.94 in	0.37 in	1.25 in	1.00 in	2.43 in	0.50 in	3/8-24 UNF
33505	1.56 in	0.25 in	1.00 in	0.75 in	1.93 in	0.37 in	1/4-28 UNF
33507	2.44 in	0.50 in	1.50 in	1.31 in	3.09 in	0.62 in	1/2-20 UNF
33508	2.87 in	0.62 in	1.75 in	1.75 in	3.75 in	0.75 in	3/4-16 UNF

\*Do not exceed the safe load

# **Connecting Links**





#### **Standard Features**

• Drop-forged carbon steel, heat-treated, hot-dipped galvanized finish

#### **Part Number/Price**

Part #	Α	В	С	D	E	Safe Load*	Price
17794	1.50 in	1.00 in	0.43 in	0.87 in	0.25 in	1,325 lb	\$42.00
17795	2.06 in	1.37 in	0.56 in	1.12 in	0.37 in	2,750lb	\$45.00
17796	2.65 in	1.71 in	0.65 in	1.46 in	0.50 in	4,750lb	\$45.00
17797	3.31 in	2.09 in	0.78 in	1.81 in	0.62 in	7,250 lb	\$55.00
17798	3.87 in	2.50 in	0.93 in	2.12 in	0.75 in	10,250 lb	\$74.00
17799	5.00 in	3.31 in	1.25 in	2.75 in	1.00 in	15,500 lb	\$127.00

\*Do not exceed the safe load





# Load Cell Isolators



Power surges such as those caused by welding or electrical shorts frequently damage load cells and indicators. To prevent such damage, these isolators electrically separate the mechanical assembly from its tension-type load cell.

#### Part Number/Price

Part#	Height Thread Size	Diameter	Safe Load*	Price
17722	3/8-16 UNC	2.50 in	600 lb	\$48.00
17724	1/2-13 UNC	2.50 in	600 lb	\$53.00
17726	1/2-20 UNF	2.50 in	600 lb	\$90.00
17725	1/2-13 UNC	2.00 in	3,000 lb	\$127.00
17723	3/8-24 UNF	2.50 in	600 lb	\$95.00
17728	1/2-13 UNC × 1/2-20 UNF	2.50 in	600 lb	\$69.00
17732	1/4-20 UNC	1.12 in	250 lb	\$53.00

\*Do not exceed the safe load

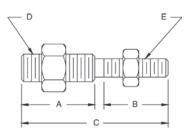
# **Threaded Adapters**

#### **Standard Features**

• For coupling isolators with load cells and steelyard rods

- Supplied with jam nuts
- Now in stronger, more durable stainless steel

-	- Cantana	MINING STATES



#### Part Number/Price

Part #	Α	В	С	D	E	Safe Load*	Price
33561	-	-	2.00 in	1/4-28 UNF	1/4-28 UNF	300 lb	\$29.00
33562	0.94 in	0.94 in	2.00 in	1/4-28 UNF	1/4-20 UNC	300 lb	\$32.00
33563	0.92 in	1.02 in	2.06 in	1/4-28 UNF	3/8-24 UNF	300lb	\$37.00
33564	0.94 in	0.94 in	2.00 in	1/4-28 UNF	3/8-16 UNC	300 lb	\$29.00
33565	1.06 in	1.06 in	2.25 in	1/4-20 UNC	3/8-16 UNC	300 lb	\$32.00
33567	1.06 in	1.06 in	2.25 in	1/4-28 UNF	1/2-13 UNC	300lb	\$32.00
33568	-	-	2.00 in	3/8-24 UNF	3/8-24 UNF	500lb	\$42.00
33569	0.91 in	0.91 in	2.00 in	3/8-16 UNC	3/8-24 UNF	500lb	\$36.00
33570	1.06 in	1.06 in	2.25 in	3/8-24 UNF	1/2-13 UNC	500lb	\$32.00
33571	1.31 in	1.31 in	2.75 in	1/2-13 UNC	5/8-11 UNC	3,000 lb	\$32.00
33572	0.87 in	0.87 in	2.00 in	1/2-13 UNC	1/2-20 UNF	3,000 lb	\$36.00
33573	-	-	2.06 in	1/2-20 UNF	1/2-20 UNF	3,000 lb	\$36.00
33574	1.31 in	1.31 in	2.75 in	1/2-20 UNF	5/8-11 UNC	3,000 lb	\$38.00
33575	1.31 in	1.31 in	3.00 in	3/4-16 UNF	3/4-10 UNC	7,000 lb	\$40.00

\*Do not exceed the safe load

HARDWARE AND ACCESSORIES

# **ITCM Hardware Kits**



The ITCM Isolated Tension Cell Mount is a mounting assemblu designed for tension mounting S-beam load cells in suspended hopper assemblies and mechanical scale conversions. The ITCM incorporates clevis and unique rod end ball joint assemblies, reducing the overall length to less than half of traditional tension cell mounts, while providing correct load alignment. In addition, the load cell is completely electrically isolated from stray currents, a major cause of load cell failure. To complete the design, a grounding strap connects the two clevis assemblies to further ensure load cell safety.

#### Standard Features

- Provides greater safety than traditional/ suspension configurations
- Complete package for ease of installation
- Built-in electrical isolation without having to use isolators (not available on 20,000 lb version)
- Provides correct load cell loading even in difficult installations
- · Dramatically reduces overall length
- Capacities from 300 to 20,000 lb
- Clevis mounts with nylon insulating washers
- PTFE-lined rod end ball joints (not available on 20,000 lb version)
- · Completely isolates load cell from stray currents
- Grounding strap for electrical continuity
- Zinc plated clevis
- Mount only: does not include load cell

#### **Applications**

- Suspended hoppers
- Mechanical scale conversions
- Replaces traditional eye bolt, isolator configurations

Part#	Load Rating	Clevis Thread	Rod End Thread	Safe Load*	Price
Mild Stee	I				
17968	300 lb	3/8-16	3/8-24	300 lb	\$236.00
17969	300 lb	1/2-13	3/8-24	300 lb	\$236.00
17894	500 lb	3/8-16	1/4-28	500 lb	\$236.00
17895	500 lb	1/2-13	1/4-28	500 lb	\$236.00
17896	2,000 lb	1/2-13	1/2-20	2,000 lb	\$285.00
17897	2,500 lb	5/8-11	1/2-20	2,500 lb	\$285.00
17898	4,000 lb	3/4-10	1/2-20	4,000 lb	\$285.00
17899	5,000 lb	3/4-10	3/4-16	5,000 lb	\$325.00
17900	10,000 lb	1-8	3/4-16	10,000 lb	\$325.00
17958	15,000 lb (RL20000I)	1 1/4-7	1-12	15,000 lb	\$1,284.00
63166	15,000 lb (RL20001)	1 1/4-7	1-14	15,000 lb	\$1,229.00
17959	20,000 lb**	1 1/2-6	1 1/4-12	20,000 lb	\$1,134.00
Stainless	Steel				
33630	500 lb	3/8-16	3/8-24	500 lb	\$643.00
33631	300 lb	1/2-13	3/8-24	300 lb	\$643.00
33632	500 lb	3/8-16	1/4-28	500 lb	\$643.00
33633	500 lb	1/2-13	1/4-28	500 lb	\$643.00
33634	2,000 lb	1/2-13	1/2-20	2,000 lb	\$774.00
33635	2,500 lb	5/8-11	1/2-20	2,500 lb	\$774.00
33636	3,000 lb	3/4-10	1/2-20	3,000 lb	\$774.00
33637	5,000 lb	3/4-10	3/4-16	5,000 lb	\$1,124.00

\* Do not exceed the safe load \*\*Not electrically isolated

Note: Replacement parts for mounts can be found in the Replacement Parts Catalog.

Mount only - does not include load cell

#### Part Number/Price

# **Grounding Strap**

# **Ball Bearings**



#### **Standard Features**

- Used in the ITCM assembly
- Tinned copper braid
- Crimped sleeve on ends with 0.25 in hole •
- Available in 12 in, 14 in, 16 in, 24 in or 32 in lengths

#### **Part Number/Price**

Part#	Length	Price
17778	12 in	\$22.00
17779	14 in	\$22.00
17780	16 in	\$22.00
17781	24 in	\$22.00
17782	32 in	\$30.00



#### **Standard Features**

- Use with load cup and load receiver .
- to build a custom scale
- 52100 chrome alloy steel

#### Part Number/Price

Part #	Drawing Dimensions	Price
18815	5/8 in diameter crush strength 32,000 lb	\$16.00
18816	7/8 in diameter crush strength 59,000 lb	\$18.00
65841	1.25 in diameter crush strength 100,000 lb	\$37.00

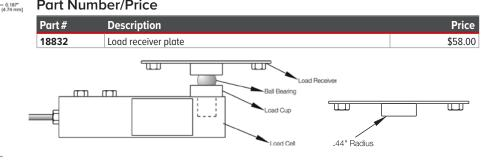
# Load Receiver Plate



#### **Standard Features**

- Design offers accurate point loading
- Self-centering effect built in .
- Use with load cup and ball bearings to build a custom scale
- Ball and cup load introduction provides point loading for maximum accuracy •
- Stainless steel construction •

#### Part Number/Price



# Load Cups



#### **Standard Features**

- Ball and cup load introduction provides point loading for maximum accuracy .
- For use with most popular single-ended beam load cells
- Constructed of 440C

#### Part Number/Price

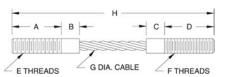
Part#	Α	В	С	D	Price				
31911	1.70 in	0.54 in	1.07 in	1/2-20 UNF	\$58.00				
212364	1.70 in	0.54 in	1.07 in	M8	\$70.00				
33654	1.12 in	0.54 in	0.78 in	1/2-20 UNF	\$47.00				
33653	1.50 in	0.80 in	1.12 in	3/4-16 UNF	\$48.00				
33652	2.00 in	0.85 in	1.75 in	1-12 UNF	\$114.00				
33651	2.85 in	0.85 in	1.75 in	1-12 UNF	\$160.00				
33650	2.85 in	0.85 in	1.75 in	1-14 UNF	\$160.00				
33647	2.75 in	0.50 in	0.75 in	1/2-20 UNF	\$57.00				
72364	1.78 in	0.53 in	0.78 in	1/2-20 UNF	\$69.00				
69431	Replacement	Replacement cup for Cardinal® SCA-50,000 load cell							

HARDWARE AND ACCESSORIES

# Wire Rope Assemblies

Note: Wire ropes should not be exposed to shock loads, chemicals or twisting. Chains or rods should be used as a safety backup in case of catastrophic failure.





#### Wire Rope Assemblies

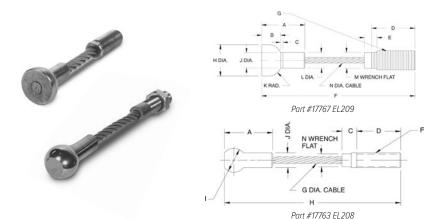
Wire rope assemblies provide better alignment and greatly increase load cell repeatability. In addition, they act as natural vibration dampeners.

#### Part Number/Price

Part #	A	B & C	D	E	F	G	н	Safe Load*	Price
17760	0.87 in	0.50 in	0.87 in	1/4-20 UNC-2A	1/4-28 UNF-2A	0.12 in	4.00 in	400 lb	\$58.00
17762	1.25 in	0.50 in	1.25 in	3/8-16 UNC-2A	3/8-24 UNF-2A	0.18 in	5.00 in	850 lb	\$64.00
17766	1.62 in	0.50 in	1.62 in	1/2-13 UNC-2A	1/2-20 UNF-2A	0.25 in	6.50 in	1,400 lb	\$66.00
17765	1.62 in	0.50 in	1.62 in	1/2-13 UNC-2A	1/2-20 UNF-2A	0.25 in	5.50 in	1,400 lb	\$79.00
17764	1.00 in	-	1.37 in	1/2-20 UNF-2A	1/2-20 UNF-2A	0.25 in	4.00 in	1,400 lb	\$95.00
17768	2.00 in	-	2.50 in	3/8-24 UNF-2A	3/8-24 UNF-2A	0.12 in	5.50 in	400 lb	\$143.00
17769**	1.25 in	-	0.75 in	1/4-28 UNF-2A	1/4-28 UNF-2A	0.12 in	3.00 in	400 lb	\$159.00
17771**	1.25 in	-	0.75 in	1/2-20 UNF-2A	1/2-20 UNF-2A	0.25 in	3.00 in	1,400 lb	\$69.00
115292***	1.25 in	-	0.75 in	1/4-28 UNF-2A	1/4-28 UNF-2A	0.12 in	3.00 in	300 lb	\$111.00
33084****	1.31 in	-	1.00 in	1/2-20 UNF	1/2-20 UNF	0.125 in	3.62 in	850lb	\$87.00

\*Do not exceed the safe load \*\*Used with Rice Lake Weighing Systems flexure bases \*\*\*Stainless steel \*\*\*\*Used with Rice Lake Weighing Systems FXB flexure bases

# Cardinal<sup>®</sup> Wire Rope Assemblies



#### Cardinal Wire Rope Assemblies

- EL208 Cardinal wire rope assembly: Used on 7,500 lb capacity FH model and 8,000 lb capacity EP model
- EL209 Cardinal wire rope assembly: Used on 20,000 lb capacity FH and EP models. May also be used on 15,000 lb capacity FH and EP models

#### Part Number/Price

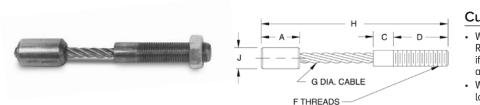
Part#	A	В	С	D	E	F	G	н	I	J	К	L & M	N	Safe Load*	Price
17763	1.50 in	-	0.50 in	1.50 in	-	1/2- 13 UNC	0.25 in	6.00 in	0.81 in	0.43 in	-	-	0.43 in	1,400 lb	\$126.50
17767	1.71 in	0.75 in	0.09 in	2.00 in	0.43 in	6.31 in	3/4-10 UNC-2A	1.25 in	-	0.60 in	0.50 in	0.625 in	0.375 in	2,880 lb	\$247.50

\*Do not exceed the safe load

# **Custom Wire Ropes**



432



#### Custom Wire Ropes

- When ordering, please complete Custom Wire Rope Definition form and provide a sample if possible, and specify the required tension rating and total capacity
- Wire ropes should not be exposed to shock loads, chemicals or twisting. Chains or rods should be used as safety backup in case of catastrophic failure.

RICE LAKE AN I Phone: 800-472-6703 An ISO 9001:2015 Accredited Company © 2024 Rice Lake Weighing Systems 1/24 Prices and specifications subject to change without notice. Visit ricelake.com for current prices

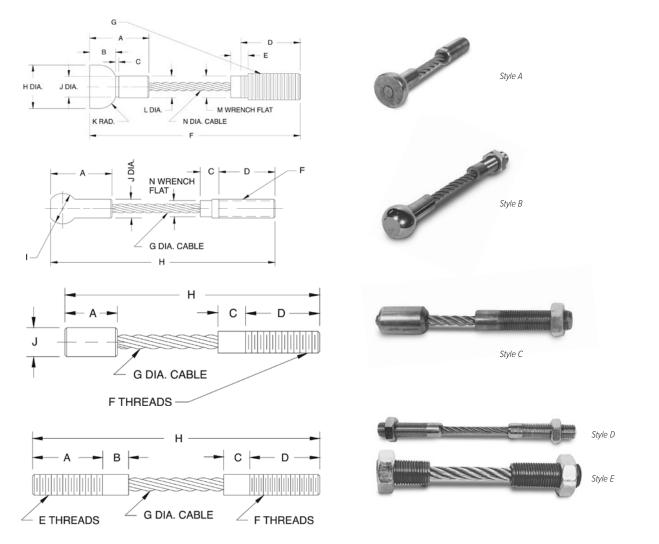
# **Custom Wire Rope Definition Form**

Customer's Name:	
Contact Person:	
Date:	
Application:	

#### Wire Rope\* (Enter Dimensions)

A Thread length	F Threads	K Safe load	
B Shank length	G Rope diameter	L Environment	
C Shank length	H Overall length	M Application	
D Thread length	I Ball diameter	N Style	
E Threads	J Shank diameter	O Desired Material	

\*Use drawings below for reference

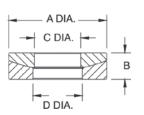


**RICE LAKE** | 433

# **Spherical Washer Sets**

# Weldless End Links

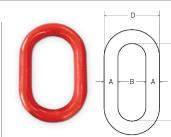




#### Part Number/Price

Part#	Bolt Size	A	В	C	D	Price				
Mild Steel										
15196	0.25 in	0.62 in	0.20 in	0.28 in	0.31 in	\$16.00				
15197	0.38 in	0.88 in	0.25 in	0.41 in	0.44 in	\$19.00				
15198	0.50 in	1.12 in	0.31 in	0.53 in	0.56 in	\$8.50				
15199	0.62 in	1.38 in	0.31 in	0.66 in	0.69 in	\$20.00				
15200	0.75 in	1.62 in	0.38 in	0.78 in	0.81 in	\$25.00				
15201	1.00 in	2.00 in	0.50 in	1.06 in	1.12 in	\$39.00				
15202	1.25 in	2.62 in	0.50 in	1.31 in	1.38 in	\$72.00				
15203	1.50 in	2.88 in	0.53 in	1.56 in	1.62 in	\$79.00				
15205	2.00 in	3.88 in	0.81 in	2.06 in	2.12 in	\$127.00				
Stainless	Stainless Steel									
33218	0.50 in	1.12 in	0.31 in	0.53 in	0.56 in	\$27.00				
33220	0.75 in	1.62 in	0.38 in	0.78 in	0.81 in	\$38.00				

# Load Cell Spacers



#### **Standard Features**

- Self-colored or hot-dip galvanized
- Forged carbon steel quenched and tempered

#### **Part Number/Price**

Part #	A	В	С	D	Safe Load*	Price		
F312L	0.625 in	1.00 in	3.25 in	2.32 in	9,300 lb	\$58.00		
17810	0.875 in	2.00 in	5.13 in	3.75 in	12,000 lb	\$175.00		
21911	1.00 in	2.25 in	5.75 in	4.25 in	15,200 lb	\$344.00		
65430	1.25 in	2.50 in	7.00 in	5.00 in	26,400 lb	\$159.00		
21912	1.375 in	2.75 in	7.75 in	5.50 in	30,000 lb	\$488.00		
*Do not ex	*Do not exceed the safe load							

# Load Button

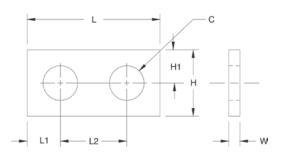


#### **Standard Features**

- Use with most popular .
  - single-ended beams
- Provides flat mounting surface required for optimal load cell performance
- Zinc-plated mild steel or stainless steel •

#### **Part Number/Price**

С	H	H1	L	L1	L2	W	Price		
Mild Steel									
0.53 in	1.25 in	0.62 in	2.25 in	0.62 in	1.00 in	0.25 in	\$29.00		
0.78 in	1.50 in	0.75 in	3.00 in	0.75 in	1.50 in	0.25 in	\$29.00		
1.03 in	2.00 in	1.00 in	4.00 in	1.00 in	2.00 in	0.25 in	\$30.00		
0.53 in	1.25 in	0.62 in	2.25 in	0.62 in	1.00 in	0.37 in	\$31.00		
s Steel									
0.78 in	1.50 in	0.75 in	3.00 in	0.75 in	1.50 in	0.25 in	\$37.00		
0.53 in	1.25 in	0.62 in	2.25 in	0.62 in	1.00 in	0.37 in	\$32.00		
0.53 in	1.25 in	0.62 in	2.25 in	0.62 in	1.00 in	0.25 in	\$33.00		
	el 0.53 in 0.78 in 1.03 in 0.53 in s Steel 0.78 in 0.53 in	el 0.53 in 1.25 in 0.78 in 1.50 in 1.03 in 2.00 in 0.53 in 1.25 in s Steel 0.78 in 1.50 in 0.53 in 1.25 in	el 0.53 in 1.25 in 0.62 in 0.78 in 1.50 in 0.75 in 1.03 in 2.00 in 1.00 in 0.53 in 1.25 in 0.62 in s Steel 0.78 in 1.50 in 0.75 in 0.53 in 1.25 in 0.62 in	el 0.53 in 1.25 in 0.62 in 2.25 in 0.78 in 1.50 in 0.75 in 3.00 in 1.03 in 2.00 in 1.00 in 4.00 in 0.53 in 1.25 in 0.62 in 2.25 in s Steel 0.78 in 1.50 in 0.75 in 3.00 in 0.53 in 1.25 in 0.62 in 2.25 in	el 0.53 in 1.25 in 0.62 in 2.25 in 0.62 in 0.78 in 1.50 in 0.75 in 3.00 in 0.75 in 1.03 in 2.00 in 1.00 in 4.00 in 1.00 in 0.53 in 1.25 in 0.62 in 2.25 in 0.62 in s Steel 0.78 in 1.50 in 0.75 in 3.00 in 0.75 in 0.53 in 1.25 in 0.62 in 2.25 in 0.62 in	el 0.53 in 1.25 in 0.62 in 2.25 in 0.62 in 1.00 in 0.78 in 1.50 in 0.75 in 3.00 in 0.75 in 1.50 in 1.03 in 2.00 in 1.00 in 4.00 in 1.00 in 2.00 in 0.53 in 1.25 in 0.62 in 2.25 in 0.62 in 1.00 in s Steel 0.78 in 1.50 in 0.75 in 3.00 in 0.75 in 1.50 in 0.53 in 1.25 in 0.62 in 2.25 in 0.62 in 1.00 in	el 0.53 in 1.25 in 0.62 in 2.25 in 0.62 in 1.00 in 0.25 in 0.78 in 1.50 in 0.75 in 3.00 in 0.75 in 1.50 in 0.25 in 1.03 in 2.00 in 1.00 in 4.00 in 1.00 in 2.00 in 0.25 in 0.53 in 1.25 in 0.62 in 2.25 in 0.62 in 1.00 in 0.37 in s Steel 0.78 in 1.50 in 0.75 in 3.00 in 0.75 in 1.50 in 0.25 in 0.53 in 1.25 in 0.62 in 2.25 in 0.62 in 1.00 in 0.37 in 0.53 in 1.25 in 0.62 in 2.25 in 0.62 in 1.00 in 0.37 in		



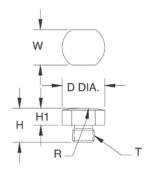
.

#### **Standard Features**

- Suitable for use with compression mounting assemblies, canisters, s-beams and single-ended beams
- · Hardened alloy steel

#### Part Number/Price

Part #	т	D	Н	H1	R	W	Price
17750	3/8-24 UNF	0.75 in	0.60 in	0.30 in	2.00 in	0.63 in	\$37.00
17751	1/2-20 UNF	0.75 in	0.70 in	0.30 in	4.00 in	0.63 in	\$32.00
17752	3/4-16 UNF	1.50 in	0.90 in	0.30 in	6.00 in	1.25 in	\$50.00



434

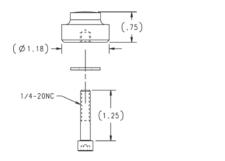


#### **Standard Features**

- To be used with RLSSB and VPG Revere SSB load cells (1,000 to 5,000 lb)
  Hardened alloy steel

#### Part Number/Price

Part#	Description	Price
26112	Load button insert kit	\$37.00





#### **Standard Features**

- Replacement foot, adapts to most floor scalesUse with single-ended beams to provide large,
- flat, adjustable introduction surfaceSpecial neoprene rubber sandwich base gives
- high accuracy, linearity and repeatability

#### Part Number/Price

Part #	Material	Thread Size	Base Ht.	Total Ht.	Diameter	Price
18756	Stainless steel	1/2-20 UNF	0.75 in	2.62 in	3.47 in	\$50.00
39021	Mild steel	3/4-16 UNF-2B	0.875 in	3.25 in	4.40 in	\$93.00
39022	Mild steel	3/4-16 UNF-2B	0.875 in	4.06 in	5.40 in	\$135.00
110930	Mild steel	1-14 UNF	1.00 in	4.06 in	5.40 in	\$235.00
42130	Stainless steel	M12	-	2.62 in	3.47 in	\$103.00

# Flintec<sup>®</sup> Adjustable Rubber Foot



SLB, SB4, SB5, SB14 and SB6



BK2

#### Standard Features

- Blind hole introduction
- Low profile
- Height adjustable by rotation
- Includes spacer
- Stainless steel

#### Part Number/Price

Foot Diameter	Load Cell Capacity	Price
SB4, SB5, SB14 and SB6		
2.36 in	200 to 500 lb	\$65.00
3.14 in	1,000 to 5,000 lb	\$65.00
3.140 in	200 to 2,000 kg	\$65.00
	SB4, SB5, SB14 and SB6 2.36 in 3.14 in	SB4, SB5, SB14 and SB6           2.36 in         200 to 500 lb           3.14 in         1,000 to 5,000 lb

# **Bench Scale Feet**

# 107476 19141 35128

#### Part Number/Price

Part#	Description	Price					
Rubber Pad							
35128	Bench scale feet	\$14.00					
107476	CW 90/CW 90X feet	\$21.00					
Stainless Ste	Stainless Steel						
19141	Bench scale feet	\$8.00					

#### **Standard Features**

- Rubber pad, 1/4-20 UNC threads
- Stainless steel, 3/8-16 UNC thread

RICE LAKE<sup>®</sup> 435

# **Polyurethane Rubber Leveling Feet**



#### **Standard Features**

- 3 in overall height, all diameters
- Stainless steel stem for corrosion resistance
- · Heavy-duty construction, low-cost replacement feet
- · Four standard diameters all with 1/2-20 UNF stainless steel stud, slotted for top-access applications
- · Stainless steel jam nut provided
- Top of stud is machined undersize 10% for easy alignment into load cell

#### Part Number/Price

Part #	Foot Diameter	Height	Price
74585	1.87 in	3.00 in	\$32.00
74586	2.00 in	3.00 in	\$32.00
74587	2.50 in	3.00 in	\$32.00
73801	3.00 in	3.00 in	\$32.00

# **Captured Ball Floor Scale Leveling Feet**





#### Part Number/Price

Part#	Foot Diameter	Thread Size Inches	Height	Price
Carbon St	teel			
74578	1.87 in	1/2-20 UNF	3.5 in	\$45.00
74579	2.00 in	1/2-20 UNF	3.5 in	\$45.00
74580	2.50 in	1/2-20 UNF	3.5 in	\$45.00
74581	3.00 in	1/2-20 UNF	3.5 in	\$45.00
74582	3.00 in	3/4-16 UNF	4.5 in	\$56.00
74583	3.00 in	1-12 UNF	4.5 in	\$67.00
74584	3.00 in	1-14 UNF	4.5 in	\$67.00
171449	3.00 in	1-14 UNF	5.0 in	\$83.00
173018	4.40 in	3/4-16 UNF	3.13 in	\$96.00
174937	5.40 in	3/4-16 UNF	4.13 in	\$139.00
Stainless	Steel			
74572	1.87 in	1/2-20 UNF	3.5 in	\$80.00
74573	2.00 in	1/2-20 UNF	3.5 in	\$80.00
73800	2.50 in	1/2-20 UNF	3.5 in	\$80.00
74574	3.00 in	1/2-20 UNF	3.5 in	\$80.00
74575	3.00 in	3/4-16 UNF	4.5 in	\$113.00
74576	3.00 in	1-12 UNF	4.5 in	\$136.00
74577	3.00 in	1-14 UNF	4.5 in	\$136.00
92380*	2.50 in	1/2-20 UNF	3.5 in	\$80.00
175615	3.47 in	1/2-20NF	2.62 in	\$108.00
*Stem is ful	ly threaded			

#### **Standard Features**

#### Carbon steel

- · Bright zinc and clear chromate plating for corrosion resistance
- Active ball suspension provides ideal load cell loading with maximum side load protection
- Hardened alloy steel with plated finish
- Includes two jam nuts, one for wrench access
- Top of stud is machined undersized 10% for easy alignment into load cell plus slotted for top-access applications

#### Stainless steel

- · Provides outstanding accuracy, repeatability and performance
- Active ball suspension provides optimal load cell performance
- Hardened stainless steel material, welded with polished finish
- · Includes two stainless steel jam nuts, one for wrench access
- Top of stud is machined undersized 10% for easy alignment into load cell plus slotted for top-access applications

HARDWARE AND ACCESSORIES





#### Part Number/Price

Part#	Thread Size	Height	Diameter	Price	
Mild Steel					
18817	1/2-13 NC	1.12 in	1.87 in	\$27.00	
18820	3/4-10 NC	1.50 in	3.00 in	\$47.00	
Stainless S	teel				
18818	1/2-13 NC	1.12 in	1.87 in	\$63.00	
18833	3/4-10 NC	1.50 in	3.00 in	\$109.00	

Used in conjunction with leveling pad stems

#### **Standard Features**

- Replacement feet adapt to most floor scales
- Available in mild steel or stainless steel
- Simple swivel design
- Use with single-ended shear beams or bending beams to provide a large, flat load introduction surface

# Leveling Mount

# -

#### Part Number/Price

Part#	Thread Size	Height	Diameter	Price
18819	1/2-13 NC	1.81 in	5.00 in	\$106.00

#### Standard Features

- Designed for use with some floor scales or machinery platforms
- Can limit vibrations transmitted to the scale through the floor
- Provides vibration isolation on most portable platforms

# Leveling Pad Stems

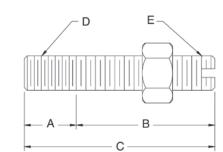


- For use with leveling pads
- One jam nut included

#### Part Number/Price


Part#	Α	В	С	D	E	Slot	Material	Price
Mild Steel								
17693	0.75 in	2.00 in	2.75 in	3/4-10 UNC	3/4-16 UNF	No	1045	\$17.00
Stainless Steel								
17689	0.50 in	1.50 in	2.00 in	1/2-13 UNC	1/2-20 UNF	Yes	Stainless steel	\$25.00
17695	0.75 in	2.00 in	2.75 in	3/4-10 UNC	3/4-16 UNF	No	Stainless steel	\$40.00

Warning: Do not use to suspend a load



www.ricelake.com | Phone: 800-472-6703 An ISO 9001-2015 Accredited Company ©2024 Rice Lake Weighing Systems 1/24 Prices and specifications subject to change without notice. Visit ricelake.com for current prices.

# RoughDeck® Scale Base



#### Part Number/Price

Part#	Description	Price
19075	Mild steel, 1,000 to 10,000 lb	\$19.00
19076	Stainless steel, 1,000 to 10,000 lb	\$24.00

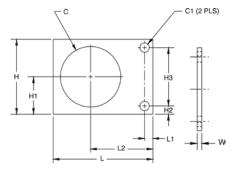
#### Dimensions

Part #	С	C1	H	H1	H2	H3	L	L1	L2	W
19075	3.62 in	0.56 in	4.50 in	2.25 in	0.50 in	3.50 in	6.00 in	0.50 in	3.75 in	0.25 in
19076	3.62 in	0.56 in	4.50 in	2.25 in	0.50 in	3.50 in	6.00 in	0.50 in	3.75 in	0.25 in

# Summit<sup>®</sup> 3000 Scale Base

#### **Standard Features**

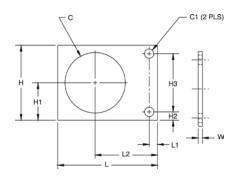
- Secures RoughDeck and other popular floor scales
- Prevents movement in horizontal plane
- Useful with SureFoot<sup>™</sup> and other load cell foot assemblies
- Available in stainless steel and mild steel





#### **Standard Features**

• Mounting plate for Summit<sup>®</sup> 3000 floor scales



#### Part Number/Price

Part#	Part # Description									Price
76149	76149 Mild steel, 2,000 to 10,000 lb									\$19.00
Dimen	isions									
Part #	С	C1	н	H1	H2	H3	L	L1	L2	W
76149	3.19 in	0.56 in	4.50 in	2.25 in	0.50 in	3.50 in	6.00 in	0.50 in	3.75 in	0.25 in

# Floor Scale Base



#### Part Number/Price

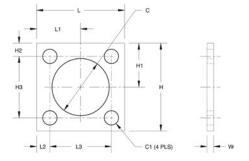
Part#	Description	Price
18737	Mild steel, 1,000 to 10,000 lb	\$9.00
18738	Mild steel 10,000 to 20,000 lb	\$10.00
18751	Stainless steel 1,000 to 10,000 lb	\$34.00

#### **Dimensions**

Part#	С	C1	Н	H1	H2	H3	L	L1	L2	L3
18737	2.00 in	0.53 in	4.00 in	2.00 in	0.50 in	3.00 in	4.00 in	2.00 in	0.50 in	3.00 in
18738	3.25 in	0.81 in	5.00 in	2.50 in	0.75 in	3.50 in	5.00 in	2.50 in	0.75 in	3.50 in
18751	2.00 in	0.53 in	4.00 in	2.00 in	0.50 in	3.00 in	4.00 in	2.00 in	0.50 in	3.00 in

#### **Standard Features**

- Suitable for use with leveling pads
- Generic mounting plate for popular floor scales
- Fits most floor scale foot assemblies
- Available in stainless steel and mild steel (mild steel parts are zinc plated/painted)



438

# **Complete Custom Cable Services**





#### **Standard Features**

- Special cable requirements
- Custom-built cable designed specifically for your application
- Choose from design elements and Rice Lake Weighing Systems will build a cable to your specifications
- Quick turnaround
- · Competitively priced
- 5,000 ft minimum purchase

#### **Specifications**

Jacket Material: PVC Polyurethane Double-jacketed

Conductors:

Unlimited number Twisted pairs Color code

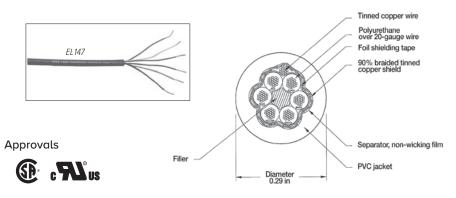
#### Gauge

Shielding: Braided Foil

Jacket Colors: Black, brown, green, orange, red, blue, yellow, gray, natural Ink Colors:

Black, white, silver, orange Custom logos

EL147, 6 Wire Standard Load Cell Cable



#### **Standard Features**

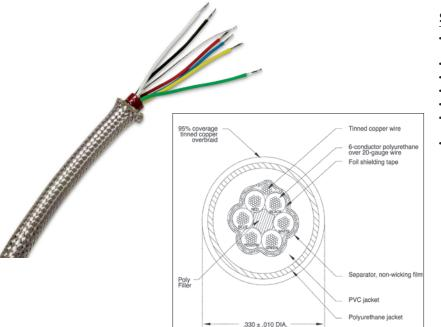
- 20 AWG tinned copper wire stranded for flexibility
- Braided shielding is encased in red PVC
- All conductors are industry-standard color coded
- Diameter: 0.29 in
- The six-wire cable is best suited for longer runs where remote sense lines can be used
- Temperature rating: -22 °F to 126 °F (-30 °C to 80 °C)

#### **Part Number/Price**

Part#	Continuous Roll	Description	Price
15515	100 ft	Six-conductor cable	\$228.00
15516	250 ft	Six-conductor cable	\$503.00
15517	500 ft	Six-conductor cable	\$938.00
15518	1,000 ft	Six-conductor cable	\$1,828.00
15495	Custom length	Six-conductor cable	\$2.28/ft

## EL147RP Plus, 6 Wire

Rodent Protection Load Cell Cable



#### **Standard Features**

- Tinned copper overbraid provides superior rodent and abrasion deterrent
- Enhanced EMI/RFI protection •
- · Six-conductor industry-standard color code
- Ideal for truck and railroad-track scales
- Diameter: 0.33 in
- Temperature rating
- -22 °F to 176 °F (-30 °C to 80 °C) •
- Jacket coating enhanced with a chemical coating "NAW" that is distasteful to rodents

# HARDWARE AND ACCESSORIES

#### Part Number/Price

Part#	Continuous Roll	Description	Price
31475	Custom length	Six-conductor rodent protection cable	\$4.00/ft
131964	100 ft	Six-conductor rodent protection cable	\$397.00
131965	250 ft	Six-conductor rodent protection cable	\$917.00
131966	500 ft	Six-conductor rodent protection cable	\$1,818.00
131967	1,000 ft	Six-conductor rodent protection cable	\$3,524.00

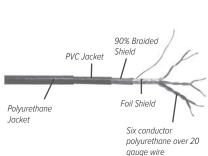


RICE LAKE<sup>6</sup> An ISO 9001:2015 Accredited Company © 2024 Rice Lake Weighing Systems 1/24 Prices and specifications subject to change without notice. Visit ricelake.com for current prices.

Tinned copper wire **Standard Features** Polyurethane over 20-gauge wire • Designed for use in hostile environments Foil shielding tape Polyurethane jacketing provides superior . 90% braided tinned copper shield chemical and abrasion resistance No TANTANTI RFI and EMI protected with foil overbraid shield • Unmatched durability, yet extremely flexible • All conductors are industry-standard color coded • Diameter: 0.32 in Temperature rating: -22 °F to 176 °F (-30 °C to 80 °C) 500 V rating Separator, non-wicking film Filler PVC jacket Red Polyurethane jacket Diamete 0.32 in


#### Part Number/Price

Part#	Continuous Roll	Description	Price
15520	100 ft	Six-conductor hostile environment cable	\$265.00
15521	250 ft	Six-conductor hostile environment cable	\$636.00
15522	500 ft	Six-conductor hostile environment cable	\$1,182.00
15523	1,000 ft	Six-conductor hostile environment cable	\$2,050.00
15496	Custom length	Six-conductor hostile environment cable	\$2.80/ft



# EL147IS, 6 Wire

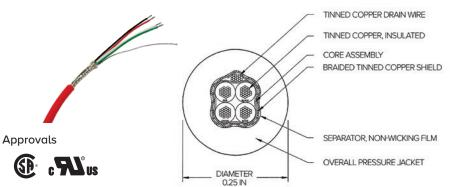
Hazardous Environment Blue Jacket Load Cell Cable



www.ricelake.com | Phone: 800-472-6703 An ISO 9001:2015 Accredited Company ©2024 Rice Lake Weighing Systems 1/24 Prices and specifications subject to change without notice. Visit ricelake.com for current prices.



RICE LAKE



#### **Standard Features**


- Four-wire load cell cable
- · 20 AWG tinned copper wire stranded for flexibility
- Braided shielding is encased in red PVC
- · All conductors are industry-standard color coded
- Diameter: 0.25 in
- · Use the four-wire cable for repairing or extending existing cable
- Temperature rating: -22 °F to 126 °F (-30 °C to 80 °C)

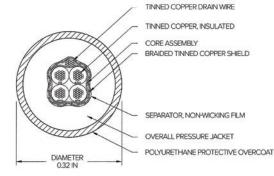
#### **Part Number/Price**

Part#	Continuous Roll	Description	Price
15505	100 ft	Four-conductor cable	\$143.00
15506	250 ft	Four-conductor cable	\$334.00
15507	500 ft	Four-conductor cable	\$652.00
15508	1,000 ft	Four-conductor cable	\$1,075.00
15493	Custom length	Four-conductor cable	\$1.55/ft

# EL146HE, 4 Wire

Hostile Environment Load Cell Cable





#### **Standard Features**


- · Designed for use in hostile environments
- Polyurethane jacketing provides superior chemical and abrasion resistance
- RFI and EMI protected with foil overbraid shield
- · Unmatched durability, yet extremely flexible
- · All conductors are industry-standard color coded
- Diameter: 0.32 in
- Temperature rating: -22 °F to 176 °F (-30 °C to 80 °C)
- 500 V rating

#### Part Number/Price

Part#	Continuous Roll	Description	Price
15510	100 ft	Four-conductor hostile environment cable	\$175.00
15511	250 ft	Four-conductor hostile environment cable	\$424.00
15512	500 ft	Four-conductor hostile environment cable	\$805.00
15513	1,000 ft	Four-conductor hostile environment cable	\$1,606.00
15494	Custom Length	Four-conductor hostile environment cable	\$1.96/ft

HARDWARE AND ACCESSORIES

# **EL144 Communications Cable**




#### **Standard Features**

- Two-conductor with bare ground
- RFI/EMI protected with foil shield
- 20 gauge conductors
- Perfect for RS-232, two-wire RS-485 and 20 mA current loop communications
- Diameter: 0.19 in
- Conductor colors are black and white

#### Part Number/Price

Part #	Description	Price
32803	EL144	\$1.22/ft
72691	EL144, 100 ft	\$90.00
72072	EL144, 500 ft	\$477.00
72693	EL144, 1,000 ft	\$865.00

# **BCD** Cable




#### **Standard Features**

- Sheathed in gray PVC
- Mylar aluminum foil shield with stranded tinned copper drain wire
- Diameter: 0.375 in

#### **Part Number/Price**

Part#	Description	Price
15497	BCD, 24 AWG, 30-conductor	\$29.00/ft



#### Part Number/Price

Part#	Description	Price
78910	Custom length	\$1.75/ft
78026	100 ft cable	\$175.00
78027	200 ft cable	\$328.00
78028	300 ft cable	\$425.00
83052*	Flber-optic connector	\$48.00
80892	Fiber-optic cable cutter	\$12.00
85548	Fiber-optic hot knife	\$55.00

\*Duplex fiber cable requires two connectors

# Fiber-Optic Cable

#### **Standard Features**

- Duplex cable polyethylene black jacket material
- 4.4 + 0.10 mm outer diameter of duplex cable
- 2.2 + 0.007 mm single cable outer diameter
- Operating temperature: 32 °F to 158 °F (0 °C to 70 °C)

## SURVIVOR® EL620HE

High Temperature Cable

# SURVIVOR<sup>®</sup> Cable Armor



#### **Standard Features**


- Multi-conductor overall foil and braid shield
- Suitable for temperatures from -40 °C (-40 °F) to 200 °C (392 °F)
- Insulation thickness: 0.010 in
- Jacket thickness: 0.017 in
- 18 gauge, tinned copper conductors
- Six-conductor
- FEP jacket, resistant to chemical corrosion and high temperature
- · Aluminum-polyester shield with 85% tinned copper braid shield
- 150 V NEC 725 Class 2 classified for use in an air plenum non-conduit
- 0.24 in diameter cable

#### Part Number/Price

Part #	Description	Price
15605	EL620HE	\$13.00/ft

# EL148HE Mettler Toledo<sup>®</sup>

**Replacement Power Cell Cable** 



#### **Standard Features**

- Flexible all-metal protective armor
- · Ideal for protecting load cell cable from mechanical abrasion or rodents
- · Available in stainless steel and galvanized steel
- 0.5 in internal diameter, 2.0 in minimum bend radius
- Optional end fitting with 1/2 in male pipe thread

#### Part Number/Price

Part#	Description	Price
17808	Galvanized steel	\$4.50/ft
17806	Stainless steel	\$5.50/ft
17807	Optional end fitting	\$2.65 each

# Mettler Toledo<sup>®</sup> Power Cell<sup>®</sup>

Homerun Cable

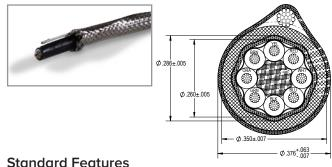


#### **Standard Features**

- 100% stainless steel military connector-electro deposited nickel plating with stainless banding and epoxy heat-shrink strain relief
- · Stainless steel arctic ring precision cut for improved connection
- Textured rubber boot for additional grip
- Standard Mettler Toledo color code .
- Compatible with Mettler Toledo Powercell CMOS/NMOS and MTX load cells. NOT compatible with Mettler Toledo PDX load cells.
- Custom lengths available

#### Part Number/Price

Part#	Cable Length Each	Price
100268	8 ft	\$387.00
101102	12ft	\$397.00
104164	15 ft	\$380.00
100269	26 ft	\$419.00
100270	35 ft	\$440.00



#### **Standard Features**

- · Galvanized steel drain wire
- 20 gauge 8 conductors
- · Stainless steel braid shield

#### Part Number/Price

Part#	Description	Price
194837	Galvanized steel	\$8.50/ft

HARDWARE AND ACCESSORIES

# Load Cell Conduit Adapters







#### **Standard Features**

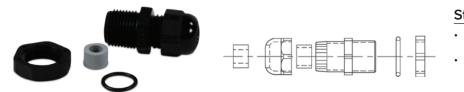
- Used to adapt conduit to load cells
- 303 stainless steel

#### Part Number/Price

Part#	Α	В	Price
Thread-On			
31533	3/8-24 UNF	_	\$37.00
31534	_	1/4-18 NPT	\$37.00
31535	5/8-18 UNF	1/2-14 NPT	\$37.00
Noto: 21E22 and	d 21E24 are used together to form me	ilo to malo adaptor	

Note: 31533 and 31534 are used together to form male-to-male adapter

# **Cord Grip Assemblies**



#### **Standard Features**

- Assemblies include cord grip, locknut, O-ring seal, gray and black reducer glands
- · Fittings are made of weather- and corrosionresistant nylon

#### Part Number/Price

Gland Ca	Gland Cable Ranges					
Part #	Thread	Panel Hole Diameter	Regular (Black)	Reducer (Gray)	Price	
15669	PCN9	0.625 in	0.157 to 0.314 in	0.118 to 0.236 in	\$5.25	
15670	3/8 NPT	0.687 in	0.157 to 0.314 in	0.118 to 0.236 in	\$4.75	
15671	1/2 NPT	0.844 in	0.236 to 0.472 in	0.200 to 0.354 in	\$5.50	

# **EL214** Cable Splicing Kit



#### **Standard Features**

- · Designed for a complete, professional transducer cable splice
- Prevents moisture from entering the load cell through the cable connector
- Each kit contains a high-impact plastic splicing box, liquid-tight cable fittings, circuit card, PTFE sleeving, pre-measured potting compound and complete instructions
- · Solder terminals

#### **Specifications**

#### **Dimensions:**

 $\begin{array}{l} (L \times W \times H) \\ 3.00 \times 1.00 \times 1.50 \text{ in} \end{array}$ 

#### **Mounting Centers:** 2.50 in

Number of Connections: 7

#### **Cable Diameter:**

0.187 to 0.312 in **Cure Time For Potting:** Epoxy-Polyamide resin cures in 2 hours at 73 °F (23 °C)

#### Part Number/Price

Part #	Description	Price
15485	EL214	\$143.00

www.ricelake.com | Phone: 800-472-6703 RICE LAKE An ISO 9001:2015 Accredited Company © 2024 Rice Lake Weighing Systems 1/24 Prices and specifications subject to change without notice. Visit ricelake.com for current prices



# **EL214T** Cable Splicing Kit



#### Part Number/Price

Standard	Features

- · Designed to accommodate cables larger than the EL214; all other dimensions and performance features are the same
- Solder terminals

#### **Specifications**

#### **Dimensions:** $(L \times W \times H)$

3.00 × 1.00 × 1.50 in **Mounting Centers:** 

2.50 in

Number of Connections:

**Cable Diameter:** 0.187 to 0.312 in

**Cure Time For Potting:** Epoxy-Polyamide resin cures in 2 hours at 73 °F (23 °C)

Part#	Description	Price
15486	EL214T	\$154.00

# **EL215** Cable Splicing Kit



#### **Standard Features**

- Designed for use in weather-exposed or . direct-burial locations
- Each kit contains plastic splicing tube, circuit board, insulating resin and instructions
- Solder terminals

#### **Specifications**

**Dimensions:**  $(L \times W)$ 

6.00 × 1.38 in Number of Connections:

Cable Diameter:

Up to 0.75 in **Cure Time For Potting:** 2 hours at 70 °F (21 °C)

#### Part Number/Price

Part#	Description	Price
15612	EL215	\$116.00

# Flintec<sup>™</sup> Load Cell Cable

**Replacement Kits** 



#### Part Number/Price


Part#	Description	Cable Length Ea. Feet	Price
18412	For SB4, 225 to 5,200 lb	10 ft	\$370.00
18413	For SB4, 11,250 to 22,500 lb	15 ft	\$397.00

#### **Standard Features**

• Each kit includes cable for four Flintec SB4 load cells as listed


#### Five-Position Connectors, Shell Plugs, Receptacles

#### Six-Position Connectors, Shell Plugs, Receptacles






#### Seven-Position Connectors, Shell Plugs, Receptacles



Part Number/Price
-------------------

Part#	Description	Price
15753	Five-pin, external thread	\$32.00
15722	Five-socket, internal thread	\$33.00
15723	Five-pin, internal thread	\$32.00
15757	Five-socket, external thread	\$37.00
15754	Five-pin chassis mount, external thread	\$37.00
15758	Five-socket chassis mount, external thread	\$23.00
15730	Dust cap for ext. thread five-position connector	\$14.00
15731	Dust cap for int. thread five-position connector	\$19.00
15759	Six-pin, external thread, male	\$32.00
60124	Six-socket, internal thread connector, female fits Toledo load cells, Condec indicators	\$27.00
15727	Six-pin, internal thread, male	\$31.00
15724	Six-socket, external thread	\$35.00
15726	Six-pin chassis mount, external thread	\$24.00
15760	Six-socket chassis mount, external thread	\$23.00
15730	Dust cap for ext. thread six-position connector	\$14.00
15731	Dust cap for int. thread six-position connector	\$19.00
15761	Seven-pin, external thread	\$33.00
15756	Seven-socket, internal thread	\$35.00
15729	Seven-pin, internal thread	\$35.00
15728	Seven-socket, external thread	\$35.00
15755	Seven-pin chassis mount, external thread	\$24.00
15762	Seven-socket chassis mount, external thread	\$27.00
15732	Dust cap for ext. thread seven-position connector	\$20.00
15733	Dust cap for int. thread seven-position connector	\$31.00

# **T-Grip Molding**



#### **Standard Features**

- Impact, tear and weather-resistant EPDM rubber
- Barbed web to hold molding in place
- Web thickness 0.22 in
- Available by the foot: 10 ft, 11 ft, 70 ft, 80 ft and 100 ft lengths
- Maximum continuous length is 450 ft

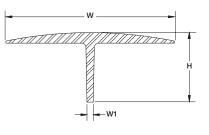
#### Part Number/Price

Part#	н	W	W1	Length	Price
18799	2.56 in	5.75 in	0.22 in	Sold by the foot	\$13.00/ft
18800	2.56 in	5.75 in	0.22 in	10 ft	\$100.00
18801	2.56 in	5.75 in	0.22 in	11 ft	\$110.00
18802	2.56 in	5.75 in	0.22 in	70 ft	\$795.00
33219	2.56 in	5.75 in	0.22 in	80 ft	\$895.00
33222	2.56 in	5.75 in	0.22 in	100 ft	\$1,125.00

Note: Maximum continuous length is 450 ft. Call for price and availability.

# **T-Strip Molding**





#### **Standard Features**

- Designed for use in truck scale applications to prevent spillover into the pit
- Impact, tear and weather-resistant SBR rubber
- Web thickness 0.25 in
- Available by the foot: 10 ft, 11 ft, 70 ft, 80 ft and 100 ft lengths
- Maximum continuous length is 450 ft
- Designed for use in truck scale applications to prevent spillover into the pit

#### Part Number/Price

Part#	н	W	W1	Length	Price
18736	2.00 in	4.50 in	0.25 in	Sold by the foot	\$12.00/ft
18776	2.00 in	4.50 in	0.25 in	10 ft	\$95.00
18797	2.00 in	4.50 in	0.25 in	11 ft	\$105.00
18798	2.00 in	4.50 in	0.25 in	70 ft	\$695.00
33223	2.00 in	4.50 in	0.25 in	80 ft	\$825.00
33224	2.00 in	4.50 in	0.25 in	100 ft	\$1,025.00

Note: Maximum continuous length is 450 ft. Call for price and availability.

#### **Standard Features**

#### Hecon® Printers, EL522 & EL516 - 20266

- Triplicate interleaved
- Size (L × W): 7.875 × 4.25 in (200 × 127 mm)
- Order quantity: 500 per package

#### 20266

DATE		-	STATE	No
				GROSS TARE NET
DRIVER ON	OFF	WEIGHED BY		FORM 510

#### Standard Features

#### SP2200, SP2000 - 20265

**Standard Features** 

Blank Scale Ticket - 22263

• White, canary yellow and pink

• Attached at 4.25 edge

• Size (L × W): 5.50 × 4.25 in (140 × 108 mm)

Custom: Add company name (min. order of 1,000)

• Triplicate

- Triplicate interleaved, perforated and glued on one end
- Size (W × L): 5.5 × 9 in (139.7 × 228.6 mm)
- Order quantity: 500 per package

20265				Limit of Carbon Coverage
	ELECTRON	NIC SCALE TICKET	No	
DATE	_		140.	
SELLER BUYER				
ADDRESS				
стту	STATE Z	IP		
COMMODITY				
PRICE				
REMARKS				
WEIGHER				
Form ES-4				

#### **Standard Features**

#### Rice Lake Scales - 71630 or 105182

- Duplicate or triplicate
- Size (W × L): 4.25 × 7 in (107 × 177.8 mm)
- Attached at 4.25 side
- Order quantity: 500 per package

Custom (duplicate): Add company name (min. order two packs) Custom (triplicate): Add company name (min. order two packs)



#### Part Number/Price

Part N	Part Number/Price			
Part #	Description	Price		
20266	Hecon printers, EL522 & EL516, 500/pack	\$110.40		
20265	SP2200, SP2000, EL250 & EL500, 500/pack	\$114.00		
71630	Rice Lake ticket, two part, 500/pack	\$60.00		
105182	Rice Lake ticket, three part, 500/pack white, canary yellow, pink	\$86.50		
22263	Blank scale ticket, each	\$25.00 each		

#### **Standard Features**

#### Fairbanks<sup>™</sup> Scales - 20260

- · Carbonless triplicate with 2 in (50.8 mm) tear-off flap
- Size (W × L): 4.75 × 1.875 in (120.7 × 47.6 mm)
- Order quantity: 500 per package


#### WEIGHED ON A FAIRBANKS SCALE No Load Date From Gross lbs. To -Tare lbs. Address Net lbs Price Off On Weigher Form 333A Printed in U.S.A.

#### Part Number/Price

#### **Standard Features**

#### Howe<sup>™</sup> Scales - 20261

- Carbon triplicate with 2 in (50.8 mm) tear-off flap
- Size (W × L): 5.5 × 1.75 in (139.7 × 44.5 mm)
- Order quantity: 500 per package



Part #	Description	Price
20260	Fairbanks scales, 500/pack	\$78.00
20261	Howe scales, 500/pack	\$78.00

#### Create Your Own Custom Ticket



Send us a copy of the existing custom format or drawing of a completely new one. Please specify number of carbon copies, dimensions, colors and text. Minimum order quantity may apply.

# **Printer Dust Covers**



Protect your electronic scales, weight indicators and printers with a scale veil or printer dust cover. Reduce costly repairs and downtime due to moisture penetrating through instrument enclosures during cleanup or operation.

#### **Standard Features**

- Tough, flexible transparent vinyl, constructed with heavy-duty stitching
- · Loose fit allows for operation of switches or controls through the dust cover
- Available for most types of scale equipment

Part Number/Price

Part #	Model	Price
EPSON®		
29582	TM290/295	\$58.00
35666	TM-U200 TM-U220	\$63.00
111840	TM-U590	\$69.00
Oki-Data°		
21208	Oki-Data 184 Turbo Printer	\$69.00
21226	Oki-Data 320/390	\$69.00

Custom covers and specials available; consult factory.



RICE LAKE<sup>4</sup> An ISO 9001:2015 Accredited Company © 2024 Rice Lake Weighing Systems 1/24 Prices and specifications subject to change without notice. Visit ricelake.com for current prices

HARDWARE AND ACCESSORIES

# **Printer Cables**





156809 (1m) 156811 (3m) 156815 (5m)

#### Part Number/Price

	Imper/Price	
Part #	Description	Price
Interface C	ables for TicketPress, SP-2200, TM-U295, TM-U590 and Star® Printers	
15547	Blunt end, 25-pin D-sub male RS-232 serial interface cable	\$70.00
15548	25-pin D-sub male to 25-pin D-sub male 20 mA serial interface cable (SP2200 only)	\$70.00
15568	25-pin D-sub male to 25-pin D-sub male RS-232 serial interface cable	\$70.00
Consult	Custom 20 mA/RS-232 serial interface cable	\$95.00
Interface C	ables for I-Class	
15547	Blunt end, 25-pin D-sub male RS-232 serial interface cable	\$70.00
Consult	Custom RS-232 interface cable	\$95.00
Interface C	ables for Desktops, GoDEX Models, Zebra, E-4203 and M-4206	
41276	DB9 male RS-232 cable to blunt end	\$77.00
Straight Ca	ble	
70056	DB9 male to DB9 female	\$40.00
50749	DB9 female to DB9 female	\$60.00
41279	DB25 male to DB9 male	\$70.00
72440	DB25 male to DB9 female	\$67.00
Null Mode	n Cable	
66535	DB9F to DB9 female, Null modem	\$46.00
64794	DB9 male to DB9 female	\$69.00
USB Cable		
79074	USB-A (male) to USB-B (male) cable, 6 ft	\$35.00
153603	USB to nine-pin male RS-232 adapter	\$105.00
156806	USB-A (male) to USB-A (male) cable, 1 m	\$35.00
156807	USB-A (male) to USB-A (male) cable, 3 m	\$50.00
156808	USB-A (male) to USB-A (male) cable, 5 m	\$60.00
156809	USB-A (male) to USB-B (male) cable, 1 m	\$55.00
156815	USB-A (male) to USB-B (male) cable, 3 m	\$55.00
156811	USB-A (male) to USB-B (male) cable, 5 m	\$70.00
Ethernet C	able/RJ45	
72697	RJ45 to RJ45, 7 ft	\$40.00
78860	RJ45 to RJ45, cross over 7 ft	\$40.00
75594	RJ45 to nine-pin female	\$70.00
156817	RJ45, 1 m	\$35.00
156818	RJ45, 3 m	\$42.00
156821	RJ45, 5 m	\$50.00
Misc. Cabl	es and Adapters	
22436	Blunt end, nine-pin D-sub female	\$70.00
130213	Blunt end DB25 male	\$58.00
165698	Female to male gender changer	\$11.25
119064	Slimline, Null modem gender changer, DB9 female/female	\$12.50
130789	Null modem DB9 M/F	\$14.50

156817 (1m) 156818 (3m) 156821 (5m)

 119064
 Slimline, Null modem gender changer, DB9 female/female
 \$12.50

 130789
 Null modem DB9 M/F
 \$14.50

 Blunt-end cables interface to: UMC444, UMC555, UMC600, IQ700, IQ plus® 310A, IQ plus® 355, IQ plus® 390-DC, IQ plus® 510, IQ plus® 550, IQ plus® 570, IQ plus® 570, IQ plus® 710, IQ plus® 800, and IQ plus® 810, 520 and 920i®

Custom cables are designed to interface with your specific equipment. Please specify equipment model number and connector type. Standard cable length is 5 ft.

# **Static Brushes**



Part #	Staticmaster Part #	Description	Price
76669	1C200	Static brush 1 in	\$140.00
76670	1C200R	Replacement cartridge	\$90.00

# **Ionizing Strips**



Part #	Staticmaster Part #	Description	Price
76671	3C500	Static brush 3 in	\$210.00
76672	3C500R	Replacement cartridge	\$145.00

# **Ionizing Strip Accessories**



Part #	Staticmaster Part #	Description	Price
76677	1U400	lonizing unit 1 × 1 in	\$250.00
76678	1U200	lonizing unit 1 × 1 in	\$150.00
76676	2U500	Ionizing unit 1 × 3 in	\$250.00



Part #	Staticmaster Part #	Description	Price
76679	BF1	Ionizer positioner	\$73.00
76680	BF2	Ionizer positioner only - C bracket	\$105.00

# **Desiccants**



Packets

- Bagged desiccants to protect your enclosed electronic components from moisture and humidity
- Useful in junction boxes, indicators and all scale electronics

#### Part Number/Price

Part #	Description	Price
16038	Mini Pax <sup>®</sup> 7 g	\$1.22
16039	NatraSorb <sup>®</sup> 20 g	\$2.23
92240	Silica get 1 unit pkg 3 g	\$1.17

# **Crimper and Lead Seals**



#### Part Number/Price

Part #	Description	Price
21111	Crimper and two die blanks	\$148.00
15318	Crimper die blank (replacements)	\$64.00
15317	100 seals/pkg	\$53.00

# Industrial Corrosion Inhibitor



• Dimensions: (W × H) 2.5 × 1.5 in (64 × 38 mm)

#### Part Number/Price

Part#	Description	Price
16037	Corrosion inhibitor	\$42.00

#### **Standard Features**

#### Crimper

- 5.0 in (127 mm) seal press with two 0.5 in (13 mm) engraving dies
- · Chrome finish
- Maximum number of characters that can be engraved on die is 9
- · Compound leverage
- Quick delivery on custom dies
- Lead Seals
- Heavy-duty seal with galvanized steel wire
- Length 16.0 in (406 mm)

# Static Control Table Mat and Floor Mat



An absolute must for every workbench, this kit includes a 3-layer  $2 \times 4$  ft table mat,  $4 \times 6$  ft floor mat, ground cord and adjustable wrist strap. Designed specifically for energized circuit work, the static control table and floor mat provide superior protection against ESD.

#### Part Number/Price

Part #	Description	Price
34265	Static control table mat and floor mat	\$900.00

# Static Control Wrist Strap



The single most important personal accessory for protecting ESD sensitive components and circuits, this wrist strap protects against charges from the body. The wrist strap consists of a comfortable elastic cuff or band and a detachable conductive cord for grounding the wrist band.

#### **Part Number/Price**

Part#	Description	Price
34263	Static control wrist strap	\$58.00

# **Static Shielding Bags**



This static shield bag offers total ESD protection, whether you're transporting ESD-susceptible products across the room or across the country. The outer layer of the bag consists of an abrasion-resistant polyester, while the antistatic polyethylene inner layer retards triboelectric static charging from inside the bag.

#### Part Number/Price

Part #	Description	Price
16150	Static shielding bags, 8 ×10 in	\$1.17 each
16151	Static shielding bags, 12 × 18 in	\$3.45 each

# Static-Safe Service Kit



#### **Standard Features**

- Eliminates static for safe board replacement
- Connects a field service technician and the static-safe work surface to the same ground point
- · Harmlessly drains static charges from the body and from any conductive objects placed on the mat
- · Folds into a compact unit for transport and storage

#### **Part Number/Price**

Part #	Description	Price
32818	Static-safe service kit	\$206.00

www.ricelake.com | Phone: 800-472-6703 An ISO 9001:2015 Accredited Company ©2024 Rice Lake Weighing Systems 1/24 Prices and specifications subject to change without notice. Visit ricelake.com for current prices.

453

# Rice Lake's Scale Technician Kits

Take Rice Lake's commitment to customer service into the field. Rice Lake's Scale Technician Kit has everything you need in one convenient backpack to troubleshoot and repair wherever you are.

#### PN 166205

#### Technician Tool Kit

- Rice Lake backpack
- · Simulator with vernier
- Digital volt meter
- · Communication Kit



### PN 166204 **Communication Kit**

\$135.00

\$1,050.00

- · Cinch sack
- Document Kit
- Six-in-one screwdriver
- Small RLWS screwdriver
- Test LEDs
- USB to serial converter
- DB9M to DB9F straight cable
- DB9F to blunt end cable
- DB25M to blunt end cable
- · Female to female DB9 null modem adapter
- Female to male DB9 gender changers
- Null modem adapter
- TCP/IP patch cable
- TCP/IP crossover cable



#### PN 166203 **Document Kit**

### \$10.50

- · Pinouts for a DB9 and DB25 cable shows both male and female connectors
- · Pinouts and color codes for a patch and crossover Ethernet cable
- Recommended maximum cabling distances of RS-232, 20mA, 485 and Ethernet TCP/IP
- Standard ASCII chart in both decimal and hexadecimal
- Links to website to download latest version of Revolution® and iRev® (on CD)
- Link to freeware terminal program download (PUTTY, Hercules, RealTerm, etc.)
- Load cell color wire chart
- Weigh Modules and Vessel Weighing Handbook PN 43918
- Load Cell and Weigh Module Handbook PN 22054

#### PN 118432

#### **Small Screwdriver**

\$3.00





RICELAK

HARDWARE AND

ACCESSORIES